

# Generalized Dynamical Mean-Field Theory for Bose-Fermi Mixtures in Optical Lattices

I. Titvinidze, M. Snoek, and W. Hofstetter

*Institut für Theoretische Physik, Johann Wolfgang Goethe-Universität, 60438 Frankfurt am Main, Germany*

We give a detailed discussion of the recently developed Generalized Dynamical Mean-Field Theory (GDMFT) for a mixture of bosonic and fermionic particles. We show that this method is non-perturbative and exact in infinite dimensions and reliably describes the full range from weak to strong coupling. Like in conventional Dynamical Mean-Field Theory, the small parameter is  $1/z$ , where  $z$  is the lattice coordination number. We apply the GDMFT scheme to a mixture of spinless fermions and bosons in an optical lattice. We investigate the possibility of a supersolid phase, focussing on the case of  $1/2$  filling for the fermions and  $3/2$  filling for the bosons.

PACS numbers: 03.75.Lm, 32.80.Pj, 67.40.-w, 67.40.Vs

## I. INTRODUCTION

The impressive experimental progress in the field of ultracold atoms in the last decade has brought it to the forefront of research on strongly correlated quantum many-body systems. The possibility to confine and manipulate atoms in optical lattices created by standing waves of laserlight gives the opportunity to realize some of the model Hamiltonians of condensed matter physics, and in this way shed light on notoriously difficult problems<sup>1,2,3</sup>. Going beyond that, also systems without clear analogue in condensed matter systems can be realized.

A prime example of this is the possibility to study bosonic atoms in an optical lattice<sup>1,2,4,5,6,7,8</sup>. These systems allow for the experimental check of theoretical predictions on the Bose-Hubbard model, introduced by Fisher<sup>9</sup> in the late eighties. Recent experiments with high accuracy verified the superfluid-Mott insulator phase transition<sup>2,5</sup>. These experimental results are in good agreement with theoretical predictions for the Bose-Hubbard model<sup>9,10,11</sup>.

Cold atomic gases also offer the possibility to realize mixtures of fermions and bosons<sup>12,13,14,15,16,17,18,19,20,21,22,23,24,25,26,27</sup>. This yields a very rich system, which at this moment is far from fully explored. One promising route that is currently experimentally investigated is to make heteronuclear molecules consisting of a boson and a fermion, with a permanent electrical dipole moment and hence a long range interaction<sup>22</sup>. In this paper we will, however, concentrate on the many-body behavior of an interacting cloud of spinless fermions and bosons.

This system bears some analogy with the well-known two-component Fermi-Fermi mixture, but is in fact much richer. By replacing one of the fermionic components by bosons, one keeps the instability of half-filled fermions towards charge-density wave (CDW) ordering. For historical reasons we keep this terminology throughout this paper, although the fermionic atoms under consideration do not carry a charge. At the same time the bosonic species can be superfluid,

allowing for supersolid behavior, where diagonal CDW order coexists with off-diagonal superfluid long-range order. Several previous theoretical works have studied mixtures of fermions and bosons in an optical lattice<sup>28,29,30,31,32,33,34,35,36,37,38,39,40,41,42,43,44,45,46,47</sup>. In some of these<sup>34,35,36,37,38</sup> supersolid phases were predicted.

Investigating a strongly correlated Bose-Fermi mixture in an optical lattice is a difficult problem, to which powerful numerical and analytical techniques have been applied. In one dimension this involved bosonization<sup>36</sup>, Density Matrix Renormalization Group<sup>30,33</sup>, and Quantum Monte Carlo<sup>38,39,40,41,42,43</sup>. In higher dimensions, however, non-perturbative calculations are sparse. In two dimensions Renormalization Group studies<sup>46,47</sup> have been carried out. Although able to describe non-perturbative effects, this technique is limited to weak couplings. Another powerful technique that has been applied in two<sup>37</sup>, and recently also three dimensions<sup>31,32</sup> is to integrate out the fermions. In this way one generates a long-ranged, retarded interaction between the bosons, which means that the resulting bosonic problem is still hard to solve. Important progress has recently been made in mapping out the Mott-insulating lobes. A composite fermion approach<sup>45</sup> was used to qualitatively describe possible quantum phases of the Bose-Fermi mixture.

In this paper we describe the recently introduced Generalized Dynamical Mean-Field Theory (GDMFT)<sup>34</sup> to study this system. This is a non-perturbative method which becomes exact in infinite dimensions and is a good approximation for three spatial dimensions. The only small parameter is  $1/z$ , where  $z$  is the coordination number. For this reason, the method reliably describes the full range from weak to strong coupling. To solve the effective self-consistent quantum impurity problem arising within GDMFT, we use the Numerical Renormalization Group (NRG)<sup>48</sup>. NRG resolves the low-frequency information very well, which enables us to reliably capture the supersolid phase, which in general has a small gap.

The paper is organized as follows: in the next section we will shortly describe the Hamiltonian of the system and afterwards in section III we consider GDMFT in de-

tail. In section IV, we apply the GDMFT to a mixture of spinless fermions and bosons at commensurate filling, in particular for the case when the fermions are half-filled, while the filling of the bosons is  $3/2$ . In section V we present concluding remarks. In Appendix A we derive the effective action, while in Appendix B and Appendix C we derive the expression for the kinetic energy and self-energy, respectively.

## II. MICROSCOPIC MODEL

The standing waves of an optical lattice produce a potential  $V^{b(f)}(\mathbf{r}) = V_0^{b(f)}(\sin^2(kx) + \sin^2(ky) + \sin^2(kz))$ , with  $k = 2\pi/\lambda$  where  $\lambda$  is the wavelength of the laser. Throughout this paper we assume the optical lattice to be strong enough that we can restrict ourselves to the lowest band. This means that we require  $V_0^{b(f)}/E_R^{b(f)} \gtrsim 2$ , where  $E_R^{b(f)} = \hbar^2 k^2 / 2m_{b(f)}$  is the recoil energy for bosons (fermions). In order for the single band approximation to hold, all the other energy scales and temperatures should be smaller than the band gap. Since the Wannier functions for the fermions and the bosons are well localized, it is a good approximation to consider only local interactions between particles and next-neighbor hopping, i.e., to consider the system in a tight-binding approximation. Under these approximations a mixture of fermions and bosons in an optical lattice can be well described by the single-band Fermi-Bose Hubbard model

$$\hat{\mathcal{H}} = - \sum_{\langle i,j \rangle \sigma} \left\{ t_f \hat{c}_{i\sigma}^\dagger \hat{c}_{j\sigma} + t_b \hat{b}_i^\dagger \hat{b}_j \right\} - \sum_i \left\{ \mu_{\sigma f} \hat{n}_i^f + \mu_b \hat{n}_i^b \right\} + \sum_i \left\{ \frac{U_b}{2} \hat{n}_i^b (\hat{n}_i^b - 1) + U_f \hat{n}_{i\uparrow}^f \hat{n}_{i\downarrow}^f + U_{fb} \hat{n}_i^b \hat{n}_i^f \right\}, \quad (1)$$

where  $\langle i,j \rangle$  denotes summation over nearest neighbors.  $\hat{c}_{i\sigma}^\dagger$  ( $\hat{b}_i^\dagger$ ) is the fermionic (bosonic) creation operator at site  $i$ , while  $\hat{n}_{i\sigma}^f = \hat{c}_{i\sigma}^\dagger \hat{c}_{i\sigma}$  ( $\hat{n}_i^b = \hat{b}_i^\dagger \hat{b}_i$ ) denotes the number operator for fermions and bosons, and  $\hat{n}_i^f = \hat{n}_{i\uparrow}^f + \hat{n}_{i\downarrow}^f$  is the total fermionic particle number on site  $i$ .  $\mu_b$  and  $\mu_{f\sigma}$  denote the chemical potentials for bosons and fermions, respectively.  $U_b$ ,  $U_f$  and  $U_{fb}$  are the on-site boson-boson, fermion-fermion and fermion-boson interactions, respectively and  $t_{f(b)}$  is the tunnelling amplitude for fermions (bosons). The following relation holds between the parameters of the model and the experimental parameters:

$$t_{b(f)} \simeq \frac{4}{\sqrt{\pi}} E_r^{b(f)} \left( \frac{V_0}{E_r^{b(f)}} \right)^{3/4} \exp \left[ -2 \left( \frac{V_0}{E_r^{b(f)}} \right) \right] \quad (2)$$

$$U_{b(f)} \simeq \sqrt{\frac{8}{\pi}} k a_{b(f)} E_r^{b(f)} \left( \frac{V_0}{E_r^{b(f)}} \right)^{3/4} \quad (3)$$

$$U_{fb} \simeq \sqrt{\frac{8}{\pi}} k a_{fb} E_r^b \left( \frac{V_0}{E_r^b} \right)^{3/4} \frac{1 + m_b/m_f}{1 + \sqrt{m_b/m_f}} \quad (4)$$

where  $a_b$ ,  $a_f$  and  $a_{fb}$  are boson-boson, fermion-fermion and fermion-boson scattering lengths. From Eqs. 2-4 it

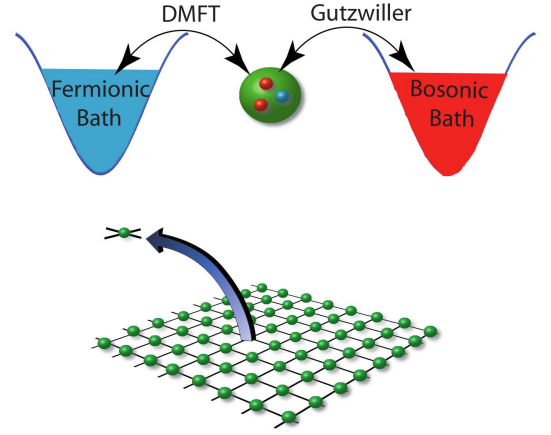


FIG. 1: (Color online) Schematic picture of Generalized Dynamical Mean-Field theory (GDMFT): within the GDMFT approach the full many-body lattice problem is replaced by a single-site problem, which is coupled to the fermionic bath as in “usual” DMFT and to the bosonic bath via the Gutzwiller approach.

is clear that the ratio of the interaction to the tunnelling amplitude can be varied from weak to strong coupling.

In the case of spinless fermions, since there is only one species of fermions and the interaction is purely local, the fermionic part simply reduces to the free fermionic Hamiltonian. The total Hamiltonian therefore has the following form

$$\hat{\mathcal{H}} = - \sum_{\langle i,j \rangle} \left\{ t_f \hat{c}_i^\dagger \hat{c}_j + t_b \hat{b}_i^\dagger \hat{b}_j \right\} - \sum_i \left\{ \mu_{\sigma f} \hat{n}_i^f + \mu_b \hat{n}_i^b \right\} + \sum_i \left\{ \frac{U_b}{2} \hat{n}_i^b (\hat{n}_i^b - 1) + U_{fb} \hat{n}_i^b \hat{n}_i^f \right\}, \quad (5)$$

## III. METHOD

### A. Self-consistency loop

Following the very successful Dynamical Mean-Field Theory (DMFT)<sup>49,50</sup> and Gutzwiller<sup>10</sup> schemes, which are exact in infinite dimensions, we consider first the infinite-dimensional limit ( $d \rightarrow \infty$ ) of the Bose-Fermi mixture, which is expected to be a good approximation to three spatial dimensions. The main idea of the DMFT approach is to map the quantum lattice problem with many degrees of freedom onto a single site - the “impurity site” - coupled self-consistently to a non-interacting bath. To derive the self-consistency equations for this model, we use the “cavity method”<sup>49,50</sup>: one considers a single site of the lattice and integrates out the remaining degrees of freedom on all other sites. To derive the self-consistency relations, we use the path integral formalism. The important point in this derivation is that we consider

the limit of infinite spatial dimensions (i.e. lattice coordination number  $z \rightarrow \infty$ ). To keep the kinetic energy finite, we need to rescale the hopping parameters of the Hamiltonian (1) as follows:  $t_f = t_f^*/\sqrt{z}$  and  $t_b = t_b^*/z$ . Doing so, the parameter  $1/z$  appears as a small parameter in the theory, which is used to control the expansion. We note here that  $1/z$  is not a coupling parameter in the original Hamiltonian. Therefore this method is suited for the full range of couplings considered. This gives us also a way to estimate accuracy: neglecting terms of order  $1/z$  leads to reasonably small errors for the three-dimensional cubic lattice where  $z = 6$ .

The first step in this formalism is to derive the effective action of the impurity site (for details see Appendix A) by integrating out the remaining degrees of freedom ( $i \neq 0$ ) in the partition function:

$$\frac{1}{Z_{eff}} e^{-S_{eff}} \equiv \frac{1}{Z} \int \prod_{i \neq 0, \sigma} D\tilde{c}_{i\sigma}^* D\tilde{c}_{i\sigma} D\tilde{b}_i^* D\tilde{b}_i e^{-S}. \quad (6)$$

where  $\tilde{c}_{i\sigma}, \tilde{c}_{i\sigma}^*$  are Grassmann variables describing fermions,  $\tilde{b}_i, \tilde{b}_i^*$  are  $\mathbb{C}$ -numbers describing bosons. To leading order in  $1/z$  one obtains

$$\begin{aligned} S_{eff} = & -\sum_{\sigma} \int_0^{\beta} d\tau_1 \int_0^{\beta} d\tau_2 \sum'_{i,j\sigma} \tilde{c}_{0\sigma}^*(\tau_1) \mathcal{G}_{\sigma}^{-1}(\tau_1 - \tau_2) \tilde{c}_{0\sigma}(\tau_2) \\ & + \int_0^{\beta} d\tau \tilde{b}_0(\tau) (\partial_{\tau} - \mu_b) \tilde{b}_0(\tau) \\ & - t_b \int_0^{\beta} d\tau \sum'_i (\Phi_i^o(\tau) \tilde{b}_0^*(\tau) + c.c.) + U_f \int_0^{\beta} d\tau n_{0\uparrow}^f(\tau) n_{0\downarrow}^f(\tau) \\ & + U_{fb} \int_0^{\beta} d\tau n_0^f(\tau) n_0^b(\tau) + U_b \int_0^{\beta} d\tau n_0^b(\tau) (n_0^b(\tau) - 1). \quad (7) \end{aligned}$$

Here  $\Phi_i^o(\tau) = \langle \hat{b} \rangle^o$  is the bosonic superfluid parameter, which is static. We have introduced the Weiss function  $\mathcal{G}_{\sigma}^{-1}(\tau_1 - \tau_2) = -\delta(\tau_1 - \tau_2) (\partial_{\tau_2} - \mu_{\sigma}) - t_f^2 \sum'_{i,j} G_{ij,\sigma}^o(\tau_1 - \tau_2)$  where  $G_{ij,\sigma}^o(\tau_1 - \tau_2) = -\langle T \hat{c}_{i\sigma}(\tau_1) \hat{c}_{j\sigma}^{\dagger}(\tau_2) \rangle^o$  is the interacting Green's function for the fermions, and  $\sum'_i$  means summation only over the nearest neighbors of the “impurity site”. The expectation values are here calculated in the cavity system without the impurity site, which is indicated by the notation  $\langle \dots \rangle^o$ .

The next step in the derivation is that the expectation values in the cavity system are identified with the expectation values on the impurity site. This means that we identify  $\Phi_i^o(\tau) = \langle \hat{b} \rangle^o = \langle \hat{b} \rangle_0$  and  $G_{ii,\sigma}^o(\tau_1 - \tau_2) = -\langle T \hat{c}_{i\sigma}(\tau_1) \hat{c}_{i\sigma}^{\dagger}(\tau_2) \rangle^o = -\langle T \hat{c}_{0\sigma}(\tau_1) \hat{c}_{0\sigma}^{\dagger}(\tau_2) \rangle_0$ , where the notation  $\langle \dots \rangle_0$  means expectation value for the impurity site. In passing by, we note that this involves again an error of order  $1/z$  (vanishing in the limit of high dimensionality), since a site at the edge of the cavity has one neighbor less compared to the impurity site. However, in this way, we have derived a self-consistency relation, which only involves the impurity site.

By inspecting these self-consistency relations, it becomes clear that the bosonic part corresponds to the

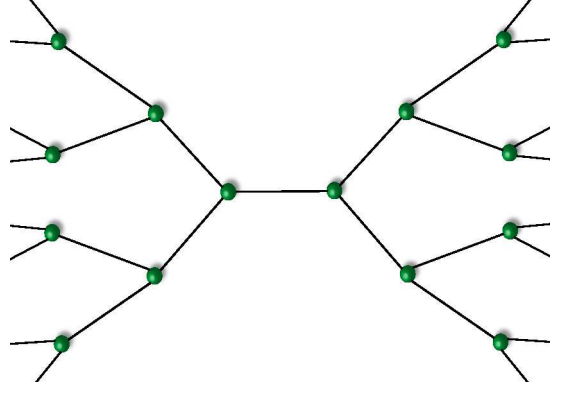


FIG. 2: (Color online) Schematic structure of the Bethe lattice (here with coordination number  $z = 3$ ).

Gutzwiller approximation, whereas the fermionic part corresponds to DMFT. The two are coupled by the on-site density-density interaction. In passing by we remark here, that this derivation shows that the Gutzwiller approximation for bosons is exact in infinite dimensions, and, like DMFT, valid for arbitrary couplings in the Hamiltonian. Therefore this approximation is able to describe the whole phase-diagram, in particular the transition from superfluid to Mott-insulator. This point is not always appreciated in the literature, where the Gutzwiller approximation is sometimes regarded as a strong-coupling approximation.

Summarizing, the GDMFT employed in our calculation consists of the DMFT algorithm for the fermions, combined with bosonic Gutzwiller mean-field theory. The bosons are described by the superfluid order parameter  $\Phi_i^o(\tau) = \langle \hat{b}(\tau) \rangle$  while the fermions are characterized by the Weiss Green's function

$$\mathcal{G}_{\sigma}^{-1}(i\omega_n) = i\omega_n + \mu_{\sigma} - t_f^2 \sum'_{i,j} G_{ij,\sigma}^o(i\omega_n). \quad (8)$$

where  $\omega_n = (2n + 1)\pi/\beta$  are Matsubara frequencies. Schematically the GDMFT is depicted in Fig. 1.

The self-consistency equation for the fermions assumes the simplest form for the Bethe lattice which is schematically depicted in Fig. 2 and has a semi-elliptic non-interacting density of states  $\rho(\varepsilon) = \sqrt{4t_f^{*2} - \varepsilon^2}/2\pi t_f^{*2}$ . The reason for this simplification is that for the Bethe lattice the summation in eq. (8) is reduced to  $i = j$ , because all neighbors of “impurity site” are decoupled. The self-consistency relation for fermions on the Bethe lattice is therefore

$$\mathcal{G}_{\sigma}^{-1}(i\omega_n) = i\omega_n + \mu_{\sigma} - t_f^{*2} G_{\sigma}(i\omega_n). \quad (9)$$

The self-consistent GDMFT loop has the following structure: We start from an initial guess of the Weiss Green's function and superfluid order parameter. The effective action of the model is then given by Eq. (7), which allows us to calculate all local Green's functions

and expectation values, including the interacting Green's function and the superfluid order parameter. The loop is closed by eq. (9), from which we calculate the new Weiss Green's function. This procedure is repeated until convergence is reached.

### B. Generalized single impurity Anderson Model

The most difficult step in the procedure outlined above is the calculation of the local Green's function from the effective action. We use the Numerical Renormalization Group for this purpose, which is non-perturbative and provides reliable low-frequency information.

To be able to employ NRG, we map the self-consistent single-site model onto a Generalized Single Impurity Anderson Model (GSIAM), which by construction has exactly the same effective action (7) as the initial Hamiltonian (1). As in the conventional Single Impurity Anderson model (SIAM), the impurity site is coupled to a non-interacting fermionic bath which - like the effective action (7) - needs to be determined self-consistently in Dynamical Mean-Field Theory. In addition, the GSIAM now also contains a bosonic degree of freedom on the “impurity site”, which is self-consistently coupled to the superfluid order parameter, according to Gutzwiller mean-field theory. In summary, the GSIAM is described by the following Hamiltonian, which allows for a two-sublattice structure:

$$\begin{aligned}\hat{\mathcal{H}}_{\text{GSIAM}} &= \sum_{\alpha=\pm 1} [\hat{\mathcal{H}}_b^\alpha + \hat{\mathcal{H}}_{fb}^\alpha + \hat{\mathcal{H}}_f^\alpha] \\ \hat{\mathcal{H}}_b^\alpha &= -zt_b(\varphi_{\bar{\alpha}}\hat{b}_\alpha^\dagger + \varphi_\alpha^*\hat{b}_\alpha) + \frac{U_b}{2}\hat{n}_\alpha^b(\hat{n}_\alpha^b - 1) - \mu_b\hat{n}_\alpha^b \\ \hat{\mathcal{H}}_{fb}^\alpha &= U_{fb}\hat{n}_\alpha^f\hat{n}_\alpha^b \\ \hat{\mathcal{H}}_f^\alpha &= -\mu_{\sigma f}\hat{n}_\alpha^f + U_f\hat{n}_{\uparrow\alpha}^f\hat{n}_{\downarrow\alpha}^f + \\ &\quad + \sum_{l,\sigma} \left\{ \varepsilon_{l\sigma\alpha}\hat{a}_{l\sigma\alpha}^\dagger\hat{a}_{l\sigma\alpha} + V_{l\sigma\alpha} \left( \hat{c}_{\sigma\alpha}^\dagger\hat{a}_{l\sigma\alpha} + h.c. \right) \right\}\end{aligned}\quad (10)$$

Here  $\alpha = \pm 1$  is the sublattice index ( $\bar{\alpha} = -\alpha$ ),  $z$  is the lattice coordination number,  $\varphi_\alpha = \langle \hat{b}_\alpha \rangle$  is the superfluid order parameter on sublattice  $\alpha$ .  $l$  labels the noninteracting orbitals of the effective bath, and  $V_{l\sigma\alpha}$  are the corresponding fermionic hybridization matrix elements<sup>50</sup>.

### C. Numerical Renormalization Group

The Hamiltonian Eq. (10) can be diagonalized using the Numerical Renormalization Group (NRG)<sup>48</sup>. The key idea of this method is to perform a logarithmic discretization of the conduction band in order to exploit the separation of energy scales crucial for a renormalization group treatment. By an additional unitary transformation the conduction band is mapped onto a semi-infinite linear chain. The fermionic part of our Generalized Anderson Impurity Model (GSIAM) in Eq. (10) then takes

the form

$$\begin{aligned}\hat{\mathcal{H}}_f^\alpha &= -\mu_{\sigma f}\hat{n}_\alpha^f + U_f\hat{n}_{\uparrow\alpha}^f\hat{n}_{\downarrow\alpha}^f + \\ &\quad + \sum_{\substack{n \in \mathbb{N}_0 \\ \sigma}} \epsilon_{n\sigma\alpha} \left( \hat{d}_{n-1\sigma\alpha}^\dagger \hat{d}_{n\sigma\alpha} + h.c. \right) + \sum_{\substack{n \in \mathbb{N}_0 \\ \sigma}} \delta_{n\sigma\alpha} \hat{d}_{n\sigma\alpha}^\dagger \hat{d}_{n\sigma\alpha}\end{aligned}\quad (11)$$

where  $\hat{d}_{n\sigma\alpha}^\dagger$  and  $\epsilon_{n\sigma\alpha}$  are the fermion creation operators and the hopping coefficients on the linear chain.  $\hat{d}_{-1\sigma\alpha}^\dagger = \hat{c}_{\sigma\alpha}^\dagger$  corresponds to the impurity site.  $\delta_{n\sigma\alpha}$  is the on-site energy for site  $n$  of the linear chain. Due to the logarithmic discretization, the hopping parameters and onsite energies now decay exponentially  $\epsilon_{n\sigma\alpha} \sim \Lambda^{-n/2}$  and  $\delta_{n\sigma\alpha} \sim \Lambda^{-n/2}$ , where  $\Lambda$  is the NRG discretization parameter, which in our calculations we have chosen as  $\Lambda = 2$ .

As is obvious from Eq. 10, the bosons are incorporated only on the “impurity site” and self-consistently coupled to the superfluid order parameter. This means that they will not affect the renormalization scheme of NRG, but only the construction of the “impurity” Hamiltonian. In order to keep the dimension of the impurity site Hilbert space small enough to handle it numerically, we use a cut-off for the number of bosons on the impurity site, which can be kept low due to the repulsive interactions, which suppress multiple occupancy of the bosons.

The renormalization scheme of NRG then works as follows<sup>48</sup>: In each step one more site of the linear chain is added to the Hamiltonian, and using the eigenvalues and the eigenvectors of the Hamiltonian in the previous step one can build the Hamiltonian for this system. The next step is to diagonalize the new Hamiltonian and find its eigenvalues and eigenvectors. The size of the Hilbert space after adding one more site increases by a factor 4 for two-component fermions and by a factor 2 for spinless ones. To limit the matrix size, one then keeps only the  $N_{\text{level}}$  lowest energy levels (usually  $N_{\text{level}} = 600 - 1000$ ) in each step. This truncation scheme is controlled by the energy scale separation discussed above. The number of iterations  $N_{\text{iter}}$  is directly related to the temperature of the system as  $k_B T \sim D \Lambda^{-N_{\text{iter}}/2}$  where  $D = 2t^*$  denotes the fermionic half-bandwidth. In zero temperature calculations, such as in this work,  $N_{\text{iter}}$  is chosen large enough to yield a temperature below any intrinsic energy scale of the system. Here we have chosen  $N_{\text{iter}} = 60$ .

From the eigenstates and matrix elements thus obtained one can then calculate any local expectation value or correlation function, such as the superfluid order parameter  $\varphi_\alpha = \langle \hat{b}_\alpha \rangle$  and the local fermionic interacting (impurity) spectral function  $A_{\sigma\alpha}(\omega)$ .

### D. Ground state energy

It is clear that the final result of the GDMFT calculations should not depend on the initial conditions of the self-consistency loop. However, for physical reasons it can happen that the self-consistent GDMFT procedure



yields multiple stable solutions. To find the ground state of the system in those cases, we need to compare the energies of the coexisting solutions. The ground state will correspond to the solution with the lowest energy. For this purpose we need to calculate the total energy which is given as follows:

$$\begin{aligned}\frac{E}{N} &= \frac{\mathcal{E}_{kin}}{N} + \frac{\mathcal{E}_{int}}{N} \\ \frac{\mathcal{E}_{kin}}{N} &= -zt_b\varphi_{-1}\varphi_1 + \sum_{\sigma=\uparrow,\downarrow} \int_{-\infty}^{\infty} d\varepsilon \varepsilon \rho(\varepsilon) \int_{-\infty}^0 d\omega B_{\sigma}(\varepsilon, \omega) \\ \frac{\mathcal{E}_{int}}{N} &= \frac{1}{2} \sum_{\alpha=\pm 1} \left( U_{fb} \langle \hat{n}_{\alpha}^f \hat{n}_{\alpha}^b \rangle + U_f \langle \hat{n}_{\uparrow\alpha}^f \hat{n}_{\downarrow\alpha}^f \rangle + \frac{U_b}{2} \langle \hat{n}_{\alpha}^b (\hat{n}_{\alpha}^b - 1) \rangle \right)\end{aligned}\quad (12)$$

where the index  $\alpha = \pm 1$  corresponds to the two different sublattices. To calculate the fermionic part of the kinetic energy above, we have used the same approach as for an antiferromagnetic state, which also has a two-sublattice structure<sup>50,51</sup> (for details see Appendix B).  $\rho(\varepsilon)$  is the fermionic non-interacting density of states and

$$B_{\sigma}(\varepsilon, \omega) = \text{Im} \frac{1}{\sqrt{\zeta_{\sigma,1} \zeta_{\sigma,-1} - \varepsilon}} \quad (13)$$

is a spectral function, with  $\zeta_{\sigma\alpha} = \omega + \mu_{\sigma f} - \Sigma_{\sigma\alpha}(\omega)$ . We calculate the self-energy as follows<sup>52</sup> (for details see Appendix C):

$$\Sigma_{\sigma\alpha}(\omega) = \left( U_f \frac{F_{\sigma\alpha}^{ff}(\omega)}{G_{\sigma\alpha}(\omega)} + U_{fb} \frac{F_{\sigma\alpha}^{fb}(\omega)}{G_{\sigma\alpha}(\omega)} \right) \quad (14)$$

where  $G_{\sigma\alpha}(\omega) = \langle \hat{f}_{\sigma\alpha} \hat{f}_{\sigma\alpha}^{\dagger} \rangle_{\omega}$  is a local fermionic single-particle Green's function,  $F_{\sigma\alpha}^{ff}(\omega) = \langle \hat{f}_{\sigma\alpha} \hat{f}_{\sigma\alpha}^{\dagger} \hat{f}_{\bar{\sigma}\alpha} \hat{f}_{\bar{\sigma}\alpha}^{\dagger} \rangle_{\omega}$  and  $F_{\sigma\alpha}^{fb}(\omega) = \langle \hat{f}_{\sigma\alpha} \hat{b}_{\alpha}^{\dagger} \hat{b}_{\alpha} \hat{f}_{\sigma\alpha}^{\dagger} \rangle_{\omega}$ . Here  $\bar{\sigma} = -\sigma$  denotes the opposite spin state.

For nonzero temperature (not considered here) the free energy is the relevant quantity, which means that also the entropy has to be calculated.

### E. Evaluation

We close this section with a short summary of the method. The GDMFT technique is a combination of the DMFT and Gutzwiller approaches. We have shown that it is exact in infinite dimensions, and it is assumed to be a good approximation for three spatial dimensions. The only small parameter in this method is  $1/z$  (where  $z$  is the lattice coordination number). GDMFT therefore incorporates local correlations between bosons and fermions in a fully non-perturbative fashion. Non-local correlations, on the other hand, can be calculated only on a mean-field level.

Since the fermions are treated with a *dynamical* mean-field, their quantum fluctuations are also captured. Higher orders in  $1/z$  could make quantitative changes, but no qualitative changes are expected. The bosons on

the other hand are treated in static mean field and couple only to the bosonic order parameter. Although this is indeed exact in infinite dimensions, for a finite number of spatial dimensions even normal (i.e. non-superfluid) bosons will hop. This will e.g. affect the fluctuations in the boson number  $\langle \hat{n}_b^2 \rangle - \langle \hat{n}_b \rangle^2$ . Within the Gutzwiller approximation this quantity is zero in the Mott insulator and alternating Mott insulator phase (which will be defined in the next section). The inclusion of normal hopping would lead to finite fluctuations. This effect is however not essential for the physics of the supersolid discussed here. In future calculations, normal bosonic hopping could be included via the recently developed Bosonic DMFT (BDMFT)<sup>53</sup>.

The above derivation was valid independently of temperature. Therefore, GDMFT also gives a reliable description of a Bose-Fermi mixture in an optical lattice at any finite temperature. In the present work, we only apply it at  $T = 0$ .

## IV. SUPERSOLID AND ALTERNATING MOTT INSULATOR FOR 3/2-FILLED BOSONS

### A. GDMFT analysis

The supersolid phase - the phase with coexisting broken  $U(1)$  symmetry and particle wave density order - is one of the intriguing subjects in condensed matter physics. It is still an open question whether a supersolid has been realized in recent experiments on <sup>4</sup>He<sup>54</sup>. While in single-component quantum gases supersolids can only be stabilized by including nearest neighbor repulsion between the particles<sup>55</sup>, they can be conveniently realized in Bose-Fermi mixtures with on-site repulsion in an optical lattice where the fermions are at half filling<sup>34,35,36,37,38,45,47</sup>. The Hamiltonian for this mixture of bosons and spinless fermions is given in Eq. 5. The mechanism for supersolid formation here is the instability of fermions at half-filling towards charge-density wave (CDW) formation because of Fermi surface nesting. The bosons act as impurities for the fermions, which drives the system into this phase with broken translational symmetry. Since the bosons remain superfluid for moderate interactions, the associated  $U(1)$  symmetry and the translational symmetry are simultaneously broken. For strong Bose-Fermi interactions, on the other hand, fermions and bosons avoid each other and are localized in different sublattices, thus forming an Alternating Mott Insulator (AMI) phase as shown before<sup>34</sup>.

In our previous work<sup>34</sup> we studied the Bose-Fermi mixture for the case when both species were half-filled. We obtained three different phases: (i) Supersolid phase for small Bose-Fermi interaction and strong boson-boson interaction, (ii) AMI phase for strong Fermi-Bose and boson-boson interaction and (iii) phase separation for small boson-boson interaction.

We remark here that those results, and also the results

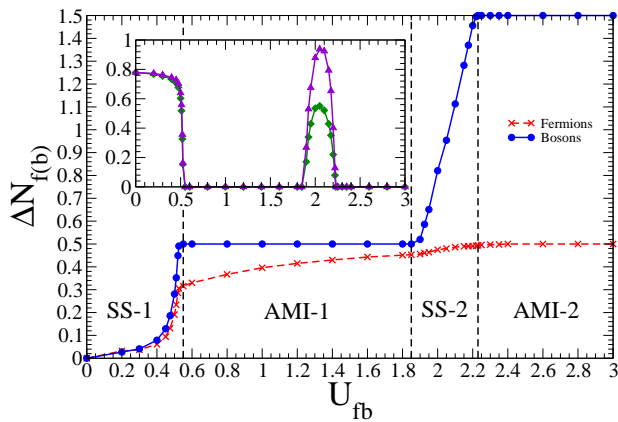


FIG. 3: (Color online) Dependence of the amplitude of the bosonic/fermionic density wave on the Fermi-Bose interaction, for the case when  $zt_b = 0.05D$  and  $U_b = 1.0D$ , where  $D$  denotes the half-band width of the fermions. In the inset we depict the superfluid order parameter. The different line types in the inset correspond to results on the two sublattices. The different phases are schematically depicted in Fig. 4. In this and all following plots energies are expressed in units of  $D$ .

obtained in this paper, are obtained with a density of states without Van Hove singularities. In fact, the results were obtained using the density of states of the Bethe lattice, which is semi-elliptic and regular everywhere. We were still able to identify a supersolid phase, proving the point that a singularity in the non-interacting states is not a necessary condition for the occurrence of a supersolid. However, because of the lack of singularities in the density of states, the particle density oscillation and the gap in the spectrum in the supersolid phase were rather small.

Therefore, in this paper we study a different case where the filling of fermions is  $1/2$ , while the filling of the bosons is higher, namely  $\langle \hat{n}_i^b \rangle = 3/2$ . The reason for this particular choice is that it allows for two different Alternating Mott Insulator (AMI) phases, with amplitude of the bosonic density oscillation  $1/2$  and  $3/2$ , respectively. These two AMI phases are separated by a supersolid phase. The amplitude of the density oscillations in this supersolid phase in between the two AMI phases is of order one, which makes the experimental detection much easier.

We study the system using GDMFT<sup>56</sup>. To overcome the tendency towards phase separation in the system, we consider the case where the bosons are much slower than the fermions  $zt_b = 0.05D$ , and where the repulsion among the bosons is strong  $U_b = D$ . In Fig. 3 we plot the amplitude of the density oscillations as a function of the interspecies interaction  $U_{fb}$ . The amplitude of the density oscillations is defined as  $\Delta N_{f(b)} = \frac{1}{2}|n_1^{f(b)} - n_{-1}^{f(b)}|$ , where  $\pm 1$  refers to the two sublattices. The results show that the oscillation amplitude is a smooth function of  $U_{fb}$  for fermions and bosons. We identify four differ-

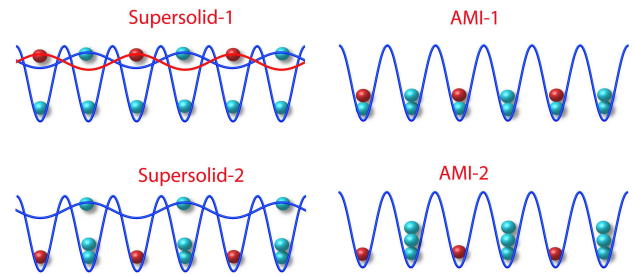


FIG. 4: (Color online) Schematic picture of the four different phases occurring in the Bose-Fermi mixture for bosonic filling  $3/2$  and fermionic filling  $1/2$ . We identify the Supersolid-1 phase in which superfluidity coexists with a charge density wave with  $\Delta N_b < \frac{1}{2}$ . The AMI-I has localized bosons with  $\Delta N_b = \frac{1}{2}$ . The Supersolid-2 phase is defined by superfluidity coexisting with a charge density wave with  $\frac{1}{2} < \Delta N_b < \frac{3}{2}$ . The AMI-II has localized bosons with  $\Delta N_b = \frac{3}{2}$ .

ent regimes in the system. Schematic pictures for these four phases are given in Fig. 4. For weak interactions between fermions and bosons the system is in the supersolid phase: the bosons are superfluid and there is a spontaneous particle density oscillation in the system, which increases with increasing interaction  $U_{fb}$ . For some critical  $U_{fb}$  the bosonic density amplitude reaches  $1/2$ . At this point, the system undergoes a transition into the AMI-1 phase. Here the bosonic density is alternating between 1 and 2 on neighboring lattice sites. If we continue to increase the interaction, only the amplitude of the fermionic density oscillations slowly increases. This continues up to the second phase transition from the AMI phase into second supersolid phase. In this region, with increasing  $U_{fb}$ , both amplitudes of the density oscillations of fermions and bosons continuously increase, until the amplitude of the bosonic density oscillations reaches  $3/2$ . At this point a phase transition occurs from the supersolid into a second AMI phase. Within this AMI-2 phase the bosons order themselves by alternating 0 and 3 bosons per site. Upon further increase of the interspecies interaction, the bosonic density oscillation - within our approximation - does not change, while the amplitude of the fermionic density oscillations converges to  $1/2$ . In contrast to the case of half-filled hard-core bosons<sup>34</sup>, the superfluid order parameter is different on the two sublattices for this case, because there is no particle-hole symmetry for the bosons. This is visible in the inset of Fig. 3, where the superfluid order parameter on the two sublattices is plotted.

An important observation concerns the order of the phase transitions. In the case of half-filled bosons, the transition between the supersolid and AMI phase is a first order quantum phase transition<sup>34</sup>. However, for the bosonic density of  $3/2$  studied here, we find the transition to be of second order, as can be inferred from the lack of coexisting phases and the smooth behavior of all order parameters.

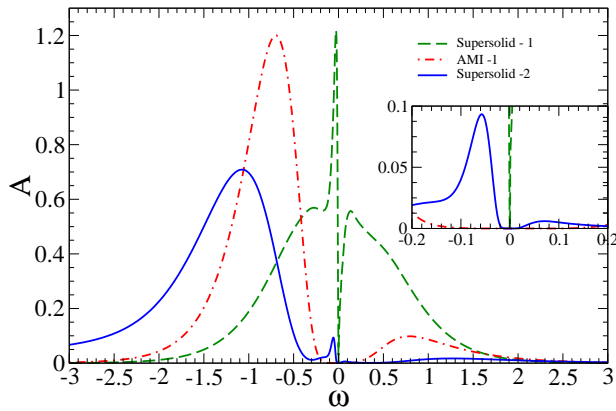


FIG. 5: (Color online) Spectral functions for the different phases. The parameters are chosen the same as in Fig. 3. The dashed green line corresponds to the supersolid-1 phase ( $U_{fb} = 0.4D$ ), the dash-dotted red line corresponds to the AMI-1 phase with bosonic CDW oscillation 0.5 ( $U_{fb} = D$ ) and the blue line corresponds to the supersolid-2 phase ( $U_{fb} = 1.95D$ ). In the inset we plot the same spectral functions, at smaller frequencies.

We also study the local spectral functions in the different phases. The results are displayed in Fig. 5. The gap in the first supersolid phase is very small, as also found for the supersolid phase with half-filled bosons<sup>34</sup>. In the AMI phases we find that the fermions have a rather large gap. A more interesting structure emerges in the spectral function of the second supersolid phase. In this phase, in addition to the Hubbard sub-bands an additional peak arises in the spectral function. We have investigated the nature of the excitations responsible for this additional peak. These excitations correspond to a breaking of the alternating boson-fermion order in the system and therefore indicate the instability of the system to phase separation, which has only a slightly higher energy. In the AMI phase this energy difference is higher than in the supersolid phase, because the superfluid order parameter in the supersolid is oscillating (as seen from the inset of Fig. 3) and therefore reduced. This leads to an increase of the energy and therefore enhances the instability towards phase separation.

### B. Strong coupling

To gain a better analytic understanding of the system, we also consider a strong coupling approach. We propose a simple model, where in one of the sublattices on each site a fermion is localized, whereas the sites of the other sublattice are occupied by localized pairs of bosons. In addition we consider half-filled bosons on top of this arrangement. Within this model the AMI-1 phase is described by the localization of the additional bosons on the “fermionic” sublattice. The AMI-2 phase corresponds to localization in the sublattice with the boson-pairs. The supersolid corresponds to the case where the

additional bosons are superfluid and delocalized over all lattice sites. To describe the phase transition within this toy-model, we have to study localization of half-filled bosons in a superlattice. The effective Hamiltonian in the Gutzwiller approach describing this situation has the form  $\mathcal{H}_{eff} = \frac{L}{2}(\mathcal{H}_{-1} + \mathcal{H}_1)$ , where  $L$  is the number of lattices sites and

$$\hat{\mathcal{H}}_1 = -zt_b\varphi_{-1}(\hat{a}_1^\dagger + \hat{a}_1) - (U_b - \frac{U_{fb}}{2})(\hat{n}_1 - \frac{1}{2}) \quad (15)$$

$$\hat{\mathcal{H}}_{-1} = -zt_b\varphi_1\sqrt{3}(\hat{a}_{-1}^\dagger + \hat{a}_{-1}) + (U_b - \frac{U_{fb}}{2})(\hat{n}_{-1} - \frac{1}{2}) \quad (16)$$

where the index  $\pm 1$  corresponds to the two sublattices. The sublattice marked by 1 is occupied by localized fermions and on each site of sublattice  $-1$  there are two localized bosons. We have treated the additional boson as hard-core, which is justified because of the large bosonic interaction  $U_b$ . The factor  $\sqrt{3}$  comes from the fact that in the second sublattice we have three bosons. We solve this system self-consistently and find the values when this system has a non-trivial solution ( $\varphi_{\pm 1} \neq 0$ ). Our result shows that the system is superfluid in the following range:

$$2U_b - 2\sqrt{3}zt_b < U_{fb} < 2U_b + 2\sqrt{3}zt_b$$

Also we compare the superfluid order parameter calculated by strong coupling and GDMFT (see Fig. 6). Our results show good agreement between these two results. Compared to the GDMFT-results, the strong coupling data are shifted towards smaller Bose-Fermi interaction. This shift is due to screening caused by the fact that in the superfluid phase the fermions are completely localized at the one sublattice, as we assumed in this strong-coupling argument. In reality, due to virtual hopping processes, there is also a finite density of fermions on the other sublattice. This effectively reduces the interaction between fermions and bosons.

## V. SUMMARY

We have investigated a Bose-Fermi mixture in an optical lattice by means of Generalized Dynamical Mean-Field Theory (GDMFT). This method consists of Gutzwiller mean-field for the bosons, and Dynamical Mean-Field Theory for the fermions, which are coupled onsite by the Bose-Fermi density-density interaction. We derived the self-consistency equations and showed that this method is well-controlled in the limit of high lattice coordination number  $z$ .

We have applied the GDMFT scheme to a Bose-Fermi mixture with half-filled fermions, such that an instability towards charge density-wave formation and hence supersolid order is present. We considered a bosonic filling of  $N_b = 3/2$ , which allows for a series of phase transitions. A supersolid phase at small  $U_{fb}$  is succeeded by an alternating Mott Insulator with alternating bosonic

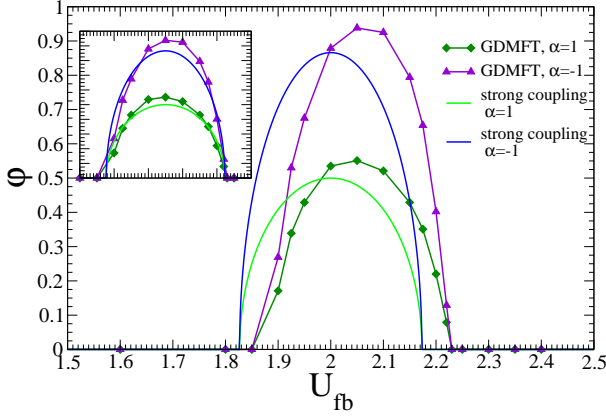


FIG. 6: (Color online) Superfluid order parameter on the two sublattices ( $\alpha = \pm 1$ ) as a function of the Fermi-Bose interaction, obtained by means of GDMFT and the strong coupling model. Parameters are chosen the same as in Fig. 3. In the inset we plot the same data, but the strong coupling results are shifted towards stronger  $U_{fb}$  to compensate for the screening caused by virtual hopping processes of the fermions, which are not included in the toy-model.

filling 1 and 2 for larger  $U_{fb}$ . For even larger  $U_{fb}$  a second supersolid phase is stable, till for very large  $U_{fb}$  the ground state is formed by an AMI phase with alternating bosonic filling 0 and 3. The quantum phase transitions found here are of second order, in contrast to the case of half-filled bosons, where a first order quantum phase transition was observed<sup>34</sup>. The phase diagram obtained here is particularly interesting because of the large amplitude of the supersolid density oscillations between the two AMI phases, which will make experimental observation easier.

### Acknowledgement

We thank Immanuel Bloch, Klaus Sengstock and Gergely Zarand for useful discussions. This work was supported by the German Science Foundation DFG via grant HO 2407/2-1, the Sonderforschungsbereich SFB-TRR 49 and Forschergruppe FOR 801.

### APPENDIX A: DERIVATION OF THE EFFECTIVE ACTION

To derive the self-consistency relations, we use the path integral formalism. The partition function of the Hamil-

tonian (1) is given by :

$$Z = \int \prod_{i,\sigma} D\tilde{c}_{i\sigma}^* D\tilde{c}_{i\sigma} D\tilde{b}_i^* D\tilde{b}_i e^{-S} \quad (A1)$$

The action is written as  $S = S_0 + S^o + \Delta S$ , with

$$\begin{aligned} S_0 &= \int_0^\beta d\tau \left\{ \sum_\sigma \tilde{c}_{0\sigma}^* (\partial_\tau - \mu_{\sigma f}) \tilde{c}_{0\sigma} + \tilde{b}_0^* (\partial_\tau - \mu_b) \tilde{b}_0 \right. \\ &\quad \left. + U_f \tilde{n}_{0\uparrow}^f \tilde{n}_{0\downarrow}^f + \frac{U_b}{2} \tilde{n}_0^b (\tilde{n}_0^b - 1) + U_{fb} \tilde{n}_0^f \tilde{n}_0^b \right\} \\ \Delta S &= - \int_0^\beta d\tau \left\{ t_f \sum_{i\sigma}' (\tilde{c}_{i\sigma}^* \tilde{c}_{i\sigma} + \tilde{c}_{i\sigma}^* \tilde{c}_{0\sigma}) \right. \\ &\quad \left. + t_b \sum_{i,\sigma}' (\tilde{b}_0^* \tilde{b}_i + \tilde{b}_i^* \tilde{b}_0) \right\} \quad (A2) \\ S^o &= \int_0^\beta d\tau \left\{ -t_f \sum_{\langle ij \rangle^o \sigma} \tilde{c}_{i\sigma}^* \tilde{c}_{j\sigma} - t_b \sum_{\langle ij \rangle^o} \tilde{b}_i^* \tilde{b}_j \right. \\ &\quad \left. + \sum_{i \neq 0} \left( U_f \tilde{n}_{i\uparrow}^f \tilde{n}_{i\downarrow}^f + \frac{U_b}{2} \tilde{n}_i^b (\tilde{n}_i^b - 1) + U_{fb} \tilde{n}_i^f \tilde{n}_i^b \right) \right\} \end{aligned}$$

where  $\beta$  is the inverse temperature,  $\tau$  is imaginary time,  $\tilde{c}_{i\sigma}$ ,  $\tilde{c}_{i\sigma}^*$  are the Grassmann variables describing the fermions,  $\tilde{b}_i$ ,  $\tilde{b}_i^*$ ,  $\tilde{n}_i^b$ ,  $\tilde{n}_i^f$  are the usual  $\mathbb{C}$ -numbers describing the bosons and the number of fermions/bosons. Here the action is divided into three parts.  $S_0$  describes the “impurity site”,  $S^o$  describes the system without the impurity and  $\Delta S$  is the coupling between them.  $\sum'$  means that the summations run only over the nearest neighbors of the “impurity site” and  $\langle ij \rangle^o$  indicates a summation over all pairs of nearest neighbor sites excluding the “impurity site” (i.e.  $i, j \neq 0$ ).

We now derive an effective action for the “impurity”, defined by

$$\frac{1}{Z_{eff}} e^{-S_{eff}} \equiv \frac{1}{Z} \int \prod_{i \neq 0, \sigma} D\tilde{c}_{i\sigma}^* D\tilde{c}_{i\sigma} D\tilde{b}_i^* D\tilde{b}_i e^{-S}. \quad (A3)$$

Using Eqs. A1, A2 and A3 and with the definition  $\Delta S = \int d\tau \Delta S(\tau)$  we obtain



$$\begin{aligned} \frac{e^{-S_{eff}}}{Z_{eff}} &= \frac{e^{-S_0}}{Z} \int \prod_{i \neq 0, \sigma} D\tilde{c}_{i\sigma}^* D\tilde{c}_{i\sigma} D\tilde{b}_i^* D\tilde{b}_i e^{-S_0} e^{-\Delta S} = \frac{e^{-S_0}}{Z} \int \prod_{i \neq 0, \sigma} D\tilde{c}_{i\sigma}^* D\tilde{c}_{i\sigma} D\tilde{b}_i^* D\tilde{b}_i e^{-S_0} \sum_{n=0}^{\infty} \frac{(-\Delta S)^n}{n!} \\ &= e^{-S_0} \frac{Z^o}{Z} \left( 1 - \int_0^\beta d\tau \langle \Delta S(\tau) \rangle^o + \frac{1}{2!} \int_0^\beta d\tau_1 \int_0^\beta d\tau_2 \langle \Delta S(\tau_1) \Delta S(\tau_2) \rangle^o + \dots \right) \end{aligned} \quad (A4)$$

$$\begin{aligned} &= e^{-S_0} \frac{Z^o}{Z} \left( 1 + t_b \int_0^\beta d\tau \sum_i' (\Phi_i^o(\tau) \tilde{b}_0^*(\tau) + c.c) - t_f^2 \int_0^\beta d\tau_1 \int_0^\beta d\tau_2 \sum_{i,j,\sigma}' \tilde{c}_{0\sigma}^*(\tau_1) G_{ij,\sigma}^o(\tau_1 - \tau_2) \tilde{c}_{0\sigma}(\tau_2) \right. \\ &\quad \left. - t_b^2 \int_0^\beta d\tau_1 \int_0^\beta d\tau_2 \sum_{i,j}' \tilde{\mathbf{b}}_0^*(\tau_1) \mathbf{G}_{b,ij}^o(\tau_1 - \tau_2) \tilde{\mathbf{b}}_0(\tau_2) + \dots \right) \end{aligned} \quad (A5)$$

where  $Z^o$  is the statistical sum without the “impurity” site and  $\langle \dots \rangle^o$  are expectation values in the system not including the “impurity site”. We have introduced the Nambu-space vector  $\mathbf{b}_0(\tau) = \begin{pmatrix} b_0(\tau) \\ b_0^*(\tau) \end{pmatrix}$ ,  $\Phi_i^o(\tau) = \langle \hat{b}_i(\tau) \rangle^o$  as the bosonic superfluid parameter,  $G_{ij,\sigma}^o(\tau_1 - \tau_2) = -\langle T \hat{c}_{i\sigma}(\tau_1) \hat{c}_{j\sigma}^\dagger(\tau_2) \rangle^o$  as the Green’s function for the fermions and  $\mathbf{G}_{b,ij}^o(\tau_1 - \tau_2) = -\left\langle T \begin{pmatrix} \hat{b}_i(\tau_1) \\ \hat{b}_i^\dagger(\tau_1) \end{pmatrix} \begin{pmatrix} \hat{b}_j^\dagger(\tau_2) \\ \hat{b}_j(\tau_2) \end{pmatrix} \right\rangle^o$  as the Green’s function for the bosons in Nambu space.

By the linked-cluster theorem we obtain

$$\begin{aligned} S_{eff} &= S_0 - t_b \int_0^\beta d\tau \sum_i' (\Phi_i^o(\tau) b_0^*(\tau) + c.c) + t_f^2 \sum_\sigma \int_0^\beta d\tau_1 \int_0^\beta d\tau_2 \sum_{i,j,\sigma}' \tilde{c}_{0\sigma}^*(\tau_1) G_{ij,\sigma}^o(\tau_1 - \tau_2) \tilde{c}_{0\sigma}(\tau_2) \\ &\quad + t_b^2 \int_0^\beta d\tau_1 \int_0^\beta d\tau_2 \sum_{i,j}' \tilde{\mathbf{b}}_0^*(\tau_1) \mathbf{G}_{b,ij}^o(\tau_1 - \tau_2) \tilde{\mathbf{b}}_0(\tau_2) + \dots \end{aligned} \quad (A6)$$

In this sum also higher order correlation functions appear (indicated by the dots).

In order to retain a finite kinetic energy, the hopping parameters should be rescaled. The bosonic hopping parameter should be rescaled as  $t_b = t_b^*/z$ , and only the leading bosonic term describing the coupling to the bosonic superfluid order parameter survives in infinite dimensions. The fermionic hopping parameter will be rescaled as  $t_f = t_f^*/\sqrt{z}$  according to fermionic DMFT<sup>49,50</sup>. After rescaling the hopping parameters and considering the limit  $z \rightarrow \infty$  only the leading term for fermions and bosons survives. We obtain that Eq. A6 reduces to the following relation:

$$\begin{aligned} S_{eff} &= S_0 - t_b \int_0^\beta d\tau \sum_i' (\Phi_i^o(\tau) b_0^*(\tau) + c.c) \\ &\quad + t_f^2 \sum_\sigma \int_0^\beta d\tau_1 \int_0^\beta d\tau_2 \sum_{i,j,\sigma}' \tilde{c}_{0\sigma}^*(\tau_1) G_{ij,\sigma}^o(\tau_1 - \tau_2) \tilde{c}_{0\sigma}(\tau_2) \end{aligned} \quad (A7)$$

## APPENDIX B: DERIVATION OF THE KINETIC ENERGY

The fermionic kinetic energy is given by (to simplify the notations, we drop the summation over  $\sigma$ ):

$$\hat{\mathcal{E}}_{kin} = -t \sum_{\langle ij \rangle} \hat{c}_i^\dagger \hat{c}_j \quad (B1)$$

where  $\langle ij \rangle$  means summation over nearest neighbors. We now introduce the fermionic creation operators in the energy eigenbasis:

$$\hat{c}_n = \frac{1}{\sqrt{N}} \sum_i X_{ni} \hat{c}_i \quad (B2)$$

where  $N$  is the number of lattice sites. The inverse transformation has the following form:

$$\hat{c}_i = \frac{1}{\sqrt{N}} \sum_n X_{in}^* \hat{c}_n \quad (B3)$$

The following condition ensures that after the transformation the Hamiltonian becomes diagonal:

$$\begin{aligned} -\frac{t}{N} \sum_{\langle ij \rangle} X_{ni} X_{jn'}^* &= -\frac{t}{N} \sum_{+\langle ij \rangle-} (X_{ni} X_{jn'}^* + X_{nj} X_{in'}^*) \\ &= -\frac{2t}{N} \sum_{+\langle ij \rangle-} X_{ni} X_{jn'}^* = \delta_{nn'} \varepsilon_n \quad (\text{B4}) \end{aligned}$$

where  $_{+\langle ij \rangle-}$  denotes summation over the nearest neighbors such that  $i$  belongs to sublattice  $\alpha$  and  $j$  belongs to sublattice  $\bar{\alpha} = -\alpha$ . At this point we have assumed that the lattice is bipartite. The second equality is based on the fact that both sublattices are identical and therefore  $\sum_{+\langle ij \rangle-} = \sum_{-\langle ij \rangle+}$ .

For a bipartite lattice one can reverse the sign of the fermion creation/annihilation operators on one of the sublattices. This again yields an eigenstate of the Hamiltonian (B1), but with opposite sign. From this it directly follows that for each single-particle state with energy  $\varepsilon_n$ , there exists a state with energy  $-\varepsilon_n$ , i.e we can label the eigenstates such that

$$\varepsilon_{n+N/2} = -\varepsilon_n. \quad (\text{B5})$$

From the Eqs. B4 and B5 it then follows that:

$$X_{i \in S_1, n+N/2} = X_{in} \quad \text{and} \quad X_{j \in S_{-1}, n+N/2} = -X_{jn} \quad (\text{B6})$$

where  $S_\alpha$  ( $\alpha = \pm 1$ ) denotes the set of lattice points in sublattice  $\alpha$ .

Now we introduce two new operators

$$\hat{c}_{n,1} = \frac{1}{\sqrt{2}} (\hat{c}_n + \hat{c}_{n+N/2}) = \frac{1}{\sqrt{N/2}} \sum_{i \in S_1} X_{ni} \hat{c}_i \quad (\text{B7})$$

$$\hat{c}_{n,-1} = \frac{1}{\sqrt{2}} (\hat{c}_n - \hat{c}_{n+N/2}) = \frac{1}{\sqrt{N/2}} \sum_{j \in S_{-1}} X_{nj} \hat{c}_j \quad (\text{B8})$$

Here and later we work modulo  $N$ , i.e.  $n+N = n$ . From Eqs. B7 and B8 one easily obtains the following identity:

$$\hat{c}_{n+N/2, \pm 1} = \pm \hat{c}_{n, \pm 1} \quad (\text{B9})$$

The inverse transformation has the following form:

$$\hat{c}_{i \in S_1} = \frac{1}{\sqrt{N/2}} \sum_{n=1}^{N/2} X_{in}^* \hat{c}_{n,1} \quad (\text{B10})$$

$$\hat{c}_{j \in S_{-1}} = \frac{1}{\sqrt{N/2}} \sum_{n=1}^{N/2} X_{jn}^* \hat{c}_{n,-1} \quad (\text{B11})$$

Using Eqs. B1, B4, B5, B9, B10 and B11 we obtain

$$\begin{aligned} \hat{\mathcal{E}}_{kin} &= -t \sum_{+\langle ij \rangle-} (\hat{c}_i^\dagger \hat{c}_j + \hat{c}_j^\dagger \hat{c}_i) \\ &= -t \sum_{+\langle ij \rangle-} \sum_{n,n'}^{N/2} \left( \frac{1}{N/2} X_{ni} X_{jn'}^* \hat{c}_{n,1}^\dagger \hat{c}_{n',-1} + h.c. \right) \\ &= \sum_{n,n'}^{N/2} \left[ \left( -\frac{2t}{N} \sum_{+\langle ij \rangle-} X_{ni} X_{jn'}^* \right) \hat{c}_{n,1}^\dagger \hat{c}_{n',-1} + h.c. \right] \\ &= \sum_{n=1}^{N/2} \varepsilon_n (\hat{c}_{n,1}^\dagger \hat{c}_{n,-1} + h.c.) \\ &= \frac{1}{2} \sum_{n=1}^N \varepsilon_n (\hat{c}_{n,1}^\dagger \hat{c}_{n,-1} + h.c.) \quad (\text{B12}) \end{aligned}$$

In the last step we have used B5 and B9 as follows:

$$\begin{aligned} \sum_{n=1}^{N/2} \varepsilon_n \hat{c}_{n,1}^\dagger \hat{c}_{n,-1} &= \sum_{n=1}^{N/2} (-\varepsilon_{n+N/2}) \hat{c}_{n+N/2,1}^\dagger (-\hat{c}_{n+N/2,-1}) \\ &= \sum_{n=N/2+1}^N \varepsilon_n \hat{c}_{n,1}^\dagger \hat{c}_{n,-1}. \end{aligned}$$

The next step is to go from summation to integral, and to take the expectation value of the kinetic energy operator. We obtain:

$$\begin{aligned} \mathcal{E}_{kin} &= \frac{1}{2} \left\langle \int_{-\infty}^{\infty} d\varepsilon \rho^0(\varepsilon) \varepsilon (\hat{c}_{\varepsilon,1}^\dagger \hat{c}_{\varepsilon,-1} + h.c.) \right\rangle \\ &= \lim_{\tau \rightarrow 0} \frac{1}{2} \int_{-\infty}^{\infty} d\varepsilon \rho^0(\varepsilon) \varepsilon \left( \langle \hat{c}_{\varepsilon,1}^\dagger(0) \hat{c}_{\varepsilon,-1}(\tau) \rangle \right. \\ &\quad \left. + \langle \hat{c}_{\varepsilon,-1}^\dagger(0) \hat{c}_{\varepsilon,1}(\tau) \rangle \right) \\ &= \lim_{\tau \rightarrow 0} \int_{-\infty}^{\infty} d\varepsilon \rho^0(\varepsilon) \varepsilon \mathcal{B}(\varepsilon, \tau) \\ &= \lim_{\tau \rightarrow 0} k_B T \int_{-\infty}^{\infty} d\varepsilon \rho^0(\varepsilon) \varepsilon \sum_n e^{-i\omega_n \tau} \mathcal{B}(\varepsilon, \omega_n) \\ &= k_B T \sum_n \int_{-\infty}^{\infty} d\varepsilon \rho^0(\varepsilon) \varepsilon \mathcal{B}(\varepsilon, \omega_n) \\ &= \int_{-\infty}^{\infty} d\varepsilon \rho^0(\varepsilon) \varepsilon \int_{-\infty}^{\infty} d\omega f(\omega) B(\varepsilon, \omega^+), \quad (\text{B13}) \end{aligned}$$

where  $\mathcal{B}(\varepsilon, \tau) = \frac{1}{2} (\langle \hat{c}_{\varepsilon,1}^\dagger(0) \hat{c}_{\varepsilon,-1}(\tau) \rangle + \langle \hat{c}_{\varepsilon,-1}^\dagger(0) \hat{c}_{\varepsilon,1}(\tau) \rangle)$  and  $B = -\frac{1}{\pi} \text{Im} \mathcal{B}$

These two terms are just the off-diagonal terms of the following Green's function matrix, which according to the

Dyson equation has the form:

$$\begin{aligned} \hat{G}^{-1}(\varepsilon, \omega_n) &= \begin{pmatrix} i\omega_n + \mu_f & -\varepsilon \\ -\varepsilon & i\omega_n + \mu_f \end{pmatrix} \\ &- \begin{pmatrix} \Sigma_1(\omega) & 0 \\ 0 & \Sigma_{-1}(\omega) \end{pmatrix} \\ &= \begin{pmatrix} i\omega_n + \mu_f - \Sigma_1 & -\varepsilon \\ -\varepsilon & i\omega_n + \mu_f - \Sigma_{-1} \end{pmatrix} \end{aligned} \quad (\text{B14})$$

We obtain

$$\hat{G}(\varepsilon, \omega_n) = \begin{pmatrix} \frac{\zeta_{-1}}{\zeta_1 \zeta_{-1} - \varepsilon^2} & \frac{\varepsilon}{\zeta_1 \zeta_{-1} - \varepsilon^2} \\ \frac{\varepsilon}{\zeta_1 \zeta_{-1} - \varepsilon^2} & \frac{\zeta_{-1}}{\zeta_1 \zeta_{-1} - \varepsilon^2} \end{pmatrix} \quad (\text{B15})$$

where

$$\zeta_\alpha(\omega_n) = i\omega_n + \mu - \Sigma_\alpha \quad (\text{B16})$$

Therefore

$$\begin{aligned} \mathcal{B}(\varepsilon, \omega_n) &= \frac{\varepsilon}{\zeta_1 \zeta_{-1} - \varepsilon^2} \\ &= \frac{1}{2} \left( \frac{1}{\sqrt{\zeta_1 \zeta_{-1}} - \varepsilon} - \frac{1}{\sqrt{\zeta_1 \zeta_{-1}} + \varepsilon} \right) \end{aligned} \quad (\text{B17})$$

As one can easily see, the integral in Eq. B13 stays the same if we replace  $\mathcal{B}(\varepsilon, \omega_n)$  by the following expression:

$$\mathcal{B}(\varepsilon, \omega_n) = \frac{1}{\sqrt{\zeta_1 \zeta_{-1}} - \varepsilon} \quad (\text{B18})$$

The advantage of this representation is that in the limit of one-sublattice it will reduce to the “usual” equation of the spectral function.

### APPENDIX C: DERIVATION OF THE SELF-ENERGY

To derive the single-particle self-energy we use the equation of motion

$$\omega \langle \langle \hat{A}, \hat{B} \rangle \rangle + \langle \langle [\hat{\mathcal{H}}, \hat{A}]_-, \hat{B} \rangle \rangle = \langle \langle [\hat{A}, \hat{B}]_\eta \rangle \rangle, \quad (\text{C1})$$

where  $\eta = +$  if  $\hat{A}$  and  $\hat{B}$  are both fermionic operators and  $\eta = -$  otherwise. The notation  $\langle \langle \dots \rangle \rangle$  means

$$\langle \langle \hat{A}, \hat{B} \rangle \rangle = -i \int_0^\infty dt e^{i\omega t} \langle [\hat{A}(t), \hat{B}]_\eta \rangle. \quad (\text{C2})$$

and  $\langle \dots \rangle$  denotes the usual expectation value.

The Bose-Fermi Hamiltonian is given by Eq. 10. We use the following commutation relations:

$$[\hat{\mathcal{H}}, \hat{f}_\sigma]_- = \mu_f \hat{f}_\sigma - U_{fb} \hat{f}_\sigma \hat{b}^\dagger \hat{b} - U_f \hat{f}_\sigma \hat{f}_\sigma^\dagger \hat{f}_\sigma - \sum_k V_{k\sigma} \hat{c}_{k\sigma} \quad (\text{C3})$$

$$[\hat{\mathcal{H}}, \hat{c}_{k\sigma}]_- = -\varepsilon_{k\sigma} \hat{c}_{k\sigma} - V_{k\sigma} \hat{f}_\sigma. \quad (\text{C4})$$

Here  $\bar{\sigma} = -\sigma$  denotes the opposite spin state.

First we will use the equation of motion for the case when  $\hat{A} = \hat{f}_\sigma$  and  $\hat{B} = \hat{f}_\sigma^\dagger$ . Inserting the commutator relation (C3) in the equation of motion (C1) we obtain

$$\begin{aligned} (\omega + \mu_f) \langle \langle \hat{f}_\sigma, \hat{f}_\sigma^\dagger \rangle \rangle - U_{fb} \langle \langle \hat{f}_\sigma \hat{b}^\dagger \hat{b}, \hat{f}_\sigma^\dagger \rangle \rangle - \\ - U_f \langle \langle \hat{f}_\sigma \hat{f}_\sigma^\dagger \hat{f}_\sigma, \hat{f}_\sigma^\dagger \rangle \rangle - \sum_k V_{k\sigma} \langle \langle \hat{c}_{k\sigma}, \hat{f}_\sigma^\dagger \rangle \rangle = 1 \end{aligned} \quad (\text{C5})$$

To calculate  $\langle \langle \hat{c}_{k\sigma}, \hat{f}_\sigma^\dagger \rangle \rangle$  we again use the equation of motion (C1), but in this case with  $\hat{A} = \hat{c}_{k\sigma}$  and  $\hat{B} = \hat{f}_\sigma^\dagger$ . Using Eq. C4 and Eq. C1 this yields

$$(\omega - \varepsilon_{k\sigma}) \langle \langle \hat{c}_{k\sigma}, \hat{f}_\sigma^\dagger \rangle \rangle - V_{k\sigma} \langle \langle \hat{f}_\sigma, \hat{f}_\sigma^\dagger \rangle \rangle = 0. \quad (\text{C6})$$

Eqs. C5 and C6 then lead to

$$(\omega + \mu_f - \Delta_\sigma(\omega)) G_\sigma(\omega) - U_{fb} F_{fb\sigma}(\omega) - U_f F_\sigma^{ff}(\omega) = 1 \quad (\text{C7})$$

where  $\langle \langle \hat{f}_\sigma, \hat{f}_\sigma^\dagger \rangle \rangle \equiv G_\sigma(\omega)$  is the single-particle Green's function and  $\Delta_\sigma(\omega) = \sum_k V_{k\sigma}^2 / (\omega - \varepsilon_{k\sigma})$  the hybridization function. We also define  $\langle \langle \hat{f}_\sigma \hat{b}^\dagger \hat{b}, \hat{f}_\sigma^\dagger \rangle \rangle \equiv F_\sigma^{fb}(\omega)$ ,  $\langle \langle \hat{f}_\sigma \hat{f}_\sigma^\dagger \hat{f}_\sigma, \hat{f}_\sigma^\dagger \rangle \rangle \equiv F_\sigma^{ff}(\omega)$ . Comparing Eq. C7 to

$$G_\sigma(\omega)^{-1} = \omega + \mu_f - \Delta_\sigma(\omega) - \Sigma_\sigma(\omega). \quad (\text{C8})$$

we finally obtain

$$\Sigma_\sigma(\omega) = U_{fb} \frac{F_\sigma^{fb}(\omega)}{G_\sigma(\omega)} + U_f \frac{F_\sigma^{ff}(\omega)}{G_\sigma(\omega)}. \quad (\text{C9})$$

<sup>1</sup> D. Jaksch, C. Bruder, J.I. Cirac, C.W. Gardiner, and P. Zoller, Phys. Rev. Lett. **81**, 3108 (1998).

<sup>2</sup> M. Greiner, O. Mandel, T. Esslinger, T.W. Hänsch, I. Bloch, Nature **415**, 39 (2002).

<sup>3</sup> W. Hofstetter, J.I. Cirac, P. Zoller, E. Demler and M.D. Lukin, Phys. Rev. Lett. **89**, 220407 (2002).

<sup>4</sup> M. Greiner, O. Mandel, T. Rom, A. Altmeyer, A. Widera, T.W. Hänsch and I. Bloch, Physica B **329**, 11 (2003).

<sup>5</sup> S. Trotzky, P. Cheinet, S. Fölling, M. Feld, U. Schnorrberger, A.M. Rey, A. Polkovnikov, E.A. Demler, M. D. Lukin, I. Bloch, Science **319**, 295 (2008).

<sup>6</sup> S. Fölling, S. Trotzky, P. Cheinet, M. Feld, R. Saers,

- A. Widera, T. Müller, I. Bloch, *Nature* **448**, 1029 (2007).
- <sup>7</sup> F. Gerbier, A. Widera, S. Fölling, O. Mandel, T. Gericke, I. Bloch, *Phys. Rev. Lett.* **95**, 050404 (2005).
- <sup>8</sup> B. DeMarco, C. Lannert, S. Vishveshwara, T.-C. Wei, *Phys. Rev. A* **71**, 063601 (2005).
- <sup>9</sup> M.P.A. Fisher, P.B. Weichman, G. Grinstein and D.S. Fisher, *Phys. Rev. B* **40**, 546 (1989).
- <sup>10</sup> D.S. Rokhsar and B.G. Kotliar, *Phys. Rev. B* **44**, 10328 (1991); K. Sheshadri, Hr. Krishnamurthy, R. Pandit, Tv. Ramakrishnan, *Europhys. Lett.* **22**, 257 (1993); D. van Oosten, P. van der Straaten, and H.T.C. Stoof, *Phys. Rev. A* **63**, 053601 (2001).
- <sup>11</sup> G.G. Batrouni, V. Rousseau, R.T. Scalettar, M. Rigol, A. Muramatsu, P.J.H. Denteneer, and M. Troyer, *Phys. Rev. Lett.* **89**, 117203 (2002); V.A. Kashurnikov, N.V. Prokof'ev, and B.V. Svistunov, *Phys. Rev. A* **66**, 031601 (2002); S. Wessel, F. Alet, M. Troyer, and G.G. Batrouni, *Phys. Rev. A* **70**, 053615 (2004); M. Rigol, R.T. Scalettar, P. Sengupta, and G.G. Batrouni, *Phys. Rev. B* **73**, 121103 (2006); B. Capogrosso-Sansone, N.V. Prokof'ev, and B.V. Svistunov, *Phys. Rev. B* **75**, 134302 (2007).
- <sup>12</sup> A.G. Truscott, K.E. Strecker, W.I. McAlexander, G.B. Partridge, and R.G. Hulet, *Science* **291**, 2570 (2001).
- <sup>13</sup> Z. Hadzibabic, C.A. Stan, K. Dieckmann, S. Gupta, M.W. Zwierlein, A. Görlitz and W. Ketterle, *Phys. Rev. Lett.* **88** 160401 (2003).
- <sup>14</sup> Z. Hadzibabic, S. Gupta, C.A. Stan, C.H. Schunck, M.W. Zwierlein, K. Dieckmann, and W. Ketterle, *Phys. Rev. Lett.* **91** 160401 (2003).
- <sup>15</sup> G. Roati, F. Riboli, G. Modugno, and M. Inguscio, *Phys. Rev. Lett.* **89**, 150403 (2002).
- <sup>16</sup> C. Silber, S. Günther, C. Marzok, B. Deh, Ph.W. Courteille, and C. Zimmermann, *Phys. Rev. Lett.* **95**, 170408 (2005).
- <sup>17</sup> M. Zaccanti, C. D'Errico, F. Ferlaino, G. Roati, M. Inguscio, and G. Modugno, *Phys. Rev. A* **74**, 041605 (2006).
- <sup>18</sup> C. Ospelkaus, S. Ospelkaus, K. Sengstock, and K. Bongs, *Phys. Rev. Lett.* **96**, 020401 (2006).
- <sup>19</sup> S. Ospelkaus, C. Ospelkaus, O. Wille, M. Succo, P. Ernst, K. Sengstock, and K. Bongs, *Phys. Rev. Lett.* **96**, 180403 (2006).
- <sup>20</sup> M. Cramer, S. Ospelkaus, C. Ospelkaus, K. Bongs, K. Sengstock and J. Eisert, *Phys. Rev. Lett.* **100**, 160405 (2008).
- <sup>21</sup> D.-S. Lühmann, K. Bongs, K. Sengstock and D. Pfannkuche, *Phys. Rev. Lett.* **101**, 050402 (2008).
- <sup>22</sup> C. Ospelkaus, S. Ospelkaus, L. Humbert, P. Ernst, K. Sengstock, K. Bongs, *Phys. Rev. Lett.* **97**, 120402 (2006).
- <sup>23</sup> K. Günter, T. Stöferle, H. Moritz, M. Köhl, and T. Esslinger, *Phys. Rev. Lett.* **96**, 180402 (2006).
- <sup>24</sup> Th. Best, S. Will, U. Schneider, L. Hacker-mueller, D.-S. Luehmann, D. van Oosten, I. Bloch; arXiv:0807.4504v1 (2008).
- <sup>25</sup> F. Schreck, L. Khaykovich, K.L. Corwin, G. Ferrari, T. Bourdel, J. Cubizolles, and C. Salomon, *Phys. Rev. Lett.* **96**, 080403 (2001).
- <sup>26</sup> M. Modugno, F. Ferlaino, F. Riboli, G. Roati, G. Modugno, and M. Inguscio, *Phys. Rev. A* **68**, 043626 (2003).
- <sup>27</sup> F. Ferlaino, E. de Mirandes, G. Roati, G. Modugno, and M. Inguscio, *Phys. Rev. A* **92**, 140405 (2004).
- <sup>28</sup> A. Albus, F. Illuminati, and J. Eisert, *Phys. Rev. A* **68**, 023606 (2003).
- <sup>29</sup> S. Roethel and A. Pelster, *European Physical Journal B* **59**, 343 (2007).
- <sup>30</sup> L. Pollet, C. Kollath, U. Schöllwöck, and M. Troyer, *Phys. Rev. A* **77**, 023608 (2008).
- <sup>31</sup> G. Refael and E. Demler, *Phys. Rev. B* **77**, 144511 (2008).
- <sup>32</sup> R.M. Lutchyn, S. Tewari, and S. Das Sarma, arXiv:0806.2865v1.
- <sup>33</sup> A. Mering and M. Fleischhauer, *Phys. Rev. A* **77**, 023601 (2008).
- <sup>34</sup> I. Titvinidze, M. Snoek and W. Hofstetter, *Phys. Rev. Lett.* **100**, 100401 (2008).
- <sup>35</sup> W-Q Ning, S-J Gu, C-Q Wu, and H-Q Lin, *J. Phys.: Condens. Matter* **20**, 235236 (2008).
- <sup>36</sup> L. Mathey, D.-W. Wang, W. Hofstetter, M.D. Lukin, and E. Demler, *Phys. Rev. Lett.* **93**, 120404 (2004).
- <sup>37</sup> H.P. Büchler and G. Blatter, *Phys. Rev. Lett.* **91**, 130404 (2003).
- <sup>38</sup> L. Pollet, M. Troyer, K. Van Houcke, and S.M.A. Rombouts, *Phys. Rev. Lett.* **96**, 190402 (2006).
- <sup>39</sup> X. Barillier-Pertuisel, S. Pittel, L. Pollet and P. Schuck, *Phys. Rev. A* **77**, 012115 (2008).
- <sup>40</sup> F. Hebert, F. Haudin, L. Pollet and G.G. Batrouni, *Phys. Rev. A* **76**, 043619 (2007).
- <sup>41</sup> A. Zujev, A. Baldwin, R.T. Scalettar, V.G. Rousseau, P.J.H. Denteneer and M. Rigol, *Phys. Rev. A* **78**, 033619 (2008).
- <sup>42</sup> C.N. Varney, V.G. Rousseau, R.T. Scalettar, *Phys. Rev. A* **77**, 041608(R) (2008).
- <sup>43</sup> A. W. Sandvik, *Phys. Rev. Lett.* **101**, 120405 (2008).
- <sup>44</sup> R. Roth and K. Burnett, *Phys. Rev. A* **69**, 021601 (2004).
- <sup>45</sup> M. Lewenstein, L. Santos, M.A. Baranov, and H. Fehrmann, *Phys. Rev. Lett.* **92**, 050401 (2004).
- <sup>46</sup> L. Mathey, S.-W. Tsai, and A.H. Castro Neto, *Phys. Rev. Lett.* **97**, 030601 (2006).
- <sup>47</sup> F.D. Klonomos and S.-W. Tsai, *Phys. Rev. Lett.* **99**, 100401 (2007).
- <sup>48</sup> K.G. Wilson, *Rev. Mod. Phys.* **47**, 773 (1975); H. R. Krishna-murthy, J.W. Wilkins, and K.G. Wilson, *Phys. Rev. B* **21**, 1003 (1980). W. Hofstetter, *Phys. Rev. Lett.* **85**, 1508 (2000). R. Bulla, T.A. Costi, and Th. Pruschke, *Rev. Mod. Phys.* **80**, 395 (2008).
- <sup>49</sup> W. Metzner and D. Vollhardt, *Phys. Rev. Lett.* **62**, 324 (1989).
- <sup>50</sup> A. Georges, G. Kotliar, W. Krauth and M.J. Rozenberg, *Rev. Mod. Phys.* **68**, 13 (1996).
- <sup>51</sup> R. Zitzler, Th. Pruschke, and R. Bulla, *Eur. Phys. J. B* **27**, 473 (2002).
- <sup>52</sup> R. Bulla, A.C. Hewson, and Th. Pruschke, *J. Phys: Condens. Matter* **10**, 8365 (1998).
- <sup>53</sup> K. Byczuk and D. Vollhardt, *Phys. Rev. B* **77**, 235106 (2008).
- <sup>54</sup> E. Kim and M. Chan, *Nature* **427**, 225 (2004); A. Leggett, *Science* **305**, 1921 (2004); N. Prokofiev and B. Svistunov, *Phys. Rev. Lett.* **94**, 155302 (2005).
- <sup>55</sup> P. Sengupta, L.P. Pryadko, F. Alet, M. Troyer, and G. Schmid, *Phys. Rev. Lett.* **94**, 207202 (2005); D.L. Kovrizhin, G. Venketeswara Pai and S. Sinha, *Europhysics Letters* **72**, 162 (2005); V.W. Scarola and S. Das Sarma, *Phys. Rev. Lett.* **95**, 033003 (2005); S. Wessel and M. Troyer, *Phys. Rev. Lett.* **95**, 127205 (2005); D. Heidarian and K. Damle, *Phys. Rev. Lett.* **95**, 127206 (2005); R.G. Melko, A. Paramekanti, A.A. Burkov, A. Vishwanath, D.N. Sheng, and L. Balents, *Phys. Rev. Lett.* **95**, 127207 (2005); G.G. Batrouni, F. Hébert, and R.T. Scalettar, *Phys. Rev. Lett.* **97**, 087209 (2006).
- <sup>56</sup> We use the NRG parameters  $\Lambda = 2.0$ ,  $N_{\text{iter}} = 60$  and  $N =$



1000 kept states (using  $N_f$  as a good quantum number).

The bosonic number cut-off is set to 6.