# Phenomenology of the normal state in-plane transport properties of high- $T_c$ cuprates

N E Hussey

H. H. Wills Physics Laboratory, Tyndall Avenue, Bristol BS8 1TL, UK E-mail: n.e.hussey@bristol.ac.uk

Abstract. In this article, I review progress towards an understanding of the normal state (in-plane) transport properties of high- $T_c$  cuprates in the light of recent developments in both spectroscopic and transport measurement techniques. Against a backdrop of mounting evidence for anisotropic single-particle lifetimes in cuprate superconductors, new results have emerged that advocate similar momentum dependence in the transport decay rate  $\Gamma(\mathbf{k})$ . In addition, enhancement of the energy scale (up to the bare bandwidth) over which spectroscopic information on the quasiparticle response can be obtained has led to the discovery of new, unforeseen features that surprisingly, may have a significant bearing on the transport properties at the dc limit. With these two key developments in mind, I consider here whether all the ingredients necessary for a complete phenomenological description of the anomalous normal state transport properties of high- $T_c$  cuprates are now in place.

PACS numbers: 74.25.Fy, 72.15.Gd, 74.72.-h

Submitted to: J. Phys.: Condens. Matter

# 1. Introduction

As it enters its third decade, the field of high temperature superconductivity is finally leaving behind the heady days of adolescence. As a sign of its growing maturity, it is slowly beginning to reveal more of its dark secrets under the watchful gaze of dedicated experimentalists whose techniques have been honed almost uniquely in response to this, one of the most profound problems in contemporary physics [1]. Angle-resolved photoemission spectroscopy (ARPES) and scanning tunnelling microscopy (STM) are arguably the two most high-profile examples of techniques whose measurements on cuprates have undergone remarkable progress, but there are others, such as inelastic neutron scattering (INS), that have enjoyed a similar transformation in recent years.

The improved momentum k and energy  $\epsilon$  resolution of both ARPES and STM (the latter achieving its k-dependence via Fourier-transform scanning tunnelling spectroscopy) have opened up new vistas on the physics of the in-plane quasiparticles that have revealed, amongst other discoveries, a remarkable 'dichotomy' between the nodal and anti-nodal eigenstates [2, 3]. This development has been supplemented by recent enhancement in the energy ranges in both ARPES and INS over which the excitation spectra can be probed, up to energies of order the bare bandwidth W [4, 5, 6, 7, 8] and the exchange interaction J [9, 10] respectively.

Within the transport community, the ability to resolve small spectral weight differences between the normal and superconducting state (the so-called Ferrell-Glover-Tinkham sum rule) is testimony to the improvement in quality of optical conductivity data (and its analysis) in recent years [11, 12, 13]. This has also led to a similar extension of the energy scale for probing the quasiparticle response [14] and the development of methods to extract bosonic spectral densities across the full energy range [15]. Raman spectroscopy is now providing k-resolution on scattering processes and excitations through careful polarization selection [16] whilst the application of angle-dependent magnetoresistance (ADMR) techniques to overdoped cuprates has unravelled for the first time different components of the in-plane transport scattering rate [17, 18, 19].

With this striking progress in the field over the last few years, it appears timely to take stock of the growing body of experimental evidence and to assess to what extent our understanding of charge dynamics in the cuprates has improved. In this topical review, I choose to focus on the normal state in-plane dc transport properties, resistivity, Hall effect and magnetoresistance, but consider the output from a range of different experimental probes and how such information might impact on our understanding of the cuprate transport problem.

The subject is important for a number of reasons. Just as in conventional superconductors, where the electron-phonon scattering processes that dominate the electrical resistivity provided an important clue to the pairing interaction, so an understanding of the normal state transport properties of high- $T_c$  cuprates (HTC) is widely regarded as a key step towards the elucidation of the pairing mechanism for high temperature superconductivity. Whilst this remains the ultimate goal, the

anomalous transport behavior of the cuprates themselves has become arguably the most studied phenomenon in the field of correlated electrons, a phenomenon that has inspired and engaged, at some point or other, all but a fraction of the global condensed matter theoretical community [20]. And as experimentalists slowly unravel more of the details, so the consensus of the theoretical community seems to be migrating away from non-Fermi-liquid based models towards more Fermi-liquid-like 'variations-on-a-theme'. Given this apparent paradigm shift, it therefore seems prudent to examine to what extent conventional electronic band structure calculations and the quasiparticle picture in general can account for the myriad of transport phenomena observed.

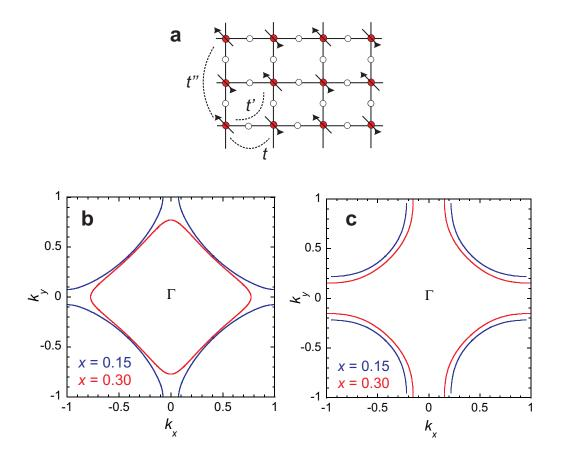
The article is arranged as follows. For the benefit of those new to the field, I begin by introducing the electronic band structure of cuprates, before summarizing the key experimental observations, focusing on data that are generic to most cuprates and for the most part, obtained on bulk single crystals. This is followed by a general discussion of the current theoretical landscape and a review of recent transport and spectroscopic measurements that shed new light on an old problem. I chose not to include detailed or comprehensive modelling in this paper; the task is simply to catalogue those ingredients I believe to be necessary for a coherent phenomenological description of charge transport in HTC. As this is a topical review, I focus on the most recent articles in the field and in acknowledging the vast amount of literature that has helped to shape the problem over the past two decades, I apologize for their exclusion from this article.

#### 2. Electronic structure

The structural element common to all HTC is the square planar CuO<sub>2</sub> plaquette shown schematically in Fig. 1a. Holes (or electrons) are doped onto the copper oxide planes from the charge reservoir layers located between them. A combination of covalency, crystal field splitting and Jahn-Teller distortion then combine to create an electronic structure whose highest partially-filled band has predominantly  $3d_{x^2-y^2}$  and  $O2p_{x,y}$ character. The resulting two-dimensional (2D) energy dispersion can be expressed in tight-binding representation as

$$\epsilon(\mathbf{k}) = \epsilon_0 - 2t(\cos k_x + \cos k_y) + 4t'(\cos k_x \cdot \cos k_y) - 2t''(\cos 2k_x + \cos 2k_y) \tag{1}$$

At half-filling, with only nearest-neighbour (t) hopping, a diamond-like Fermi surface (FS) is expected. Inclusion of next-nearest-neighbour (t') hopping leads to a more rounded topology. Pavarini *et al.* identified an intriguing correlation between  $T_c$  and the ratio t'/t for a large number of cuprate families [21]. Low  $T_c$  cuprates like  $La_{2-x}Sr_xCuO_4$  (LSCO) and  $Bi_2Sr_{2-x}La_xCuO_6$  (Bi-2201) have a relatively low t'/t, whilst those with higher  $T_c$  values, such as  $Bi_2Sr_2CaCu_2O_{8+\delta}$  (Bi2212), YBa<sub>2</sub>Cu<sub>3</sub>O<sub>7- $\delta$ </sub> (YBCO) and  $Tl_2Ba_2CuO_{6+\delta}$  (Tl2201), have much more rounded FS geometries characteristic of the higher t'/t values. These predictions have largely been verified by extensive ARPES measurements [22]. The differences in topology are highlighted in Fig. 1b and 1c where representative 2D FS projections of LSCO and Tl2201 respectively are shown



**Figure 1.** a) Schematic figure of the CuO<sub>2</sub> plane showing the spin alignments of the Cu spins at half-filling within the basal plane and the three principal hopping parameters t, t' and t''. b) Schematic 2D projection of the Fermi surface in La<sub>2-x</sub>Sr<sub>x</sub>CuO<sub>4</sub> for p = 0.15 (t'/t = 0.15) and 0.30 (t'/t = 0.12). c) Similar projections for Tl<sub>2</sub>Ba<sub>2</sub>CuO<sub>6+ $\delta$ </sub> for p = 0.15 (t'/t = 0.22) and 0.30 (t'/t = 0.22). In all cases, t''/t' = -0.5.

for two different doping levels p = 0.15 (near optimal doping) and 0.30 (beyond the superconducting dome). As one can see, the lower t'/t values in LSCO have the effect of driving the Fermi level  $\epsilon_F$  below the van Hove singularity, inducing a crossover from a hole-like to an electron-like FS, at a doping level of approximately p = 0.18 [23]. In the other cuprates, this does not occur, except perhaps for the anti-bonding band in Bi2212 [24]. As I shall demonstrate here, these differences in FS topology are reflected in the dc transport properties.

Local density approximation (LDA) band structure calculations were largely ignored at the beginning of the HTC era due to the failure of LDA to account for the antiferromagnetic insulating phase of the parent compound. However, recent years have brought substantial improvement in theoretical techniques that include strong correlations in first principles approaches. Moreover, a combination of new-generation ARPES [25] and ADMR [26] have revealed that many details of the original LDA calculations are in fact reproduced experimentally, particularly in the more highly doped

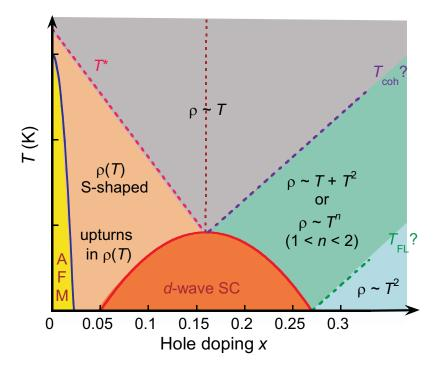


Figure 2. Phase diagram of (hole-doped) cuprates mapped out in terms of the temperature and doping evolution of the in-plane resistivity  $\rho_{ab}(T)$ . The solid lines are the phase boundaries between the normal state and the superconducting or antiferromagnetic ground state. The dashed lines indicate (ill-defined) crossovers in  $\rho_{ab}(T)$  behavior. The meanings of the labels  $T^*$ ,  $T_{\rm coh}$  and  $T_{\rm FL}$  are explained in the text.

cuprates (p > 0.15). The correct Fermiology of weakly doped cuprates, on the other hand, is still to be resolved; whilst no-one disputes the existence of a (pseudo)gap in the normal state excitation spectrum, its manifestation on the (remnant) FS and its evolution with temperature and doping remain highly controversial [27, 28]. In light of this, I will focus here more on the highly doped regions of the phase diagram, though I shall return to discuss the situation in underdoped cuprates at the end.

## 3. In-plane resistivity

The in-plane resistivity  $\rho_{ab}(T)$  of hole-doped HTC shows a very systematic evolution with doping that is summarized in Fig. 2, where a schematic phase diagram of *p*-type cuprates is reproduced together with the doping and temperature evolution of  $\rho_{ab}(T)$ . (Electron-doped cuprates will be dealt with at the end of this section). The solid lines are the phase boundaries between the normal state and the superconducting or antiferromagnetic ground state, whilst the dashed lines indicate (ill-defined) crossovers in  $\rho_{ab}(T)$  behavior, each of which, may or may not be associated with a fundamental change in the nature of the electronic states. Optimal doping is indicated by the vertical dotted line corresponding to the pinnacle of the superconducting dome and the areas to the left (right) of this line are the underdoped (overdoped) regions of the phase diagram respectively.

In the underdoped (UD) cuprates,  $\rho_{ab}(T)$  varies approximately linearly with temperature at high T, but as the temperature is lowered,  $\rho_{ab}(T)$  deviates downward from linearity due to the partial removal of a dominant scattering channel, as evidenced by the drop in  $1/\tau(\omega)$  seen in infrared spectroscopy [29]. This change of slope in  $\rho_{ab}(T)$ was initially interpreted as a 'kink' in  $\rho_{ab}(T)$  at  $T = T^*$  (marked on the Figure) [30, 31]. Plots of the derivative  $d\rho_{ab}/dT$  showed however that  $\rho_{ab}(T)$  in fact first deviates from linearity at a much higher T [32]. Moreover, in the vicinity of  $T^*$ , there is no additional feature in  $d\rho_{ab}/dT$ ; the change of slope is a very gradual, continuous process with no clear evidence of a phase transition below  $T^*$ . In the more anisotropic cuprates such as LSCO [33] and Bi-2212 [34], it has proven difficult to distinguish between deviations from linearity due to genuine pseudogap effects and those due to paraconductivity fluctuations near  $T_c$ . The dashed line depicting  $T^*$  in Fig. 1 reflects this ill-defined nature.

At sufficiently low temperatures,  $\rho_{ab}(T)$  of UD cuprates develops an upturn, suggestive of some form of (as yet unidentified) electronic localization. This upturn is characterized by a marked  $\log(1/T)$  dependence [35]. The critical doping level  $p_{crit}$  at which these upturns occur differs amongst the various cuprate families, being close to optimal doping in LSCO [36], at 1/8 doping in La-doped Bi2201 [37] and close to the insulator/superconducting boundary in YBCO [38]. This trend towards lower  $p_{crit}$  with increasing purity suggests that the onset of localization is in fact disorder-driven.

Optimally-doped (OP) cuprates are characterized by a *T*-linear resistivity that survives for all  $T > T_c$ . Despite the large variations in (optimal)  $T_c$  and in the crystallography of individual cuprate families, *T*-linear resistivity is a universal feature at optimal doping, confirming that it is intrinsic to the CuO<sub>2</sub> planes. Moreover, as illustrated in Table 1, the value of  $\rho_{ab}$  at T = 300K normalized to a single CuO<sub>2</sub> plane is largely independent of the chemical composition of the charge transfer layers. By contrast, the electrical anisotropy  $\rho_c/\rho_{ab}$  varies by approximately 5 orders of magnitude between the different families of cuprates (see Table 1). The  $\rho_{ab}$  values themselves are large when compared with conventional superconductors. Given that the dc resistivity (conductivity) depends on both the normal state plasma frequency  $\Omega_{pn}^2$  (=  $ne^2/\epsilon_0 m^*$ in a Drude picture, where *n* is the carrier density and  $m^*$  the effective mass) and the transport scattering rate  $1/\tau_{tr} = \Gamma$ , it has proved difficult to conclude whether these high values are due to a small coherent spectral weight, i.e. a small number of carriers with long lifetimes, or a large number of heavily damped qp's. Recent analysis of optical conductivity data however does seems to suggest the latter [46].

In low- $T_c$  OP cuprates, where the superconductivity can be destroyed by large magnetic fields, the *T*-linear  $\rho_{ab}(T)$  has been found to cross over to a higher power *T*-dependence eventually levelling off at some finite residual value [36, 37]. In higher- $T_c$ OP cuprates where this is not possible, a higher power *T*-dependence as  $T \to 0$  can also be inferred from the fact that the slope of the *T*-linear resistivity often extrapolates to a *negative* intercept [44, 47]. Thus the *T*-linear resistivity observed in OP cuprates does

Compound	$\rho_{\parallel} \ (T = 300 \mathrm{K}) \\ (\mu \Omega \mathrm{cm})$	$\begin{array}{c} \rho_{\parallel}/\text{layer (300K)} \\ (\mu\Omega\text{cm}) \end{array}$	$\rho_{\perp}/\rho_{\parallel} \ (T_c)$
$\begin{array}{c} YBa_{2}Cu_{3}O_{6.95} \\ La_{1.83}Sr_{0.17}CuO_{4} \\ Bi_{2}Sr_{1.61}La_{0.39}CuO_{6} \\ Bi_{2}Sr_{2}CaCu_{2}O_{8+\delta} \\ Tl_{2}Ba_{2}CuO_{6+\delta} \end{array}$	290 [39] 420 [39] 500 [39] 280 [43] 450 [44]	$580 \\ 420 \\ 500 \\ 560 \\ 450$	$\begin{array}{c} 3 \ 10^1 \ [40] \\ 3 \ 10^2 \ [41] \\ 1 \ 10^6 \ [42] \\ 1 \ 10^5 \ [43] \\ 2 \ 10^3 \ [45] \end{array}$

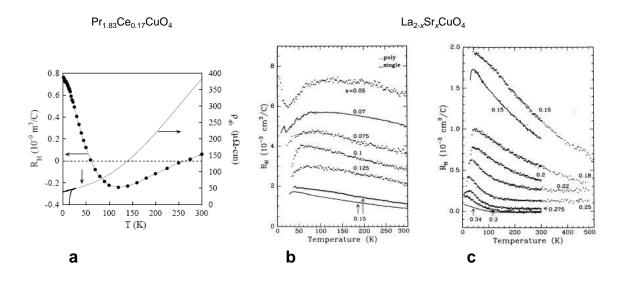
**Table 1.**  $\rho_{ab}(300\text{K})$ , normalized  $\rho_{ab}(300\text{K})$  and  $\rho_c/\rho_{ab}(T_c)$  values for some optimally doped cuprates.

not extend down to the lowest temperatures, at least with the same slope. Moreover, Ando *et al.* recently showed that the region of strict T-linearity (in the normal state) is rather narrow, concentrated at or around optimal doping [39]. This confinement of the T-linear resistivity to a narrow composition range near optimal doping is more suggestive of electron correlation effects than strong phonon interactions and is often regarded as a signature of quantum criticality, as demonstrated in the heavy fermion compounds [48].

On the overdoped (OD) side,  $\rho_{ab}(T)$  contains a significant supralinear contribution that can be interpreted either as a sum of two components, one *T*-linear, the other quadratic, or a single power law  $T^n$  where *n* varies smoothly from 1 at optimal doping to 2 at the SC/non-SC boundary on the OD side [45, 49, 50]. At sufficiently high-*T* however,  $\rho_{ab}(T)$  becomes *T*-linear once more. This crossover temperature [50] is marked in Fig. 2 as a coherence temperature  $T_{\rm coh}$ , in line with the suggestion from the ARPES community that the onset of *T*-linear resistivity coincides with the loss of the qp (coherence) peak in the energy dispersion curves [51].

The crossover to purely quadratic  $\rho_{ab}(T)$ , characteristic of a correlated Fermiliquid (FL), is only observed beyond the superconducting dome. In heavily OD, nonsuperconducting La<sub>1.7</sub>Sr<sub>0.3</sub>CuO<sub>4</sub> for example, the low-*T* resistivity in zero-field is found to be purely quadratic up to T = 50K [52]. The dashed line marked  $T_{\rm FL}$  represents this crossover to strictly  $T^2$  resistivity and whilst its nomenclature hints at conventional FL behavior, quantum oscillations, the classic signature of a FL, have never been observed in this region of the phase diagram. Significantly, Mackenzie *et al.* measured  $\rho_{ab}(T)$ of heavily OD Tl2201 down to 0.1K, suppressing  $T_c$  (= 15K) with a large magnetic field, and still found evidence for a finite *T*-linear term coexisting with this  $T^2$  term and surviving into the T = 0 limit [49]. Such behaviour is manifestly non-Fermi-liquid-like.

In marked contrast to what is observed in hole-doped cuprates, doping appears to have little or no effect on the *T*-dependence of  $\rho_{ab}(T)$  in *n*-type cuprates such as  $\Pr_{2-x} \operatorname{Ce}_x \operatorname{CuO}_{4+\delta}$  (PCCO), at least in the intermediate temperature regime (100K  $\leq T \leq 300$ K) [53]. At low temperatures however,  $\rho_{ab}(T)$  becomes highly sensitive to changes in cerium and oxygen content with both metallic and insulating behaviour being reported [54, 55, 56]. As shown in Fig. 3a, a *T*-linear resistivity is also observed



**Figure 3.** a) In-plane resistivity  $\rho_{ab}(T)$  and Hall coefficient  $R_{\rm H}(T)$  data for a slightly overdoped  $\Pr_{1.83}{\rm Ce}_{0.17}{\rm CuO}_4$  thin film. Reprinted with kind permission from [54], figure 4. Copyright 1998 by the American Physical Society. b)  $R_{\rm H}(T)$  for underdoped  ${\rm La}_{2-x}{\rm Sr}_x{\rm CuO}_4$  [57]. c)  $R_{\rm H}(T)$  for overdoped  ${\rm La}_{2-x}{\rm Sr}_x{\rm CuO}_4$  [57]. Reprinted with kind permission from [57], figure 4. Copyright 1994 by the American Physical Society.

in slightly overdoped PCCO between 30K and 40mK [54], reminiscent of what is seen in OD Tl2201 [49]. Finally, a recent doping dependent study revealed that the limiting low-*T* form of  $\rho_{ab}(T)$  could be expressed as  $\rho_{ab}(T) = \rho_0 + AT^\beta$  with  $\beta$  tending to unity at a critical doping level  $x_c = 0.165$ , again suggestive of a quantum critical point near optimal doping [55].

## 4. In-plane Hall coefficient

The in-plane Hall coefficient  $R_{\rm H}$  of hole-doped cuprates varies markedly with both p and T. This behaviour is encapsulated by data on LSCO by Hwang *et al.* [57], which spans the entire (hole-doped) phase diagram from the Mott insulator to the non-superconducting metal. These data are reproduced in Fig. 3b and 3c for UD and OD LSCO respectively [57]. At optimal doping ( $x \sim 0.15$ ),  $R_{\rm H}$  is found to vary approximately as 1/T over a wide temperature range [58], in apparent violation of conventional Fermi-liquid theory.

According to band structure calculations, a 'large' FS containing (1 + x) holes/Cu ion is predicted, centered around the corners of the Brillouin zone as shown in Fig. 1. In the UD region however, the carrier density  $n_{\rm H}$  at low T, estimated from the Drude relation  $R_{\rm H} = 1/n_{\rm H}e$ , approaches the 'chemical' hole concentration x deduced from the formal valence of Cu<sup>2+x</sup> [59, 60, 61]. The observed scaling of  $R_{\rm H}$  with x thus appears to suggest a violation of the Luttinger sum rule and either the presence of 'small' Fermi pockets containing x holes or a series of Fermi arcs with an active (ungapped) arc length proportional to x. At higher doping levels,  $R_{\rm H}$  falls more rapidly (by 2 orders of magnitude for 0.05 < x < 0.25 [59, 60, 61]) possibly reflecting the crossover from a small to a large FS. Finally for x > 0.25,  $R_{\rm H}(T)$  becomes negative at elevated T [57].

Recent results from ARPES [23, 62, 63] support the doping evolution of the FS in LSCO inferred from Hall measurements. At very low x, a weak but well-defined quasiparticle peak appears around the nodal point that forms into an 'arc' whose intensity increases smoothly with increasing x [63] consistent with the variation of the carrier number n. Beyond optimal doping, spectral intensity is strong everywhere on the FS [23] and  $\epsilon_F$  moves below the saddle near ( $\pi$ , 0), leading to a topological shift from a hole-like, to an electron-like FS [62] as shown in Fig. 2.

Despite this apparent consistency between the spectroscopic and transport probes, several outstanding issues remain, in particular the magnitude and sign of  $R_{\rm H}$  at low T. Whilst ARPES suggests that the FS in LSCO is electron-like for  $x \ge 0.18$ ,  $R_{\rm H}(T \rightarrow 0)$ remains positive at all doping levels up to x = 0.34 [57, 64]. Given that they are, for the most part, single band metals, this sign problem is troublesome since at low T, where scattering is dominated by impurities, the mean-free-path  $\ell$  is expected to become independent of momentum **k**. In this so-called isotropic- $\ell$  regime,  $R_{\rm H}$  (0) for a two-dimensional (2D) single-band metal should reflect the sign of the dominant carrier, even if there are electron- and hole-like patches of FS [65], with a magnitude equal to the Drude result 1/ne.

At high T,  $R_{\rm H}$  values in HTC agree roughly with LDA calculations. Thus, there appears to be a crossover from the high-T band-like regime to a low-T anomalous regime. The crossover temperature  $T_{\rm RH}$  systematically increases with decreasing hole concentration [57, 59]. A close correlation has been pointed out between  $T_{\rm RH}$  and the onset temperature of AFM correlations  $T_{\chi}$ , defined as a temperature where the uniform susceptibility starts showing a rapid decrease, thereby implying a possible link between the AFM spin correlations and the unusual behavior of  $R_{\rm H}(T)$  [57, 59]. Recent high temperature measurements of  $R_{\rm H}$  in underdoped LSCO by Ono and Ando [66] however suggest that this strong T-dependence at lower doping levels is in fact evidence for activated behaviour across the charge transfer gap that persists over a wide doping and temperature range [67].

In electron doped cuprates,  $R_{\rm H}(T)$  shows all the hallmarks of a system containing electron- and hole-like carriers [68]. At low doping,  $R_{\rm H}$  is negative and strongly *T*dependent but around optimal doping,  $R_{\rm H}(T)$  changes sign, sometimes more than once, as the temperature is lowered. An example is shown in Fig. 3a for OP PCCO [54]. In this doping region, the Hall resistivity  $\rho_{xy}$  also displays strong non-linearity with magnetic field *B*, and at certain temperatures, can even change sign with increasing *B* [69]. Finally, in the OD regime,  $R_{\rm H}$  becomes positive and only weakly *T*-dependent. This evolution with doping mirrors that of the Fermiology of *n*-type cuprates as deduced from ARPES. At low doping, the Fermi surface is an electron pocket centred around  $(\pi, 0)$ , with a volume proportional to *x*; the other regions in **k**-space being gapped presumably by spin-density-wave formation [70, 71]. Upon further doping, spectral weight eventually appears along the diagonal, giving rise to the two-carrier behaviour. Finally, as one moves beyond optimal doping, the two sets of pockets merge into a large hole-like Fermi surface with a volume  $\sim 1 - x$  [72].

The relevance of the Hall coefficient as a gauge of carrier density and its evolution with temperature, particularly in the hole-doped cuprates, was challenged by the discovery that the inverse Hall angle  $\cot\theta_{\rm H}$  (=  $\rho_{ab}/R_{\rm H}B$ ) had a unique and distinct *T*-dependence of its own [73]. In marked contrast to the *T*-linear resistivity (at optimal doping),  $\cot\theta_{\rm H}(T)$  shows a quadratic *T*-dependence over a remarkably broad temperature range. In OP LSCO, for example,  $\cot\theta_{\rm H}(T) \sim A + BT^2$  between 50 K and 400K [57, 66] whilst  $\rho_{ab} \propto T$  up to 1000K [74]. This implicit 'separation of lifetimes' is a classic hallmark of the cuprates, and has led theorists to develop a number of radical ideas beyond conventional Fermi-liquid theory, some of which will be outlined below.

Finally, whilst the  $T^2$  dependence of  $\cot\theta_{\rm H}$  holds for a wide range of doping in most cuprates, it is not the case for the Bi-based cuprates Bi2212 and Bi2201. In these systems, the power exponent of  $\cot\theta_{\rm H}(T)$  is closer to 1.75 than 2 [75, 76]. Detailed transport studies of both crystalline and thin film samples of Bi2212 and Bi2201 have shown in fact that  $\cot\theta_{\rm H}(T) \sim A + BT^{\alpha}$  with  $\alpha$  steadily decreasing from  $\sim 2$  to  $\sim 1.6-1.7$ as one moves from the UD to the OD regime [75, 76]. This variable power law behavior in  $\cot\theta_{\rm H}(T)$  reveals a high level of complexity in the phenomenology of normal state transport in HTC that has yet to be properly addressed.

### 5. In-plane magnetoresistance

According to Boltzmann transport theory, the orbital transverse magnetoresistance (MR) of a metal  $\Delta \rho / \rho \propto (\omega_c \tau_{tr})^2$  where  $\omega_c$  is the cyclotron frequency and  $\tau_{tr}$  the transport lifetime. If the only effect of a change of temperature or of a change of purity of the metal is to alter  $\tau_{tr}(\mathbf{k})$  to  $\lambda \tau_{tr}(\mathbf{k})$  where  $\lambda$  is not a function of  $\mathbf{k}$ , then  $\Delta \rho / \rho$  is unchanged if B is changed to  $B/\lambda$ . Thus the product  $\Delta \rho \cdot \rho (= \Delta \rho / \rho \cdot \rho^2)$  is independent of  $\tau_{tr}$  and a plot of  $\Delta \rho / \rho$  versus  $(B/\rho)^2$  is expected to fall on a straight line with a slope that is independent of T (provided the carrier concentration remains constant [77]). This relation, known as Kohler's rule, is obeyed in a large number of standard metals, including those with two types of carriers, provided that changes in temperature or purity simply alter  $\tau_{tr}(\mathbf{k})$  by the same factor. In HTC however, conventional Kohler's rule is strongly violated; instead of the data collapsing onto a single curve, there is a marked increase in the slope with decreasing temperature, as illustrated in the left panel of Fig. 4 for UD YBa<sub>2</sub>Cu<sub>3</sub>O<sub>6.6</sub> [78]. Remarkably, this progression continues up to 350K (see inset).

Progress towards understanding this anomalous behavior came in the form of a modified Kohler's rule suggested by Ong and co-workers [78]. They found that the inplane orbital MR  $\Delta \rho_{ab}/\rho_{ab}(T)$  follows the *T*-dependence of  $\tan^2 \theta_{\rm H}$  in both YBCO and LSCO much more closely than  $\rho_{ab}^2$ . The right panel of Fig. 4 shows the temperature dependence of the orbital MR in UD YBCO, OP YBCO and OP LSCO. The solid and dashed lines represent the *T*-dependence of  $\tan^2 \theta_{\rm H}$  for both OP samples. Similar scaling

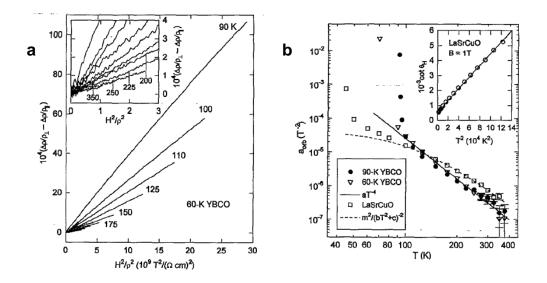


Figure 4. a) Kohler plot for underdoped YBa<sub>2</sub>Cu<sub>3</sub>O<sub>6.6</sub> at intermediate (main) and high (inset) temperatures [78]. Reprinted with kind permission from [78], figure 4. Copyright 1995 by the American Physical Society. b) Temperature dependence of the orbital part of the magnetoresistance in YBa<sub>2</sub>Cu<sub>3</sub>O<sub>6.6</sub>, optimally doped YBa<sub>2</sub>Cu<sub>3</sub>O<sub>7</sub> and La<sub>1.85</sub>Sr<sub>0.15</sub>CuO<sub>4</sub> [78]. The inset shows the inverse Hall angle  $\cot\theta_{\rm H}$  vs  $T^2$  in OP LSCO. Reprinted with kind permission from [78], figure 3. Copyright 1995 by the American Physical Society.

was also reported in OD Tl2201 [79]. Intriguingly, only in OD non-superconducting LSCO is conventional Kohler's scaling seemingly recovered [80].

Finally, in analyzing the normal state orbital MR, one must not overlook contributions to the orbital MR from paraconductivity terms which can influence the in-plane magnetotransport over a wide temperature range in HTC due to their small superconducting coherence length and strong two-dimensionality. In highly anisotropic Bi2212 for example, apparent Kohler's law violation up to 300 K can be attributed almost entirely to superconducting fluctuations [81] whilst in UD YBCO, fluctuation contributions are believed to persist up to temperatures of order  $T^*$  [82]. For a comprehensive review of fluctuation effects in HTC, please refer to Ref.[83].

## 6. The theoretical landscape

The origin of the strong T-dependence of  $R_{\rm H}$  and its large magnitude at low doping have been the subjects of intense debate within the community. In a simple Drude picture, the sharp rise in  $R_{\rm H}(T)$  suggests a loss of carriers with decreasing temperature, due perhaps, to the opening of the pseudogap [77, 84] or proximity to a vHs [85]. From this perspective, the non-monotonic  $R_{\rm H}(T)$  observed in most cuprates at low doping (see, e.g. Fig. 3b) ought only be interpreted as a repopulation of states. This conclusion however is not supported by magnetic susceptibility or specific heat data that show a suppression of low energy states with decreasing temperature [86]. In a conventional metal, a strong T-dependence of  $R_{\rm H}$  can also arise due to multiple band effects. While this is evident in the electron-doped cuprates [54] and other multiple band quasi-2D metals such as Sr<sub>2</sub>RuO<sub>4</sub> [87], it is unlikely to be applicable to the majority of hole-doped cuprates where the transport is dominated by a single band.

Attempts to explain the anomalous behavior of  $\rho_{ab}(T)$  and  $R_{\rm H}(T)$  in cuprates within a FL scenario have thus centered around the assumption of a (single) transport scattering rate whose magnitude varies around the in-plane FS. In-plane anisotropy in  $1/\tau_{tr}$  has been attributed to anisotropic e-e (Umklapp) scattering [88] as well as to coupling to a singular bosonic mode; be it spin fluctuations [89, 90], charge fluctuations [91], dwave superconducting fluctuations [92] or more recently, Pomeranchuk fluctuations [93]. Generating a clear 'separation of lifetimes' within such single lifetime scenarios however has proved very difficult, requiring as it does a very subtle balancing act between different regions in k-space with distinct T-dependencies. In the 'cold spots' model of Ioffe and Millis for example, the phenomenological scattering rate contains two terms, an isotropic FL scattering rate  $1/\tau_{\rm FL} \sim T^2$  and a T-independent scattering rate  $1/\tau_0$  that is large everywhere except the nodal directions [92]. Whilst this model correctly explains the T-linear resistivity and quadratic Hall angle, the anisotropy required to separate the transport and Hall lifetimes gives rise to an orbital MR that is one order of magnitude too large and has a much stronger T-dependence than is observed. These discrepancies can be resolved by the introduction of a 'shunt' scattering rate maximum  $\Gamma_{\rm max}$  which acts to reduce the overall effective anisotropy [88]. A modified Kohler's rule of the correct magnitude is then reproduced but again its success relies heavily on a subtle balancing of anisotropies in the elastic and inelastic channels.

Given this reliance on detail, other more exotic models, based on non-FL physics, have gained prominence within the community; most notably the two-lifetime picture of Anderson [94] and the Marginal Fermi-liquid (MFL) phenomenology of Varma and co-workers [95]. In the two-lifetime approach, scattering processes involving momentum transfer perpendicular and parallel to the FS are governed by independent transport and Hall scattering rates  $1/\tau_{tr} (\propto T)$  and  $1/\tau_{\rm H} (\propto T^2)$ . In conventional FL's of course,  $\tau_{tr}$ is equal to  $\tau_{\rm H}$ . Allowing  $\tau_{\rm H}$  to be independent of  $\tau_{tr}$ , the inverse Hall angle can now be written as  $\cot\theta_{\rm H} = \sigma_{xx}/\sigma_{xy} \propto 1/\tau_{\rm H}$ . Thus the different behavior of  $\rho_{ab}(T)$  and  $\cot\theta_{\rm H}(T)$ reflects the different T dependencies of  $1/\tau_{tr}$  and  $1/\tau_{\rm H}$ . The enhancement of  $R_{\rm H}$  then comes from the fact that  $\tau_{\rm H}$  becomes larger than  $\tau_{tr}$  at low T. This model received strong support from Hall measurements on Zn-doped YBCO that showed  $\cot\theta_{\rm H} = A + BT^2$  to be robust to Zn doping with B remaining constant and A increasing in proportion to the Zn concentration [73], suggesting that the  $T^2$  (inverse) Hall angle is a well defined fundamental quantity representing  $1/\tau_{\rm H}$ . Later measurements on Co-doped YBCO [89] together with MR measurements on YBCO and LSCO [78] appeared to affirm the robustness of  $1/\tau_{\rm H}$ . In particular, the T-dependence of the MR could be quantitatively explained by modifying Kohler's rule such that  $\rho_{ab}/\rho_{ab} \propto (\omega_c \tau_{\rm H})^2 \propto 1/(A+BT^2)^2$  and consequently  $(\rho_{ab}/\rho_{ab})/\tan^2\theta_{\rm H}$  became a constant.

Whilst the two lifetime model of Anderson and co-workers has been successful

in reproducing the experimental situation in OP cuprates, it does not appear to be consistent with ARPES results and is yet to explain the evolution of the transport phenomena across the full HTC phase diagram. The MFL hypothesis argues that optimum  $T_c$  lies in proximity to a quantum critical point and as a result, qp weight vanishes logarithmically at the FS with the corresponding imaginary part of the self-energy governed simply by the temperature scale [95]. In contrast to the twolifetime picture, MFL theory assumes a single T-linear scattering rate but introduces an unconventional expansion in the magnetotransport response. The Hall angle, for example, is given by the square of the transport lifetime [96], an idea that has received empirical support from infrared optical Hall angle studies [97]. In order to account for the observed magnetotransport behavior in cuprates, Varma and Abrahams introduced anisotropy into their MFL phenomenology via the *elastic* (impurity) scattering rate by assuming small angle scattering off impurities located away from the  $CuO_2$  plane [96]. Whilst this hypothesis seems consistent with certain ARPES measurements [98] and transport measurements [99] (see below), the legitimacy of the expansion in small scattering angle used in Ref. [96] has been subsequently challenged [100, 101]. In particular, it has been argued that the conditions that lead to a separation in lifetimes do not reproduce the violation of Kohler's rule [101]. Moreover, although the predictions of MFL theory appear compatible with the empirical situation in OP cuprates, their applicability to the rest of the cuprate phase diagram is less evident. In particular, the gradual convergence of the T-dependencies of  $\rho_{ab}(T)$  and  $\cot\theta_{\rm H}(T)$  in OD cuprates sits uncomfortably with the idea of  $\tau_{\rm H}$  scaling with the square of the transport lifetime.

Thus, at the time of writing, none of the leading proposals appear to stand up to close scrutiny with the full complement of experimental data. It appears there is still some way to go before a coherent theoretical description of transport in HTC can emerge and if the truth be told, little progress has been made over the last few years. On the experimental side however, there may been a number of recent investigations that could ultimately lead to major advances in our comprehension of the origin of the anomalous transport properties and of the character of the qp scattering, both as a function of momentum and energy. In the following sections, I summarize these results, starting with evidence for anisotropic scattering, and discuss the impact of such findings on our interpretation of the dc normal state transport.

# 7. Anisotropic quasiparticle scattering

Evidence for *T*-dependent basal-plane anisotropy in the transport scattering rate in HTC first came from studies of the angle-dependent interlayer magnetoresistance  $\Delta \rho_c / \rho_c$  in OD Tl2201 [79]. On rotating the magnetic field *B* within the basal plane,  $\Delta \rho_c / \rho_c$  was found to exhibit four-fold anisotropy with an amplitude that scaled as  $B^4$  in accordance with Boltzmann transport analysis for an anisotropic quasi-2D FS. The ratio of the amplitude of these four-fold oscillations to the size of the higher order  $B^4$  term in the isotropic MR showed a significant *T*-dependence that corresponded to an *increasing*  anisotropy of the in-plane scattering rate (or more precisely,  $1/\ell$ ) with increasing T, whilst the sign of the four-fold term indicated that the most intense scattering occurred near the saddles.

Subsequent ARPES measurements have revealed more information about the nature of the electronic states at different loci on the 2D FS and the corresponding self-energy corrections  $\Sigma = \text{Re}\Sigma + \text{Im}\Sigma$  [102]. Whilst there remains some controversy regarding the precise energy, momentum and doping dependence of the self-energy, it is now well established that basal plane anisotropy in the 'single-particle' scattering rate Im $\Sigma$  does exist, with ill-defined qp lineshapes (in the normal state) at the so-called 'anti-nodal' points near ( $\pi$ , 0) co-existing with sharper qp peaks along ( $\pi$ ,  $\pi$ ).

Unfortunately, analysis of the energy dependence of Im $\Sigma$  is often complicated by the onset of superconductivity, particularly since the reduction in scattering below  $T_c$ occurs not only in the inelastic, but also in the elastic channel, giving rise to additional energy-dependent terms in the self-energy [103]. For this reason, I consider here only data reported in the normal state ( $T > T_c$ ) or for energies  $\omega > \Delta$ , the maximum superconducting gap value. One further advantage of focusing on the normal state is that any kink features between 50 and 100 meV, that tend to complicate the energy dependence of Im $\Sigma$ , are relatively weak there.

Early measurements on OP Bi2212 showed evidence for MFL behaviour of the normal state ARPES lineshape along the nodal direction with Im $\Sigma \propto \omega$  [104]. More recent data however appear to suggest a dominant contribution to Im $\Sigma$  that is quadratic in  $|\omega|$  at low energies [105, 106], crossing over to a  $\omega$ -linear dependence only above 50 -100 meV. As one moves into the OD region, Im $\Sigma$  along  $(\pi, \pi)$  becomes purely quadratic (at least up to 100 meV) [105]. Away from the nodes, it has proved difficult to determine the precise form of Im $\Sigma(\omega)$  since the lineshapes are invariably broad and the qp states incoherent, due presumably to a strong dressing or scattering of the charge carriers in this region in **k**-space [107, 108, 109]. Kaminski *et al.* showed in fact that the qp states near  $(\pi, 0)$  become incoherent above a certain doping-dependent temperature which coincides with the onset of *T*-linear resistivity and is labelled  $T_{\rm coh}$  in Fig. 2 [51]. Along the nodes meanwhile, the qp states appear to remain coherent to much higher temperatures [106]. Finally, by carefully scanning the intermediate regions along the FS, Chang *et al.* have recently uncovered a strong, highly anisotropic  $\omega$ -linear contribution in OP LSCO that becomes negligible as one approaches  $(\pi, \pi)$  [110].

Extrapolating back to zero energy or to zero temperature, we find evidence for significant anisotropy in the single-particle *elastic* scattering rate or inverse mean-free-path (as determined by the width of the momentum distribution curve) in Bi2212 [98], Bi2201 [111] and LSCO [112, 110]. In all cases, the maximum is located near the saddles where the density of states is largest, consistent with the picture of Abrahams and Varma for small-angle scattering off out-of-plane impurities [96, 113].

Given this mounting evidence for anisotropic single-particle lifetimes in HTC, let us now turn to consider the transport scattering rate  $1/\tau_{\rm tr}$ . In a 2D metal with an anisotropic  $\ell(\mathbf{k})$ , Ong showed that  $\sigma_{xy}$  is determined by the area (curl) swept out by

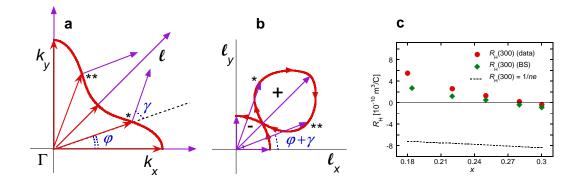


Figure 5. (a) Section of 2D Fermi surface with pronounced negative curvature. The purple (red) arrows indicate the direction and length of  $\ell(\varphi)$  ( $k_F(\varphi)$ ), as explained in the text. b) Polar plot of  $\ell(\varphi + \gamma)$ . The red arrows indicate the circulation of each loop and the -/+ signs indicate the corresponding sign of  $\sigma_{xy}$ . The resultant  $\sigma_{xy}$  is determined by the difference in the areas of the two counter-rotating loops (×4) [65]. c) Measured (red circles, [57]) and band-derived (green diamonds)  $R_{\rm H}(300)$  values in overdoped LSCO compared to the Drude value 1/ne (dashed line).

 $\ell(\mathbf{k})$  as it is traced around the FS [65]. (Ong referred to this as the 'Stokes area'). Thus, anisotropy in  $\ell(\mathbf{k})$ , in addition to the local FS curvature, plays a fundamental role in determining both the magnitude and sign of the Hall voltage in 2D metals. Accordingly,  $\cot\theta_{\rm H}(T)$  will be dominated by those regions of the FS where the curvature is greatest and/or where the qp mean-free-path is longest.

The Ong construction is illustrated schematically in Fig. 5. The solid red line in Fig. 5a represents a 2D-projected FS, similar to that shown in Fig. 1b for OD LSCO but with exaggerated negative curvature. This FS geometry gives rise to alternating sectors on the FS that have electron- and hole-like character. The purple arrows indicate the direction and length of the  $\ell$ -vector for selected points on the FS. The angles between  $\ell$  and **k** and between **k** and the  $k_x$  axis are labelled  $\gamma$  and  $\varphi$  respectively. As **k** moves along the FS away from the  $k_x$  axis,  $\varphi$  and  $\gamma$  increase in the same sense. At a particular **k**-point, marked by  $*, \kappa = d\gamma/d\varphi$  changes sign and remains negative until  $\varphi$  reaches \*\*. At  $\varphi = \pi/2$ ,  $\gamma$  is once again equal to zero. Were  $\ell(\mathbf{k})$  to be isotropic, the corresponding ' $\ell$ -curve' would be a circle and  $R_{\rm H}$  would be determined simply by the FS area with a sign that reflects its location in the Brillouin zone. If  $\ell$  is anisotropic however, as shown in Fig. 5b, loops of different circulation will appear in the  $\ell_x$ - $\ell_y$  plane. Ong demonstrated that  $\sigma_{xy}$  will then be determined by the sum of the areas enclosed by the primary (negative) and secondary (positive contribution to  $\sigma_{xy}$ ) loops. In the simulation shown in Fig. 5b, the secondary loops have the largest area and so  $R_{\rm H}$  is of opposite sign.

In OD LSCO ( $x \ge 0.18$ ), the FS encircles the  $\Gamma$  point in the Brillouin zone (see Fig. 1b) and has similar, if less pronounced, negative curvature to that shown in Fig. 5a [23]. The dashed line in Fig. 5c represents  $R_{\rm H}$  calculated using the Luttinger sum rule

and the isotropic- $\ell$  approximation, whilst the red circles are experimental  $R_{\rm H}$  values at T = 300 K for different Sr contents [57]. For all but the highest doping level,  $R_{\rm H}(300)$  is found to be of opposite sign to the expected Drude result with a magnitude that is significantly smaller than 1/ne. At high temperatures, where scattering is sufficiently intense, one expects  $\tau_{tr}$  to be isotropic within the plane. In the absence of any experimental evidence for FS reconstruction in OD LSCO [23], interpretation of these marked discrepancies in  $R_{\rm H}(300)$  within a band picture must therefore imply strong in-plane anisotropy in the Fermi velocity  $v_F(\varphi)$ . As it happens, this is precisely what is observed experimentally. For x = 0.30, for example,  $v_F$  near the saddle points is 3-4 times smaller than along the nodal directions [112]. This anisotropy, coupled with the FS curvature, accounts almost entirely for the deviation of  $R_{\rm H}$  at T = 300 K from its isotropic- $\ell$  limit, as indicated by the green triangles in Fig. 5c [99]. As x decreases, the FS retreats towards the vHs, causing the band anisotropy to grow and correspondingly,  $R_{\rm H}(300)$  to deviate even further from the isotropic- $\ell$  limit until eventually the vHs is crossed around x = 0.18 [112].

Whilst band anisotropy can appear to account for the anomalous  $R_{\rm H}$  values at T = 300K, it cannot explain the T-dependence. For all  $x \ge 0.18$ ,  $R_{\rm H}(T)$  is seen to become increasingly *more* positive with decreasing temperature (see Fig. 3c), implying that anisotropy in  $\ell(\mathbf{k})$  becomes even more pronounced as one approaches the elastic limit. In order to account for this anomalous T dependence, additional anisotropy in the *elastic* scattering rate  $\Gamma_0(\varphi)$ , presumably due to static impurities, is required. In the isostructural ruthenate compound  $Sr_2RuO_4$ , the isotropic- $\ell$  approximation is found to be obeyed at low T [87]. La doping for Sr introduces disorder between the RuO<sub>2</sub> planes, and whilst it has a negligible effect on the de Haas-van Alphen frequencies (and hence the FS volume), it induces both a magnitude and a sign change in the zero-temperature Hall coefficient  $R_{\rm H}(0)$  [114]. As alluded to earlier, anisotropy in  $\Gamma_0(\varphi)$  can arise due to small-angle scattering off dopant impurities located between the conducting planes [96]. If d is the characteristic distance of such dopants from a plane, the electron scattering will involve only small momentum transfers  $\delta k \leq d^{-1}$ . Then,  $\Gamma_0(\varphi)$  is proportional to  $\delta k$  and the local density of states, i.e. to  $1/v_F(\varphi)$ . A predominance of forward impurity scattering in cuprates has also been invoked to explain the weak suppression of  $T_c$ with disorder [115], and the energy and T-dependence of the single-particle scattering rate Im $\Sigma$  below  $T_c$  [103]. By introducing anisotropy of this form in  $\Gamma_0(\varphi)$ , the full T-dependence of  $R_{\rm H}(T)$  in OD LSCO can then be qualitatively and quantitatively explained [99].

In addition to anisotropy in the elastic scattering channel, recent polar ADMR measurements in OD Tl2201 have revealed anisotropy of a similar symmetry and form in the *inelastic* scattering [17]. By incorporating basal-plane anisotropy in  $\omega_c \tau$  into the ADMR analysis, Abdel-Jawad *et al.* were able to extract from the full *T*- and *k*dependence of  $\ell_{ab}$  in heavily OD T2201 ( $T_c = 15$  K) up to 60 K, as shown in Fig. 6. The *T*-dependence of the anisotropy was attributed in full to the scattering rate, and from the resulting fits, the authors were able to conclude that the scattering rate  $\Gamma$ 

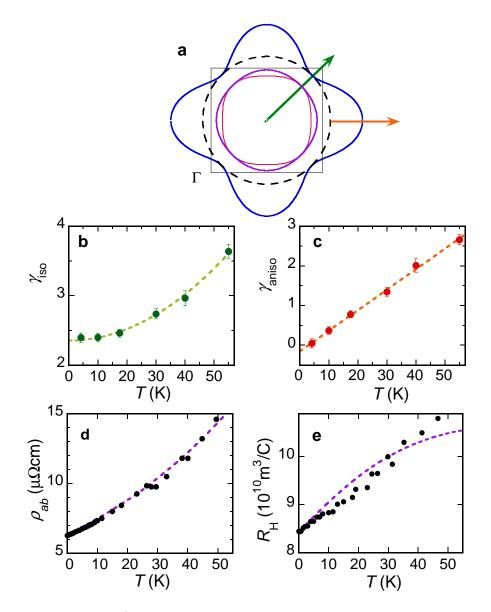


Figure 6. a) Red curve: schematic 2D projection of the FS of overdoped Tl2201. Purple curve: schematic representation of the *d*-wave superconducting gap. Blue curve: geometry of  $(\omega_c \tau)^{-1}(\varphi)$ . Black dashed line: isotropic part of  $(\omega_c \tau)^{-1}(\varphi)$ . b) *T*-dependence of  $\gamma_{iso}$ , i.e. the isotropic component of  $(\omega_c \tau)^{-1}(\varphi)$  and sole contribution along the 'nodal' region indicated by the green arrow in Fig. 6a. The green dashed curve is a fit to  $A + BT^2$ . c) *T*-dependence of  $\gamma_{aniso}$ , i.e. the anisotropic component of  $(\omega_c \tau)^{-1}(\varphi)$  and the additional contribution that is maximal along the 'anti-nodal' direction indicated by the orange arrow in Fig. 6a. The orange dashed curve is a fit to C+DT. d) Black circles:  $\rho_{ab}(T)$  data for overdoped Tl2201 ( $T_c = 15$  K) extracted from Ref. [49]. Purple dashed curve: simulation of  $\rho_{ab}(T)$  from parameters extracted from the ADMR analysis. e) Black circles:  $R_{\rm H}(T)$  data for the same crystal [49]. Purple dashed curve: simulation of  $R_{\rm H}(T)$ . Adapted with permission from Nature Physics **2** 821, figure 2. Copyright 2006 Macmillan Publishers Ltd.

contained two components, an isotropic  $T^2$  scattering rate (presumably due to electronelectron scattering) and an anisotropic *T*-linear component (of unknown origin) that was maximal along  $(\pi, 0)$ . Combining this with the elastic term, the full expression for the 'ideal' scattering rate  $\Gamma_{\text{ideal}}$  in OD cuprates can be written as

$$\Gamma_{\text{ideal}}(T,\varphi) = \Gamma_0(\varphi) + \Gamma_1 \cos^2(2\varphi)T + \Gamma_2 T^2$$
(2)

where  $\Gamma_0(\varphi) = \beta/v_F(\varphi)$ , i.e. proportional to the in-plane density of states [96]. Intriguingly, the anisotropic T-linear scattering rate has the same anisotropic form as the  $\omega$ -linear contribution to Im $\Sigma$  recently uncovered in OP LSCO [110]. It is also interesting to note from Fig. 6c that in Tl2201, the elastic scattering rate is almost isotropic, in marked contrast to what is seen in LSCO [112, 110]. This difference can be attributed almost entirely to their individual band structures. In Tl2201,  $v_F(\varphi)$  varies by no more than 40% around the FS [19], consistent with the more rounded FS [26, 116] and its subsequent displacement away from the saddles. This level of anisotropy is one order of magnitude smaller than in LSCO. Moreover, the FS in Tl2201 does not possess negative curvature. Correspondingly, the absolute value of  $R_{\rm H}(0)$  in OD Tl2201 is found to be in reasonable agreement with the isotropic- $\ell$  approximation [49] (see Fig. 6e), whilst in OD LSCO, the combination of negative FS curvature and strong band anisotropy has a significant and highly non-trivial effect on  $R_{\rm H}(0)$ . Similar detailed considerations may also be relevant to recent high-field Hall measurements on thin films of the low- $T_c$ cuprate La-doped Bi2201 where a marked drop in  $R_{\rm H}(0)$  is observed near optimal doping [117]. This discontinuity in the doping dependence of  $R_{\rm H}(0)$  was originally associated with a marked change in the FS geometry, perhaps due to a quantum phase transition.

Significantly, the form of  $\Gamma_{ideal}(T, \varphi)$  shown in Eqn. (2) can also explain, in a quantitative and self-consistent fashion, the *T*-dependencies of  $\rho_{ab}(T)$  and  $R_{\rm H}(T)$  in Tl2201 over the same temperature range as the ADMR measurements and in particular, the persistence of a strong *T*-linear component in  $\rho_{ab}(T)$  to low *T* reproduced in Fig. 6d [49]. Moreover, as *T* increases, the growth in anisotropy in  $\Gamma(T, \varphi)$  is sufficient to explain the rise in  $R_{\rm H}(T)$ , as shown in Fig. 6e. Again, in heavily OD LSCO, the opposite trend seems to occur; the anisotropy starts high then gradually gets washed out with increasing temperature.

Corroborating evidence for strong basal-plane anisotropy in the *transport* scattering rate (with different *T*-dependencies) comes from Raman measurements [16]. Along the nodal direction ( $B_{2g}$  symmetry), the qp scattering rate is relatively small at all doping levels and shows metallic behaviour at all temperatures. Around ( $\pi$ , 0) ( $B_{1g}$  symmetry) however, the Raman spectra are highly doping-dependent and in Bi2212, can even show non-metallic behaviour below p = 0.15 [16]. The ratio of the anti-nodal to nodal scattering rates  $\Gamma(\pi, 0)/\Gamma(\pi, \pi)$  and their doping dependence, as inferred from ARPES [2, 116, 120], Raman [16, 118] and transport measurements [18, 88], are compared in Fig. 7. Whilst all three probes show a similar trend, namely an overall decline in the strength of the anisotropy with doping, there are some key differences. According to ARPES for example, the nodal/antinodal quasiparticle anisotropy is seen to vanish

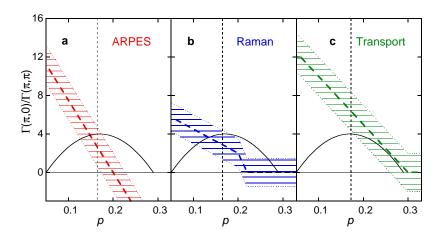


Figure 7. Schematic doping evolution of the basal plane anisotropy of the scattering rate, defined as  $\Gamma(\pi, 0)/\Gamma(\pi, \pi)$ , in high- $T_c$  cuprates as revealed by a) ARPES, b) Raman and c) ADMR. The black solid line represents the superconducting dome whilst the thin dashed line indicates optimal doping.

[119, 120] or even reverse its sign [2, 116] before superconductivity is suppressed on the OD side, whilst in Raman, the anisotropy collapses abruptly around  $p \sim 0.20$  [16, 118]. By contrast, ADMR analysis on Tl2201 has revealed that the strength of the anisotropic scattering scales linearly with  $T_c$ , appearing to extrapolate to zero at the doping level where superconductivity vanishes [18]. The origin of these discrepancies is not clear at the time of writing. We note however that in Tl2201 ( $T_c \sim 30$ K), the scattering rate deduced from ADMR [18, 79] is more than one order of magnitude smaller than the corresponding rate derived from ARPES [116], suggesting that the transport and quasiparticle lifetimes are in fact distinct.

But what of the inverse Hall angle? According to the Ong construction,  $\cot\theta_{\rm H}(T)$ is largely determined by the behaviour of the longest-lived quasiparticles which in holedoped cuprates are the nodal quasiparticles near  $(\pi, \pi)$ . As shown in Fig. 6b, the nodal scattering rate is strictly quadratic in temperature [17]. Provided the anisotropy is sufficiently large, this nodal scattering will dominate the Hall conductivity and account for the  $A + BT^2$  form of  $\cot\theta_{\rm H}(T)$ . Given that  ${\rm Im}\Sigma \propto \omega^2$  along the nodes [105, 106], this form of scattering appears to be purely electronic in origin. Whilst the broad energy range over which this quadratic dependence persists may appear anomalous, similar behaviour is observed in other correlated oxides such as  ${\rm Sr}_2{\rm RuO}_4$  [121],  ${\rm Sr}_2{\rm RhO}_4$ [122] and  ${\rm PrBa}_2{\rm Cu}_4{\rm O}_8$  [123]. Finally, the reduction in the strength of the anisotropic scattering with doping, highlighted in Fig. 7, can offer an explanation for the softening of the exponent  $\alpha$  in the *T*-dependence of  $\cot\theta_{\rm H}(T)$  (=  $A + BT^{\alpha}$ ) in both Bi2201 and Bi2212 (from 2 to 1.65) as one moves across the phase diagram [75, 76]; as the anisotropy in  $\ell(\mathbf{k})$  is reduced, regions of the FS away from the nodes, where  $\ell(\mathbf{k})$  is larger and the *T*-dependence is weaker than  $T^2$ , begin to contribute to  $\sigma_{xy}$  and thus to  $\cot\theta_{\rm H}(T)$  [88].

#### 8. Scattering rate saturation

In recent years, the energy scale over which the qp excitation spectrum can be probed by optical and photoemission spectroscopies has increased markedly, allowing access to the full spectral response up to the bare (or renormalized) bandwidth W. One striking feature of the high energy response has been the tendency of the single-particle or particle-particle scattering rate towards saturation. Such behaviour is exemplified by recent state-of-the-art optical reflectivity data on OP Bi<sub>2</sub>Sr<sub>2</sub>Ca<sub>0.92</sub>Y<sub>0.08</sub>Cu<sub>2</sub>O<sub>8</sub> (Y-Bi2212) [14], analysed using an 'extended' or 'generalized' Drude model that assumes a single Drude component for  $\omega < W$  but with a scattering rate  $\Gamma(T, \omega)$  and coupling constant  $\lambda(T, \omega)$  that are frequency-dependent.

As shown in Fig. 8a,  $\Gamma(T, \omega)$  initially grows linearly with frequency but above  $3000 \text{ cm}^{-1}$ , it starts to deviate from linearity, tending to a constant value  $\Gamma_{\text{max}} \sim 4000 \text{ cm}^{-1}$  (~ 0.5 eV). At first sight, such 'saturation' in  $\Gamma(T, \omega)$  appears suggestive of strong coupling to bosons, though the high frequency at which saturation sets in (~ 4000 cm<sup>-1</sup>) implies that these are not phonons [124]. Norman and Chubukov [125] recently argued that a model based on coupling to a broad spectrum of spin fluctuations, extending out to 0.3 eV, captures most of the essential features of the data in Ref. [14], although a gapped MFL model was also found to work reasonably well. Similarly, Hwang *et al.* extracted Eliashberg-type functions from optical conductivity data on UD YBCO [126] and OP LSCO [127] and showed them to be consistent with the spectrum of spin fluctuations obtained independently from INS measurements [128, 129]. In each case however, neglect of the basal-plane anisotropy in  $\Gamma(T, \omega)$  in the modelling may have compromised the analysis significantly [130].

One aspect of the data in Fig. 8a that is at odds with the standard picture of electron-boson coupling is its T-dependence. According to the original Allen formalism [124, 131], saturation of  $\Gamma(\omega)$  sets in at progressively higher frequencies as T is raised, more so still if the bosonic response were to broaden and shift to higher frequencies, as is expected if the strongest coupling is to antiferromagnetic spin fluctuations [127]. The data do *not* show this tendency; if anything,  $\Gamma(\omega)$  saturates at a *lower* frequency as T increases. This counter trend in  $\Gamma(T, \omega)$  is seen particularly clearly in the optical response of UD Ca<sub>2-x</sub>Na<sub>x</sub>CuO<sub>2</sub>Cl<sub>2</sub> [132]. Hwang *et al.* proposed a way around this problem by combining their Eliashberg-type analysis with an frequency-dependent density of states that served to mimic the pseudogap in UD YBCO [126] though yet again, no account was made of its angular dependence.

Saturation is also seen in the single-particle scattering rate Im $\Sigma$ , an example of which is shown in Fig. 8b for OD Bi2201 [5]. As with the optical scattering rate, saturation does not set in until extremely high energies, of order 0.5 eV (4000 cm<sup>-1</sup>), and attains values of order 1 eV (~ W) that suggests the development of incoherent excitations [5]. Similar observations have now been reported for OP Bi2212 [6] and OP LSCO [8] . Notably in OP LSCO, Im $\Sigma(\omega)$  appears to saturate at different points on the FS at different energies, in line with the strong basal-plane anisotropy in Im $\Sigma(\omega, \varphi)$ 

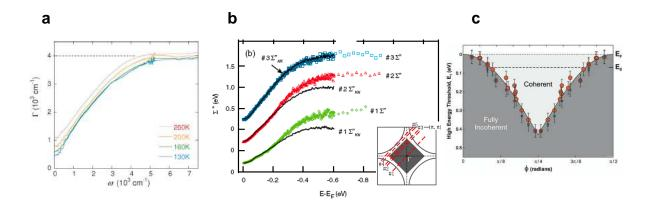


Figure 8. Scattering rate of a) OP Bi2212 [14] and b) OD Bi2201 [5] determined by optical conductivity and ARPES measurements respectively. In a), the different coloured curves represent  $\Gamma(\omega)$  determined for several temperatures using an extended Drude analysis of reflectivity data. The dashed line is the saturation value of  $\Gamma(\omega)$ . Reprinted with kind permission from [130], figure 1. Copyright 2006 by the American Physical Society In b), the diamonds, triangles and squares represent Im $\Sigma(\omega)$  for different cuts across the in-plane Fermi surface (shown as dashed red lines in the inset) determined from the widths of the momentum distribution curves. The solid lines labelled  $\Sigma''_{KK}$  are equivalent curves derived from Kramers-Kronig transformation of Re $\Sigma(\omega)$ . Reprinted with kind permission from [5], figure 4b. Copyright 2007 by the American Physical Society. c) Onset of saturation as a function of azimuthal angle in OP LSCO. 0 and  $\pi/2$  refer to those regions closest to the saddle points [8]. Reprinted with kind permission from [8], figure 3. Copyright 2007 by the American Physical Society.

[8, 110]. As shown in Fig. 8c,  $\text{Im}\Sigma(\omega)$  near  $(\pi, 0)$  is found to saturate close to the Fermi level, whilst along the nodes, coherence survives up to 0.4 eV. This is reminiscent of the evolution of Im $\Sigma$  with temperature in Bi2212 where anti-nodal states become incoherent above  $T_c$  [51], whilst those along the diagonals remain coherent up to much higher temperatures [105, 106].

An alternative way to interpret this coherent/incoherent crossover and the onset of saturation in  $\Gamma(\omega)$  is to invoke the Mott-Ioffe-Regel (MIR) limit for coherent charge propagation. The MIR criterion states that the electron mean-free-path  $\ell$  has a lower limit of order the interatomic spacing a (or to put it another way,  $\Gamma$  can never exceed the bare bandwidth W). Beyond that point, the concept of carrier velocity is lost and all coherent quasiparticle motion vanishes. Such a threshold is seen, for example, in metals exhibiting resistivity saturation, where the saturation value is found to be consistent with  $\ell = a$  [133, 134]. For Y-Bi2212, one can estimate  $\Gamma_{\text{max}} = \langle v_F \rangle / a \sim$  $4500 \text{ cm}^{-1}$  using parameters independently extracted from both optics [14] and ARPES [135]. Comparison with Fig. 8a suggests that the saturation value of  $\Gamma(T, \omega)$  is indeed comparable with the MIR limit as defined.

Puzzlingly, saturation in  $\Gamma(\omega)$  at or near the MIR limit does not appear to be manifest in the dc transport properties where, in OP LSCO for example,  $\rho_{ab}(T)$  grows approximately linearly with T up to 1000 K reaching values of the order 1 - 10 m $\Omega$ cm

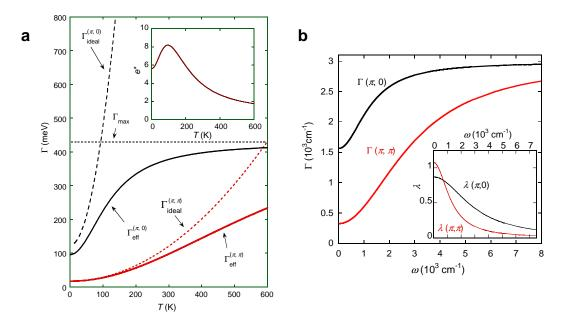


Figure 9. Left panel: *T*-dependence of the ideal and effective scattering rates for  $(\pi, 0)$  and  $(\pi, \pi)$  for OP Tl2201. Inset: *T*-dependence of the effective anisotropy  $e^* = \Gamma_{\text{eff}}^{(\pi,0)}/\Gamma_{\text{eff}}^{(\pi,\pi)}$  - 1 for the same parameterization. Adapted from [88]. Copyright 2003 by Springer. Right panel:  $\Gamma_{\text{eff}}(\omega)$  along  $(\pi, \pi)$  (red) and  $(\pi, 0)$  (black) at T = 200K for OP Y-Bi2212. Inset: Corresponding  $\lambda_{\text{eff}}(\omega)$  for the same two orientations, obtained via the appropriate Kramers-Kronig transformation. Reprinted with kind permission from [130], figure 2. Copyright 2006 by the American Physical Society.

that correspond to  $\ell \ll a$  [74]. Detailed analysis of optical conductivity data in cuprates and in other so-called 'bad metals' however has shown that as the MIR limit is attained, loss of coherence is identified by a suppression of low-frequency spectral weight and the development of a non-Drude optical response [134]. The lost weight is transferred to energies  $\omega > W$  (~ 1 eV) and the optical sum-rule is only fulfilled at much higher energies of 2 - 3 eV [136, 137]. This collapse of the zero-frequency collective mode implies that continuation of the positive slope of  $\rho_{ab}(T)$  well into the incoherent regime has nothing to do with an unbounded escalation of the scattering rate. It also brings into question association of saturation in  $\Gamma(\omega)$  with bosonic mode coupling, since there one might expect the scattering rate to continue to grow and the Drude response continue to broaden. This is not what is observed.

So how does saturation in  $\Gamma(\omega)$  at high energies impact on the dc transport properties? In metals that exhibit resistivity saturation, the form of the resistivity is extremely well captured by the so-called 'parallel-resistor' model [138],  $1/\rho(T) =$  $1/\rho_{\text{ideal}}(T) + 1/\rho_{\text{max}}$ , where  $\rho_{\text{ideal}}$  is the ideal resistivity (i.e. in the absence of saturation, typically the Bloch-Grüneisen resistivity) that is shunted by a large saturation resistivity  $\rho_{\text{max}}$  corresponding to  $\ell = a$ . Whilst the origin of this behaviour is still not understood, one can readily assume that the parallel-resistor form of the resistivity in such metals reflects that of the scattering rate which one can easily modify to include anisotropy [88] by defining an 'effective' scattering rate  $\Gamma_{\rm eff}$  as

$$1/\Gamma_{\rm eff}(T,\varphi) = 1/\Gamma_{\rm ideal}(T,\varphi) + 1/\Gamma_{\rm max}$$
(3)

Note that this formula implies scattering rates adding in parallel rather than different conduction channels. Use of Eqn. (3) acknowledges that the MIR limit is manifest at all temperatures and, by extension, all energies below the bandwidth, hence its potential impact on the dc transport. In optimally and overdoped HTC,  $1/\Gamma_{\text{ideal}}(T,\varphi)$ is given by Eqn. (2). A schematic demonstration of the role of Eqn. (3) is shown in Fig. 9a where the T-dependencies of  $\Gamma_{\rm eff}(T,\varphi)$  for the two key momentum directions  $(\pi, 0)$  and  $(\pi, \pi)$  are plotted. For illustrative purposes,  $\Gamma_1 = 0$  and the anisotropy parameters used in this simulation are those applied originally to OP Tl2201 to produce a T-linear resistivity, an inverse Hall angle  $\cot \theta_{\rm H} \sim A + BT^2$  and a modified Kohler's rule of the correct magnitude [88]. Along  $(\pi, 0)$ ,  $\Gamma_{\text{ideal}}(T)$  reaches  $\Gamma_{\text{max}}$  at  $T_c \sim 90$  K, at which point, the anti-nodal quasi-particles start to lose coherence. Due to the presence of the 'shunt'  $\Gamma_{\text{max}}$ , however,  $\Gamma_{\text{eff}}(T)$  is always smaller than  $\Gamma_{\text{ideal}}(T)$  and approaches saturation much more gradually. For the quasi-particles at  $(\pi, \pi)$  on the other hand,  $\Gamma_{\text{ideal}}(T)$  reaches  $\Gamma_{\text{max}}$  at a much higher temperature ( $T \sim 600$ K). Hence, at the nodal points, well-defined coherent quasi-particles exist at all relevant temperatures. Note that  $\Gamma_{\text{eff}}(T)$  at  $(\pi, \pi)$  is quasi-linear over a wide temperature range. Within this model, the onset of T-linear resistivity above  $T_{\rm coh}$  (see Fig. 2) coincides with the temperature at which  $\Gamma_{\text{ideal}}^{(\pi,0)}$  exceeds  $\Gamma_{\text{max}}$ , in excellent agreement with what has been inferred from ARPES measurements on OP Bi2212 [51, 105, 106].

Correspondingly, the 'effective' anisotropy factor  $e^* (= \Gamma_{\text{eff}}^{(\pi,0)} / \Gamma_{\text{eff}}^{(\pi,\pi)} - 1)$  also reaches a maximum value at this temperature (see inset to Fig. 9a). The overall effect is a transport scattering rate  $\Gamma_{\text{eff}}(T,\varphi)$  whose anisotropy initially grows with increasing Tbut then gradually becomes more isotropic at higher temperatures as the scattering rate at different regions of the FS tends towards saturation. In this way, the T-dependence of  $e^*(T)$  (Fig. 9a) mimics that of the Hall coefficient  $R_{\text{H}}(T)$  in HTC; another example of saturation playing a key role in a dc transport property. Finally, with increasing doping (away from optimal doping), the relative anisotropy decreases gradually to zero (Fig. 7) as one approaches the non-superconducting normal metallic region [18, 88, 139], leading to a lessening of the T-dependence of  $R_{\text{H}}(T)$  as observed experimentally [140].

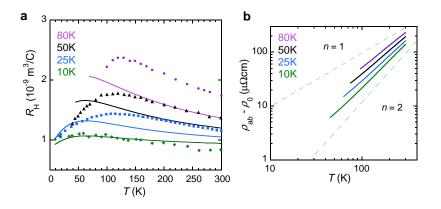
It is relatively straightforward to extend this idea into the frequency domain [130]. Fig. 9b shows the evaluated frequency-dependent scattering rate  $\Gamma_{\text{eff}}(\omega)$  along  $(\pi, \pi)$ (red line) and  $(\pi, 0)$  (black line) used to fit the optical conductivity data on Y-Bi2212 at T = 200K [14]. The inset shows the corresponding mass enhancement factors  $\lambda_{\text{eff}}(\omega)$ obtained via the appropriate Kramers-Kronig transformation. (Again for simplicity,  $\Gamma_1 = 0$  here). The anisotropy in  $\lambda_{\text{eff}}$  is considerably weaker than in  $\Gamma_{\text{eff}}$ , highlighting the surprisingly large effect of saturation on the mass enhancement, even at the dc limit. Indeed, suppression of  $\lambda(0)$ , the zero-frequency coupling constant, becomes stronger as  $\Gamma_{\text{ideal}}(\omega = 0)$  approaches  $\Gamma_{\text{max}}$  [141]; a feature that may help to explain why mass enhancement in HTC does not diverge near the Mott transition. As described above, this dichotomy in the nodal and anti-nodal qp states has been intimated by a variety of different experiments, including ARPES [8, 51, 106], Raman [118], Hall effect [142] and even STM [3]. Whilst it appears difficult to differentiate between total incoherence (suppression of spectral weight) and saturation of the scattering rate at the MIR limit, the inclusion of a maximal scattering rate in the analysis appears particularly instructive and phenomenologically at least, it can help to explain a wide range of physical observables. Its overall effect is to reduce the anisotropy between the nodal and anti-nodal states, thereby masking to some extent the intrinsic anisotropy created by whatever physical process is responsible. Moreover, by invoking the 'parallel-resistor' model, the saturation of the T- or  $\omega$ -dependent scattering rate at the MIR limit is seen to influence the transport behavior in cuprates over a very wide energy scale, even down to the dc limit, and to acknowledge its presence may yet turn out to be a key step in the development of a coherent description of the charge dynamics.

#### 9. Discussion and conclusions

In this review article, I have highlighted a number of recent experimental results which shed new light on the cuprate transport problem and have identified those ingredients I believe are necessary for a complete phenomenological description of the anomalous normal state transport properties of optimally doped and overdoped high- $T_c$  cuprates. These ingredients are summarized in Eqn. (1-3) in the main body of the article; namely the tight-binding band structure, basal-plane anisotropy in both the elastic and the inelastic *T*-linear scattering channels, an isotropic electron-electron scattering term and finally, saturation of all scattering at or near the Mott-Ioffe-Regel limit.

In order to investigate to what extent this phenomenology captures the overall physical behaviour in HTC, I show here a simple one-parameter scaling of the doping evolution of  $\rho_{ab}(T, p)$  and  $R_{\rm H}(T, p)$  in Tl2201. In this simulation, the FS parameters are fixed by the ADMR measurements on OD Tl2201 ( $T_c = 15$  K, see Fig. 2c [18]) and scaled for each *p*-value by the empirical relation  $T_c/T_c^{\rm max} = 1-82.6(p-0.16)^2$  with  $T_c^{\rm max}$ = 92K [143]. Secondly,  $\Gamma_{\rm ideal}(\varphi, T)$  is expressed using Eqn. (2) with  $\Gamma_0$  and  $\Gamma_2$  assumed to be doping (and *k*-)independent and fixed by the values determined for the  $T_c = 15$ K sample [18]. Hence the only parameter that is allowed to vary is the strength of the anisotropic *T*-linear term  $\Gamma_1 = \Gamma_1(15\text{K}) \times T_c(p)/15$ . The anticipated return to isotropic scattering at high *T* is simulated by inclusion (in parallel) of a maximum scattering rate  $\Gamma_{\rm max}$  (=  $\langle v_F \rangle/a$ ) in accord with the MIR limit (Eqn. (3)). The corresponding  $\Gamma_{\rm eff}(T, \varphi)$ is then inserted, along with the FS parameters, into the appropriate expressions for  $\rho_{ab}$ and  $R_{\rm H}$  derived using the Jones-Zener form of the Boltzmann equation for a quasi-2D FS [88].

The resultant simulations for  $R_{\rm H}(T, p)$  and  $\rho_{ab}(T, p)$  are presented in Fig. 10 for  $T_c$ = 10, 25, 50 and 80 K. Despite there being no free parameters in the modelling ( $\Gamma_1$  is essentially fixed by  $T_c$ ), the  $R_{\rm H}(T)$  plots show good qualitative agreement with the published data (solid symbols, [45, 79, 140]). The p-dependence of  $\rho_{ab}(T)$  (=  $\rho_0 + \nu T^n$ )



**Figure 10.** a)  $R_{\rm H}(T)$  simulations for Tl2201 with  $T_c$  values of 10, 25, 50 and 80K (solid lines) together with published data for 10K (green diamonds [45]), 25K (blue squares [79])and 50K (black triangles [45]) single crystals plus polycrystalline data for  $T_c = 81$ K (purple circles, [140]). b) Simulation of  $\rho_{ab}(T) - \rho_{ab}(T = 0)$  (on a log-log scale) using the same parameterization. Adapted with kind permission from [18], figure 3. Copyright 2007 by the American Physical Society.

is also found to be reasonably consistent with experiment, with the exponent n evolving smoothly from 2 at the SC/non-SC boundary towards unity as one approaches optimal doping [140]. The fact that our simulations capture the marked  $(\times 2)$  increase in the magnitude of  $R_{\rm H}$  (and  $\rho_{ab}$ ) for what are relatively small (~ 5%) changes in carrier concentration, suggests that anisotropic scattering is indeed a dominant contributor to the T- and p-dependence of  $R_{\rm H}$  and  $\rho_{ab}$  across the OD regime, whilst the monotonic variation of  $R_{\rm H}(T, p)$  argues against any sign reversal of the scattering rate anisotropy near p = 0.2 as inferred from ARPES [2, 116]. Discrepancies between the fitting and the model seem to grow stronger as one progressively lowers the doping. These might be attributable to the gradual emergence of current vertex corrections (also known as 'backflow') that act to modify the direction of the effective quasiparticle velocity (and thus the direction of the total current), leading to exaggeration of the curvature in  $\ell(k)$ and hence a stronger renormalization of  $R_{\rm H}$  [144]. Since interlayer transport in cuprates is believed to be determined by a product of *single-particle* spectral functions on adjacent planes [145], it is possible that parameters obtained by ADMR, an *interlayer* tunneling measurement, do not include these corrections.

Such details notwithstanding, the overall experimental situation does appear to support models in which anisotropic *T*-linear scattering, in conjunction with the Fermi surface curvature and band anisotropy [65], is primarily responsible for the *T*-dependence of  $\rho_{ab}(T)$  and  $R_{\rm H}(T)$ . The origin of the anisotropic scattering is not known at present. Interactions with a bosonic mode are one obvious candidate, though given the strong angle and doping dependence, presumably not phonons. Whilst phonons can give rise to anisotropic scattering, the behaviour of  $\Gamma(\omega)$ , extracted from extended Drude analysis of the in-plane optical conductivity, as described above, is inconsistent with an electron-boson scattering response due to phonons [14]. Moreover, it has proved problematic to explain the quadratic T-dependence of the inverse Hall angle  $\cot \theta_{\rm H}(T)$  in a scenario based solely on electron-phonon scattering. More likely candidates include spin [89, 90], charge (stripe) [91] or d-wave pairing fluctuations [92], all of which disappear with superconductivity on the OD side [92, 146, 147]. The preservation of the T-linear scattering rate to low T however would seem to imply a vanishingly small energy scale for such fluctuations, characteristic of proximity to a quantum critical point. This feature of the scattering is perhaps more consistent with MFL phenomenology, particularly since a similar  $\omega$ -linear dependence has also been seen in Im $\Sigma$  (in LSCO) [110]. Its vanishing at the nodes and the coexistence of a ubiquitous  $T^2$  dependence however represent significant challenges to this scenario that have yet to be addressed. In the original two-lifetime picture meanwhile, no basal-plane anisotropy has ever been considered. More recently, the transport scattering rate close to a 2D Pomeranchuk instability was shown to have a form identical to that observed in OD Tl2201 [93]. In such a scenario however, the magnitude of the anisotropy should grow, rather than diminish, with doping as the vHs is approached on the OD side. Finally, real-space (correlated) electronic inhomogeneity [3] cannot be excluded as a possible origin of the k-space anisotropy, though as yet, no measurements have been performed on heavily OD non-SC cuprates to establish any possible link between inhomogeneity and superconductivity. Thus, at the time of writing, it appears that none of the existing models are wholly consistent with the form derived for  $\ell(\mathbf{k})$  and clearly, more theoretical input is required.

Extension of the analysis of ARPES and optical conductivity measurements to high energies has revealed the tendency towards saturation in both the single-particle and the particle-particle scattering rates with an onset that occurs at different temperatures and/or energies depending on the location in  $\mathbf{k}$ -space. Saturation generally masks the intrinsic nature of  $\Gamma(\omega)$  in many of the physical properties that are measured and this may explain why it has taken the community so long to reach a consensus on the various interactions and scattering mechanisms that influence the self-energy of the in-plane anti-nodal quasiparticles in cuprates and which ultimately, may drive high temperature superconductivity. Measurements that focused on the heavily overdoped region of the phase diagram, where saturation is less of an issue, have been able to reveal for the first time the precise form of the additional scattering rate that is maximal at the anti-nodes and increases in intensity as the doping level is reduced [17, 18]. What intrinsic form this anisotropic scattering takes in the underdoped region may never be known, particularly since the pseudogap itself may act to suppress scattering in a highly non-trivial and anisotropic fashion and require a detailed, self-consistent, microscopic formalism to address. On the experimental side, more systematic k-dependent transport and spectroscopic studies in this region of the phase diagram would be highly beneficial. It would also be helpful to search for universality amongst the different classes of HTC compounds. Although similar phenomenology in the transport properties has been reported in Tl2201, Bi2212 and Bi2201, and differences in  $R_{\rm H}(T)$  in LSCO can be explained largely by differences in its Fermiology, there are still outstanding issues, for

example, the very strong T-dependence of  $R_{\rm H}(T)$  in YBCO, that need to be addressed.

But I do not wish to end on a pessimistic note. Indeed, as chronicled throughout this review, the last few years have witnessed remarkable progress as experimentalists have developed more guile and delved deeper into the mysteries of HTC. Almost in celebration of its Coming of Age, very recent measurements involving pulsed high magnetic fields have uncovered a wealth of remarkable and previously unforeseen features of the low Ttransport behaviour of UD YBCO, such as quantum oscillations [28, 148, 149], negative Hall coefficient [150] and metallic  $T^2$  resistivity [151, 152], all of which have sparked renewed debate within the community. These important developments have provided new insight into the nature of the Fermiology and qp states in underdoped cuprates and will no doubt feature strongly in future interpretations of the normal state transport properties of HTC. I look forward to such developments with interest.

## 10. Acknowledgements

The author would like to acknowledge M. Abdel-Jawad, J. G. Analytis, L. Balicas, A. F. Bangura, A. Carrington, R. A. Cooper, M. M. J. French and A. Narduzzo for contributing to this work and helping the author to formulate many of the ideas presented. This work was supported by EPSRC (UK).

## 11. References

- [1] Cho A 2006 Science 314 1072
- [2] Zhou X J et al. 2004 Phys. Rev. Lett. 92 187001
- [3] McElroy K, Lee D -H, Hoffman J E, Lang K M, Lee J, Hudson E W, Eisaki H, Uchida S and Davis J C 2005 Phys. Rev. Lett. 94 197005
- [4] Graf J et al. 2007 Phys. Rev. Lett. 98 067004
- [5] Xie B P et al. 2007 Phys. Rev. Lett. 98 147001
- [6] Valla T, Kidd T E, Pan Z -H, Fedorov A V, Yin W -G, Gu G D and Johnson P D 2007 Phys. Rev. Lett. 99 167003
- [7] Meevasana W et al. 2007 Phys. Rev. B 75 174506
- [8] Chang J et al. 2007 Phys. Rev. B 75 224508
- [9] Hayden S M et al. 2004 Nature **429** 531
- [10] Tranquada J M et al. 2004 Nature **429** 534
- [11] Molegraaf H J A, Presura C, van der Marel D, Kes P H and Li M 2002 Science 295 2239
- [12] Santander-Syro A F, Lobo R P S M, Bontemps N, Konstantinovic Z, Li Z Z and Raffy H 2003 Europhys. Lett. 62 568
- [13] Boris A V, Kovaleva N N, Dolgov O V, Holden T, Lin C T, Keimer B and Bernhard C, 2004 Science 304 708
- [14] van der Marel D, Molegraaf H J A, Zaanen J, Nussinov Z, Carbone F, Damascelli A, Eisaki H, Greven M, Kes P H and Li M 2003 Nature 425 271
- [15] Hwang J, Nicol E J, Timusk T, Knigavko A and J. P. Carbotte J P 2007 Phys. Rev. Lett. 98 207002
- [16] Devereaux T P and Hackl R 2007 Rev. Mod. Phys. 79 175
- [17] Abdel-Jawad M, Kennett M P, Balicas L, Carrington A, Mackenzie A P, McKenzie R H and Hussey N E 2006 Nat. Phys. 2 821

- [18] Abdel-Jawad M, Analytis J G, Balicas L, Carrington A, Charmant J P A, French M M J, Mackenzie A P and Hussey N E 2007 Phys. Rev. Lett. 99 107002
- [19] Analytis J G, Abdel-Jawad M, Balicas L, French M M J and Hussey N E 2007 Phys. Rev. B 76 104523
- [20] Zaanen J et al. 2006 Nat. Phys. 2 138
- [21] Pavarini E, Dasgupta I, Saha-Dasgupta T, Jepsen O and Andersen O K, Phys. Rev. Lett. 2001 87 047003
- [22] Tanaka K et al. 2004 Phys. Rev. B 70 092503
- [23] Yoshida T et al. 2006 Phys. Rev. B 74 224510
- [24] Kaminski A, Rosenkranz S, Fretwell H M, Norman M R, Randeria M, Campuzano J C, Park J-M, Li Z Z and Raffy H 2006 Phys. Rev. B 73 174511
- [25] For a review, see Zhou X J et al. 2006 Treatise on High Temperature Superconductivity (ed. J. R. Schrieffer) (Springer Verlag, Amsterdam)
- [26] Hussey N E, Abdel-Jawad M, Carrington A, Mackenzie A P and Balicas L 2003 Nature 425 814
- [27] Kanigel A et al. 2006 Nat. Phys. 2 447
- [28] Doiron-Leyraud N et al. 2007 Nature 447 565
- [29] Timusk T and Statt B 1999 Rep. Prog. Phys. 62 61
- [30] Bucher B, Steiner P, Karpinski J, Kaldis E and Wachter P 1993 Phys. Rev. Lett. 70 2012
- [31] Ito T, Takenaka K and Uchida S 1993 Phys. Rev. Lett. 70 3995
- [32] Hussey N E, Nozawa K, Takagi H, Adachi S and Tanabe K 1997 Phys. Rev. B 56 R11423
- [33] Nakano T, Momono N, Oda M and Ido M 1998 J. Phys. Soc. Japan 67 2622
- [34] Watanabe T, Fujii T and Matsuda A 1997 Phys. Rev. Lett. 79 2113
- [35] Ando Y, Boebinger G S, Passner A, Kimura T and Kishio K 1995 Phys. Rev. Lett. 75 4662
- [36] Boebinger G S et al. 1996 Phys. Rev. Lett. 77 5417
- [37] Ono S, Ando Y, Murayama T, Balakirev F F, Betts J B and Boebinger G S 2000 Phys. Rev. Lett. 85 638
- [38] Proust C et al. unpublished
- [39] Ando Y, Komiya S, Segawa K, Ono S and Kurita Y 2004 Phys. Rev. Lett. 93 267001
- [40] Hussey N E, Takagi H, Iye Y, Tajima S, Rykov A I and Yoshida K 2000 Phys. Rev. B 61 R6475
- [41] Hussey N E, Cooper J R, Kodama Y and Nishihara Y 1998 Phys. Rev. B 58 R611
- [42] Ono S and Ando Y 2003 Phys. Rev. B 67 104512
- [43] Giura M, Fastampa R, Sarti S and Silva E 2003 Phys. Rev. B 68 134515
- [44] Tyler A W and Mackenzie A P 1997 Physica 282-287C 1185
- [45] Manako T, Kubo Y and Shimakawa Y 1992 Phys. Rev. B 46 11019
- [46] Homes C C et al. 2004 Nature **430** 539
- [47] Yoshida K, Rykov A I, Tajima S and Terasaki I 1999 Phys. Rev. B 60 R15035
- [48] Custers J et al. 2003 Nature 424 524
- [49] Mackenzie A P, Julian S R, Sinclair D C and Lin C T 1996 Phys. Rev. B 53 5848
- [50] Naqib S H, Cooper J R, Tallon J L and Panagopoulos C 2003 Physica 387C 365
- [51] Kaminski A, Rosenkranz S, Fretwell H M, Li Z Z, Raffy H, Randeria M, Norman M R and Campuzano J C 2003 Phys. Rev. Lett. 90 207003
- [52] Nakamae S, Behnia K, Yates S J C, Mangkorntong N, Nohara M, Takagi H and Hussey N E 2003 Phys. Rev. B 68 100502
- [53] Dagan Y and Greene R L 2007 Phys. Rev. B 76 024506
- [54] Fournier P, Mohanty P, Maiser E, Darzens S, Venkatesan T, Lobb C J, Czjzek G, Webb R A and Greene R L 1998 Phys. Rev. Lett. 81 4720
- [55] Dagan Y, Qazilbash M M, Hill C P, Kulkarni V N and Greene R L, 2004 Phys. Rev. Lett. 92 167001
- [56] Gauthier J, Gagné, Renaud J, Gosselin, M -É, Fournier P and Richard P 2007 Phys. Rev. B 75 024424
- [57] Hwang H Y et al. 1994 Phys. Rev. Lett. 72 2636

- [58] Nishikawa T, Takeda J and Sato M 1994 J. Phys. Soc. Japan 63 1441
- [59] Ong N P, Wang Z Z, Clayhold J, Tarascon J M, Greene L H and McKinnon W R 1987 Phys. Rev. B 35 8807
- [60] Takagi H, Ido T, Ishibashi S, Uota M, Uchida S and Tokura Y 1989 Phys. Rev. B 40 2254
- [61] Ando Y, Komiya S, Segawa K, Ono S and Kurita Y 2004 Phys. Rev. Lett. 92 197001
- [62] Ino A et al. 2002 Phys. Rev. B 65 094504
- [63] Yoshida T et al. 2003 Phys. Rev. Lett. 91 027001
- [64] Tsukada I and Ono S 2006 Phys. Rev. B 74 134508
- [65] Ong N P 1991 Phys. Rev. B 43 193
- [66] Ono S and Ando Y 2007 Phys. Rev. B 75 024515
- [67] Uchida S et al. 1991 Phys. Rev. B 43 7942
- [68] Wang Z Z, Chien T R, Ong N P, Tarascon J M and Wang E 1991 Phys. Rev. B 43 3020
- [69] Li P, Balakirev F F and Greene R L 2007 Phys. Rev. Lett. 99 047003
- [70] Matsui H, Terashima K, Sato T, Takahashi T, Wang S-C, Yang H-B, Ding H, Uefuji T and Yamada K 2005 Phys. Rev. Lett. 94 047005
- [71] Lin J and Millis A J 2005 Phys. Rev. B 72 214506
- [72] Armitage N P et al. 2002 Phys. Rev. Lett. 88 257001
- [73] Chien T R, Wang Z Z and Ong N P 1991 Phys. Rev. Lett. 67 2088
- [74] Gurvitch M and Fiory A T 1987 Phys. Rev. Lett. 59 1337
- [75] Ando Y and Murayama T 1999 *Phys. Rev. B* **60** R6991
- [76] Konstantinovic Z, Li Z Z and Raffy H 2000 Phys. Rev. B 62 R11989
- [77] Luo N and Miley G H 2002 Physica  $\mathbf{371C}$  259
- [78] Harris J M, Yan Y F, Matl P, Ong N P, Anderson P W, Kimura T and Kitazawa K 1995 Phys. Rev. Lett. 75 1391
- [79] Hussey N E et al. 1996 Phys. Rev. Lett. 76 122
- [80] Kimura T et al. 1996 Phys. Rev. B 53 8733
- [81] Latyshev Y I, Laborde O and Monceau P 1995 Europhys. Lett. 29 495
- [82] Leridon B, Défossez A, Dupont J, Lesueur J and Contour J P 2001 Phys. Rev. Lett. 87 197007
- [83] Larkin A I and Varlamov A A 2002 The Physics of Superconductors: Vol. I Conventional and High-Tc Superconductors (ed. K.-H. Bennemann and J. B. Ketterson) (Springer-Verlag, Tokyo)
- [84] Alexandrov A S, Kabanov V V and Mott N F 1996 Phys. Rev. Lett. 77 4796
- [85] Bok J and Bouvier J 2004 Physica 403C 263
- [86] Cooper J R and Loram J W 1996 J. Physique I 6 2237
- [87] Mackenzie A P, Hussey N E, Diver A J, Julian S R, Maeno Y, Nishizaki S and Fujita T 1996 Phys. Rev. B 54 7425
- [88] Hussey N E 2003 Euro. Phys. J. B **31** 495
- [89] Carrington A, Mackenzie A P, Lin C T and Cooper J R 1992 Phys. Rev. Lett. 69 2855
- [90] Monthoux P and Pines D 1992 Phys. Rev. B 49 4261
- [91] Castellani C, di Castro C and Grilli M 1995 Phys. Rev. Lett. 75 4650
- [92] Ioffe L B and Millis A J 1998 Phys. Rev. B 58 11631
- [93] Dell'Anna L and Metzner W 2007 Phys. Rev. Lett. 98, 136402 (2007).
- [94] Anderson P W 1991 Phys. Rev. Lett. 67 2092
- [95] Varma C M, Littlewood P B, Schmitt-Rink S, Abrahams E and Ruckenstein A E 1989 Phys. Rev. Lett. 63 1996
- [96] Varma C M and Abrahams E 2001 Phys. Rev. Lett. 86 4652
- [97] Grayson M, Rigal L B, Schmadel D C, Drew H D and Kung P -J 2002 Phys. Rev. Lett. 89 037003
- [98] Valla T, Fedorov A V, Johnson P D, Li Q, Gu G D and Koshizuka N 2000 Phys. Rev. Lett. 85 828
- [99] Narduzzo A et al. 2007 arXiV:condmat0707.4601v1
- [100] Hlubina R 2001 Phys. Rev. B 64 132508
- [101] Carter E and Schofield A J Phys. Rev. B 66 241102
- [102] Damascelli A, Hussain Z and Shen Z-X 2003 Rev. Mod. Phys. 75 473

- [103] Zhu L, Hirschfeld P J and Scalapino D J 2004 Phys. Rev. B 70 214503
- [104] Valla T, Fedorov A V, Johnson P D, Wells B O, Hulbert S L, Li Q, Gu G D and Koshizuka N 1999 Science 285 2110
- [105] Kordyuk A A et al. 2004 Phys. Rev. Lett. 92 257006
- [106] Koralek J D et al. 2006 Phys. Rev. Lett. 96 017005
- [107] Borisenko S V et al. 2003 Phys. Rev. Lett. 90 207001
- [108] Cuk T et al. 2004 Phys. Rev. Lett. 93 117003
- [109] Wilson J A 2004 Phil. Mag. 84 2183
- [110] Chang J et al. 2007 arXiV:condmat0708.2782v1
- [111] Kondo T, Takeuchi T, Tsuda S and Shin S 2006 Phys. Rev. B 74 224511
- [112] Yoshida T et al. 2007 J. Phys.: Condens. Matter 19 125209
- [113] Abrahams E and Varma C M, 2000 Proc. Natl. Acad. Sci. 97 5714
- [114] Kikugawa N, Mackenzie A P, Bergemann C and Maeno Y 2004 Phys. Rev. B 70 174501
- [115] Lee H -Y 2001 Phys. Rev. B 64 012506
- [116] Platé M et al. 2005 Phys. Rev. Lett. 95 077001
- [117] Balakirev F, Betts J B, Migliori A, Ono S, Ando Y and Boebinger G S 2003 Nature 424 912
- [118] Tassini L, Venturini F, Zhang Q-M, Hackl R, Kikugawa N and Fujita T 2004 arXiV:condmat0406169v2
- [119] Bogdanov P V et al. 2002 Phys. Rev. Lett. 89 167002
- [120] Yang K et al. 2006 Phys. Rev. B 73 144507
- [121] Hussey N E, Mackenzie A P, Cooper J R, Maeno Y, Nishizaki S and Fujita T 1998 Phys. Rev. B 57 5505
- [122] Baumberger F et al. 2006 Phys. Rev. Lett. 96 246402
- [123] McBrien M N, Hussey N E, Meeson P J, Horii S and Ikuta H 2002 J. Phys. Soc. Japan 71 701
- [124] Shulga S V, Dolgov O V and Maksimov E G 1991 Physica 178C 266
- [125] Norman M R and Chubukov A V 2006 Phys. Rev. B 73 140501(R)
- [126] Hwang J et al. 2006 Phys. Rev. B 73 014508
- [127] Hwang J, Schachinger E, Carbotte J P, Gao F, Tanner D B and Timusk T 2007 arXiV:condmat0710.4104v1
- [128] Stock C et al. 2005 Phys. Rev. B 71 024522
- [129] Vignolle B et al. 2007 Nat. Phys 3 163
- [130] Hussey N E, Alexander J C and Cooper R A 2006 Phys. Rev. B 74 214508
- [131] Allen P B 1971 Phys. Rev. B 3 305
- [132] Waku K, Katsufuji T, Kohsaka Y, Sasagawa T, Takagi H, Kishida H, Okamoto H, Azuma M and Takano M 2004 Phys. Rev. B 70 134501
- [133] Gunnarsson O, Calandra M and Han J E 2003 Rev. Mod. Phys. 75 1085
- [134] Hussey N E, Takenaka K and Takagi H 2004 Phil. Mag. 84 2847
- [135] Kaminski A et al. 2005 Phys. Rev. B **71** 014517
- [136] Merino J and McKenzie R H 2000 Phys. Rev. B 61 7996
- [137] Takenaka K, Nohara J, Shiozaki R and Sugai S 2003 Phys. Rev. B 68 134501
- [138] Wiesmann H, Gurvitch M, Lutz H, Ghosh A K, Schwarz B, Strongin M, Allen P B and Halley J W 1977 Phys. Rev. Lett. 38 782
- [139] Yosuf Z, Wells B O, Valla T, Fedorov A V, Johnson P D, Li Q, Kendziora C, Jian S and Hinks D G 2002 Phys. Rev. Lett. 88 167006
- [140] Kubo Y, Shimakawa Y, Manako T and Igarashi H 1991 Phys. Rev. B 43 7875
- [141] Hussey N E 2005 J. Phys. Soc. Japan 74 1107
- [142] Fruchter L, Raffy H, Bouquet F and Li Z Z 2007 Phys. Rev. B 75 092502
- [143] Presland M R, Tallon J L, Buckley R G, Liu R S and Flower N E 1991 Physica 176C 95
- [144] Kontani H 2006 J. Phys. Soc. Japan 75 013703
- [145] Sandemann K G and Schofield A J 2001 Phys. Rev. B 63 094510
- [146] Wakimoto S et al. 2004 Phys. Rev. Lett. 92 217004

- [147] Reznik D et al. 2006 Nature 440 1170
- [148] Yelland E A et al. 2007 Phys. Rev. Lett. 100 047003
- [149] Bangura A F et al. 2007 Phys. Rev. Lett. 100 047004
- [150] LeBoeuf D et al. 2007 Nature 450 533
- [151] Rullier-Albenque F, Alloul H, Proust C, Lejay P, Forget A and Colson D 2007 Phys. Rev. Lett. 99 027003
- [152] Proust C et al. unpublished