arXiv:0803.3649v2 [cond-mat.mtrl-sci] 9 Apr 2008

Quasi-Two-Dimensional Extraordinary Hall Effect

N. Ryzhanova^{1,2}, A. Vedyayev^{1,2}, A. Pertsova², B. Dieny¹

¹SPINTEC, URA 2512 CEA/CNRS, 38054 Grenoble Cedex 9, France

²Physics Department, M.V. Lomonosov Moscow State University,

Leninskie Gory, 1199991 Moscow, Russia

(Dated: November 3, 2018)

Abstract

Quasi-two-dimensional transport is investigated in a system consisting of one ferromagnetic layer placed between two insulating layers. Using the mechanism of skew-scattering to describe the Extraordinary Hall Effect (EHE) and calculating the conductivity tensor, we compare the quasitwo-dimensional Hall resistance with the resistance of a massive sample. In this study a new mechanism of EHE (geometric mechanism of EHE) due to non-ideal interfaces and volume defects is also proposed.

PACS numbers: 75.47.-m, 75.70.-i, 73.50.-b

I. INTRODUCTION

Recently there has been an increased focus on the fabrication of new spintronic devices based on the tunnel magnetoresistance effect $(TMR)^1$ and the recently discovered spin torque effect $(ST)^2$ in multilayered structures consisting of several ferromagnetic nanolayers separated by thin insulating barriers. The geometric parameters of such structures also give us the possibility to investigate some of their quasi-two-dimensional transport properties and particularly to compare the relationship between diagonal and off-diagonal (responsible for EHE) conductivities in massive and above mentioned samples. This study is of great interest to the field of spintronics since quasi-two-dimensional EHE may provide an additional mechanism for recording and storing information in logic devices. Focusing on this aspect of EHE we study both diagonal and off-diagonal (Hall) conductivities in a system consisting of one ferromagnetic layer of thickness *a* placed between two insulating layers and magnetized in the direction perpendicular to the interfaces (*z*-direction).

The remainder of the paper is organized as follows. In Section II EHE is attributed to the mechanism of skew-scattering³ on the bulk and interface impurities. We report our results for the conductivity tensor including size effect terms calculated within the framework of the Kubo formalism and compare the quasi-two-dimensional Hall resistance ρ_{2D}^{H} with that of a massive sample ρ_{bulk}^{H} . Section III discusses the nonideality of the interfaces and the existence of volume defects that influence the form of current lines. We propose a new mechanism of EHE (we will refer to it as *the geometric mechanism of EHE*) due to these defects using the diffusion equation⁴ and taking into account that the diffusion coefficient has off-diagonal component proportional to the spin-orbit interaction. We summarize our results and offer some conclusions in Section IV.

II. SKEW-SCATTERING MECHANISM OF EHE IN A THREE-LAYERED STRUCTURE

We will consider the geometry of current parallel to the y-direction resulting in the appearance of the x-component of the Hall field. In this case:

$$j_y = \sigma_{yy}E_y + \sigma_{yx}E_x^H \qquad \qquad j_x = \sigma_{xy}E_y + \sigma_{xx}E_x^H = 0 \tag{1}$$

$$E_x^H = -\frac{\sigma_{xy}}{\sigma_{xx}} E_y \qquad \qquad \rho_{2D,bulk}^H = \frac{\sigma_{yx}}{\sigma_{yy}\sigma_{xx} + \sigma_{yx}^2} \tag{2}$$

where $\sigma_{\alpha\beta}$ are diagonal and off-diagonal conductivities, E_x^H is the Hall field. For the calculation of $\rho_{2D,bulk}^H$ we will use the Kubo formula with vertex corrections responsible for the transverse component of the current:

$$\sigma_{\alpha\beta} = \frac{\hbar e^2}{\pi a_0^4} \sum_{\kappa\kappa'z'} \nu_{\kappa\alpha} \nu_{\kappa'\beta} G^+_{\kappa\kappa'}(zz') G^-_{\kappa'\kappa}(z'z)$$
(3)

where $\vec{\nu_{\kappa}}$ is the velocity vector along the interface, $G_{0\kappa}^+(zz')$, $G_{0\kappa}^-(zz')$ are advanced and retarded Green's functions in mixed coordinate-momentum representation. To calculate the y - x component of the conductivity tensor we will use the perturbation theory and will take into account only the corrections in linear order of the spin-orbit interaction:

$$G^{+}_{\kappa\kappa'}(zz') = G^{+}_{0\kappa}(zz')\delta_{\kappa\kappa'} + G^{+}_{0\kappa}(zz'')\sum_{\vec{\rho}} \left(T^{+}_{\kappa\kappa'}(\vec{\rho}z'') + H^{so}_{\kappa\kappa'}(\vec{\rho}z'')\right)G^{+}_{0\kappa'}(z''z')$$
(4)

$$H^{so}_{\kappa\kappa'}(\vec{\rho}z'') = i\lambda^{so}\left(\vec{\rho}z''\right)a_0^2m_z\left[\kappa\times\kappa'\right]_z = i\lambda^{so}\left(\vec{\rho}z''\right)a_0^2m_z\left(\kappa_x\kappa'_y - \kappa'_x\kappa_y\right)$$
(5)

where $T^+_{\kappa\kappa'}(\vec{\rho}z)$ and $H^{so}_{\kappa\kappa'}(\vec{\rho}z)$ are the scattering matrix and the spin-orbit interaction, correspondently, dependant on the type of atom in $(\vec{\rho}z)$ position ; m_z is the unit vector along the magnetization, λ_m^{so} is the spin-orbit parameter and a_0 is the lattice constant. It follows from Eq. (5) that $H^{so}_{\kappa\kappa'}(\vec{\rho}z'') = -H^{so}_{\kappa'\kappa}(\vec{\rho}z'')$.

For the T-matrix in one-site approximation we can write down:

$$T_{\kappa\kappa'}(\vec{\rho}z) = \sum_{n} e^{i(\kappa-\kappa')(\vec{\rho}-\vec{\rho_n})} \frac{\epsilon_n - \Sigma(z)}{1 - (\epsilon_n - \Sigma(z)) G(\vec{\rho_n}z, \vec{\rho_n}z)}$$
(6)

$$\lambda_{\kappa\kappa'}^{so}(\vec{\rho}z) = \sum_{m} e^{i(\kappa-\kappa')(\vec{\rho}-\vec{\rho_m})} \lambda_m^{so}$$
(7)

where ϵ_n is the one-site energy. For the binary system $AB \ \epsilon_n$ and λ_m^{so} take values $\epsilon_{A,B}$ and $\lambda_{A,B}^{so}$, respectively; $G(\vec{\rho_n z}, \vec{\rho_n z}) = \frac{a_0^2}{\pi} \int_0^{\sqrt{2\pi}} \kappa d\kappa G_\kappa (zz)$. Σ is the coherent potential and can be found from the system of self-consistent equations. The first equation of the system is valid for scattering on both bulk and interface impurities:

$$c_{A}\frac{\epsilon_{A}-\Sigma\left(z\right)}{1-\left(\epsilon_{A}-\Sigma\left(z\right)\right)G_{0}\left(\vec{\rho_{n}z},\vec{\rho_{n}z}\right)}+c_{B}\frac{\epsilon_{B}-\Sigma\left(z\right)}{1-\left(\epsilon_{B}-\Sigma\left(z\right)\right)G_{0}\left(\vec{\rho_{n}z},\vec{\rho_{n}z}\right)}=0$$
(8)

while the second one is written in the form corresponding to the interface scattring since we are interested in calculation of the interface coherent potential:

$$G(\vec{\rho_n z}, \vec{\rho_n z}) = \frac{G_0(\vec{\rho_n z}, \vec{\rho_n z})}{1 - \Sigma(z) G_0(\vec{\rho_n z}, \vec{\rho_n z})}$$
(9)

For the calculation of σ_{xx} , σ_{yy} we will use Eq. (3) with Green's functions diagonal on κ and renormalized on the coherent potential. For off-diagonal component averaging on the impurities distribution gives:

$$\sigma_{yx} = \frac{\hbar^3 e^2 M_z}{\pi a_0^2 m^2} \sum_{\kappa\kappa' \rho_n^-} \kappa_y^2 \kappa_x'^2 \left| G_{\kappa}^+ (zz'') \right|^2 \left| G_{\kappa}^+ (z'z'') \right|^2 Im \left(T_{\kappa\kappa'}^+ (\rho_n^- z'') \lambda_{\kappa'\kappa}^{so} (\rho_n^- z'') \right)$$
(10)

where $\rho_n z''$ is the impurity position. We keep in Eq. (10) only the main term with n = m.

For the binary AB structure and purely random distribution of A, B summing over ρ_n will give $\delta_{\kappa\kappa''}$. It is convenient to divide λ^{so} into average and scattering parts:

$$\lambda_A^{so} = c_A \lambda_A^{so} + c_B \lambda_B^{so} + c_B \lambda_A^{so} - c_B \lambda_B^{so} = \bar{\lambda} + c_B \delta \lambda^{so}$$
(11)

$$\lambda_B^{so} = c_A \lambda_B^{so} + c_B \lambda_B^{so} + c_A \lambda_A^{so} - c_A \lambda_A^{so} = \bar{\lambda} - c_A \delta \lambda^{so} \tag{12}$$

The average in Eq. (10) is:

$$\frac{1}{N} \sum_{n} \langle T_{n}(z)\lambda_{n}^{so}(z)\rangle \approx \\
\bar{\lambda} \left(c_{A} \frac{\epsilon_{A} - \Sigma(z)}{1 - (\epsilon_{A} - \Sigma(z)) G(\vec{\rho_{n}}z, \vec{\rho_{n}}z)} + c_{B} \frac{\epsilon_{B} - \Sigma(z)}{1 - (\epsilon_{B} - \Sigma(z)) G(\vec{\rho_{n}}z, \vec{\rho_{n}}z)} \right) \\
+ \delta \lambda^{so} c_{A} c_{B} \left(\frac{\epsilon_{A} - \Sigma(z)}{1 - (\epsilon_{A} - \Sigma(z)) G(\vec{\rho_{n}}z, \vec{\rho_{n}}z)} - \frac{\epsilon_{B} - \Sigma(z)}{1 - (\epsilon_{B} - \Sigma(z)) G(\vec{\rho_{n}}z, \vec{\rho_{n}}z)} \right)$$
(13)

According to Eq. (8) and Eq. (9) we only take the imaginary part of the last term in Eq. (13). We rewrite Eq. (13) with renormalized Green's function:

$$Im\frac{1}{N}\sum_{n} \langle T_{n}(z)\lambda_{n}^{so}(z)\rangle \approx \delta\lambda^{so}c_{A}c_{B}Im\left(\frac{(\epsilon_{A}-\Sigma(z))\left(1-\Sigma(z)G_{0}\left(\vec{\rho_{n}}z,\vec{\rho_{n}}z\right)\right)}{1-\epsilon_{A}G_{0}\left(\vec{\rho_{n}}z,\vec{\rho_{n}}z\right)} -\frac{(\epsilon_{B}-\Sigma(z))\left(1-\Sigma(z)G_{0}\left(\vec{\rho_{n}}z,\vec{\rho_{n}}z\right)\right)}{1-\epsilon_{B}G_{0}\left(\vec{\rho_{n}}z,\vec{\rho_{n}}z\right)}\right)$$
(14)

$$G_0\left(\vec{\rho_n}z,\vec{\rho_n}z\right) \equiv F_0\left(z\right) \tag{15}$$

Eq. (6) for coherent potential is:

$$\Sigma(E,z) = \bar{\epsilon} + \frac{c_A c_B \delta^2 F(E,z)}{1 - (\tilde{\epsilon} - \Sigma(E,z)) F(E,z)}$$
(16)

$$\bar{\epsilon} = c_A \epsilon_A + c_B \epsilon_B, \qquad \tilde{\epsilon} = c_A \epsilon_B + c_B \epsilon_A, \qquad \delta = \epsilon_A - \epsilon_B$$
(17)

Usually it is convenient to choose $\bar{\epsilon} = 0$. In this case $\tilde{\epsilon} = -(c_A - c_B)\delta$, $\epsilon_A = c_B\delta$, $\epsilon_B = -c_A\delta$.

Next we assume that scattering parameters for bulk impurities such as scattering potential and concentration are small enough to keep only the main terms for all values. In this case the imaginary part of Σ is of order δ^2 so for σ_{yx}^{bulk} we will use:

$$\frac{1}{N} \sum_{n} \langle T_{n}(z)\lambda_{n}^{so}(z)\rangle \approx \delta\lambda_{bulk}^{so}\delta_{bulk}^{2}c_{Abulk}c_{Bbulk}(c_{Abulk} - c_{Bbulk}) \times ImF \frac{1}{\left(1 - c_{Bbulk}\delta_{bulk}ReF\right)^{2}\left(1 + c_{Abulk}\delta_{bulk}ReF\right)^{2}}$$
(18)

For the interface values the full self-consistent scheme is necessary. For both bulk and interface we suppose that the real part of the coherent potential just represents the renormalization of electron spectrum so Σ can be considered as purely imaginary.

The zero order Green's function found from Schrödinger equation in $\kappa - z$ representation is (we will further use the units with energy dimension $[L] = \dot{A}$):

$$G_{0\kappa}^{+}(0 < z' < z < z_{1}) = \frac{1}{2ik_{1}\left(e^{ik_{1}a}\left(q + ik_{1}\right)^{2} - e^{-ik_{1}a}\left(q - ik_{1}\right)^{2}\right)} \times \left(e^{ik_{1}(z-z_{1})}\left(q - ik_{1}\right) - e^{-ik_{1}(z-z_{1})}\left(q + ik_{1}\right)\right) \times \left(e^{ik_{1}z'}\left(q + ik_{1}\right) - e^{-ik_{1}z'}\left(q - ik_{1}\right)\right)$$
(19)

$$k_1 = \sqrt{\left(k_F^{\uparrow}\right)^2 - \kappa^2 + i\frac{2k_F^{\uparrow}}{l_1}} \equiv c_1 + id_1 \tag{20}$$

$$c_1 = \frac{1}{\sqrt{2}} \left(\sqrt{\left(\left(k_F^{\uparrow} \right)^2 - \kappa^2 \right)^2 + \frac{4k_F^{\uparrow}}{l_1}} + \left(\left(k_F^{\uparrow} \right)^2 - \kappa^2 \right) \right)^{\frac{1}{2}}$$
(21)

$$d_1 = \frac{1}{\sqrt{2}} \left(\sqrt{\left(\left(k_F^{\uparrow} \right)^2 - \kappa^2 \right)^2 + \frac{4k_F^{\uparrow}}{l_1}} - \left(\left(k_F^{\uparrow} \right)^2 - \kappa^2 \right) \right)^{\frac{1}{2}}$$
(22)

$$q = \sqrt{q_0^2 + \kappa^2}, \qquad q_0^2 = \frac{2m}{\hbar^2} \left(U - E_F \right)$$
 (23)

where 0 and z_1 are the coordinates of the left and right interfaces, a is the layer thickness; k_F^{\uparrow} , l_1 are the Fermi momentum and the mean free path for spin "up", respectively, $c_1 d_1 = \frac{\kappa_F^{\uparrow}}{l_1}$ (for spin "down" we will use index 2); U is the height of the potential barrier.

The poles of the Green's function in Eq. (19) define the quantized energy spectrum of the thin ferromagnetic layer.

A. Calculation of the bulk quasi-two-dimensional diagonal conductivity

For $\sigma_{xx} = \sigma_{yy}$ in Eq. (3) we will take into account scattering on the interface responsible for size effect as well as on the bulk of the sample by using the Dyson equation with renormalized Green's function:

$$G_{\kappa}(zz') = G_{0\kappa}(zz') + G_{0\kappa}(z0)\Sigma G_{\kappa}(0z') = G_{0\kappa}(zz') + \frac{G_{0\kappa}(z0)\Sigma G_{0\kappa}(0z')}{1 - G_{0\kappa}(00)\Sigma}$$
(24)

Integrating over z' from 0 to z for z' < z and from z to a for z' > z gives the conductivity in the units $ohm^{-1}cm^{-1}$:

$$\sigma_{xx}^{\uparrow} = \frac{\sigma_0 l_1 10^8}{2\pi k_F^{\uparrow}} \int \frac{\kappa^3 d\kappa Nom^{\uparrow}}{c_1 Den^{\uparrow}}$$
(25)

$$Nom^{\uparrow} = (q^{2} + c_{1}^{2}) \left[(q^{2} + c_{1}^{2} + |\Sigma|^{2} + 2qRe\Sigma) \sinh 2d_{1}a + 2c_{1} |Im\Sigma| \cosh 2d_{1}a \right] + 2c_{1}Im\Sigma^{-} \left[(q^{2} + c_{1}^{2}) \cosh 2d_{1} (z - a) + 2\sinh^{2}d_{1}z \left(\cos 2c_{1} (z - a) + 2qc_{1} \sin 2c_{1} (z - a) \right) \right] - 2c_{1} (q + Re\Sigma) \left(q^{2} + c_{1}^{2} \right) \sinh 2d_{1} (z - a) \sin 2c_{1}z + \left(q^{2} + c_{1}^{2} + |\Sigma|^{2} + 2qRe\Sigma \right) \times \left[\left(q^{2} + c_{1}^{2} \right) \sinh 2d_{1} (z - a) \cos 2c_{1}z - \sinh 2d_{1}z \left(\left(q^{2} - c_{1}^{2} \right) \cos 2c_{1} (z - a) + 2qc_{1} \sin 2c_{1} (z - a) \right) \right)$$
(26)

$$Den^{\uparrow} = (q^{2} + c_{1}^{2}) \left(\left(\left(q^{2} + c_{1}^{2} \right) + |\Sigma|^{2} + 2qRe\Sigma \right) \cosh 2d_{1}a + 2c_{1} |Im\Sigma| \sinh 2d_{1}a \right) - \left[\left(q^{4} - 6q^{2}c_{1}^{2} + c_{1}^{4} \right) + \left(|\Sigma|^{2} + 2qRe\Sigma \right) \left(q^{2} - c_{1}^{2} \right) - 4qc_{1}^{2}Re\Sigma \right] \cos 2c_{1}a - 2qc_{1} \left(2 \left(q^{2} - c_{1}^{2} + qRe\Sigma \right) + |\Sigma|^{2} \right) \sin 2c_{1}a$$
(27)

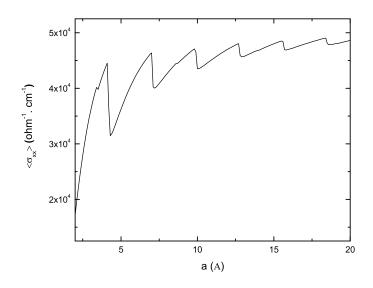


Figure 1: Averaged diagonal conductivity as a function of a (thickness): $\langle \sigma_{xx} \rangle$ (a) for $k_F^{\uparrow} = 1.1(\dot{A}^{-1}), k_F^{\downarrow} = 0.6(\dot{A}^{-1}), l_1 = 100(\dot{A}), l_2 = 60(\dot{A}), c = 0.3$ (see Eq. (28))

where $\sigma_0 = \frac{e^2}{2\pi\hbar} = \frac{10^{-3}}{13.6} (ohm^{-1})$ is the elementary conductivity of one channel.

For large enough layer thickness we can average Eq. (25) over oscillations so that the averaged conductivity is:

$$\left\langle \sigma_{xx}^{\uparrow} \right\rangle = \frac{\sigma_0 l_1 10^8}{2\pi k_F^{\uparrow}} \int \frac{\kappa^3 d\kappa}{c_1} \left[1 - \frac{l_1}{a} \frac{\left|Im\Sigma\right| c_1 \sinh 2d_1 a}{\left(q^2 + c_1^2 + \left|\Sigma\right|^2 + 2qRe\Sigma\right) \sinh 2d_1 a + 2c_1 \left|Im\Sigma\right| \cosh 2d_1 a} \right]$$
(28)

The first term in Eq. (28) is the conductivity of the massive sample and the second one is due to the quasi-classical size effect. The full conductivity representing the sum of two spin channels is shown on Fig. (1) as a function of the layer thickness.

B. Calculation of the off-diagonal conductivity due to the spin-orbit interface scattering

Now we will calculate $\sigma_{xy}^{\uparrow}(z)$ using Eq. (10) with Green's function defined by Eq. (24) and z'' = 0. After integration over z' the conductivity is:

$$\sigma_{xy}^{\uparrow} = \frac{\sigma_0 l_1 a_0^4 10^8}{2\pi^2 k_F^{\uparrow}} \int \kappa^3 d\kappa c_1 \frac{Im \left\langle T\left(\vec{\rho_n} 0\right) \lambda^{so}\left(\vec{\rho_n} 0\right) \right\rangle (q^2 + c_1^2) \sinh 2d_1 a}{\left| e^{ik_1 a} \left(q + ic_1\right)^2 \left(1 + \frac{\Sigma^-}{q + ic_1}\right) - e^{-ik_1 a} \left(q - ic_1\right)^2 \left(1 + \frac{\Sigma^-}{q - ic_1}\right) \right|^2} \right. \\ \times \int \kappa^3 d\kappa \frac{(q^2 + c_1^2) \cosh 2d_1 \left(z - a\right) - (q^2 - c_1^2) \cos 2c_1 \left(z - a\right) - 2c_1 q \sin 2c_1 \left(z - a\right)}{\left| e^{ik_1 a} \left(q + ic_1\right)^2 \left(1 + \frac{\Sigma^-}{q + ic_1}\right) - e^{-ik_1 a} \left(q - ic_1\right)^2 \left(1 + \frac{\Sigma^-}{q - ic_1}\right) \right|^2} \right.$$
(29)

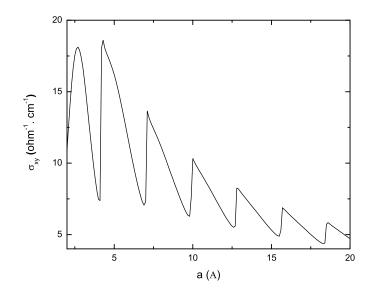


Figure 2: Off-diagonal conductivity as a function of a (thickness): $\sigma_{xy}(a)$ for $k_F^{\uparrow} = 1.1(\dot{A}^{-1})$, $k_F^{\downarrow} = 0.6(\dot{A}^{-1}), l_1 = 100(\dot{A}), l_2 = 60(\dot{A}), c = 0.3, \lambda^{so} = 0.05(\dot{A}^{-1})$ (see Eq. (29))

This conductivity oscillates with the thickness and the distance from the interface z = 0. Its behavior becomes more clear after averaging over oscillations:

$$\langle \sigma_{xy}^{\uparrow} \rangle = \frac{\sigma_0 l_1 a_0^4 10^8}{8\pi^2 k_F^{\uparrow}} \int \kappa^3 d\kappa c_1 \frac{Im \left\langle T\left(\vec{\rho_n}0\right) \lambda^{so}\left(\vec{\rho_n}0\right) \right\rangle \sinh 2d_1 a}{\left(q^2 + c_1^2 + |\Sigma^-|^2 + 2qRe\Sigma^-\right) \sinh 2d_1 a + 2c_1 Im\Sigma^- \cosh 2d_1 a} \\ \times \int \kappa^3 d\kappa \frac{\cosh 2d_1 \left(z - a\right)}{\left(q^2 + c_1^2 + |\Sigma^-|^2 + 2qRe\Sigma^-\right) \sinh 2d_1 a + 2c_1 Im\Sigma^- \cosh 2d_1 a}$$
(30)

The same is done for spin "down". The sum of these two terms is shown on Fig. (2).

It is clear that σ_{xy}^{\uparrow} decreases with $z \to a$ since the functions $\cosh 2d_1(z-a)$ have maximum values at z = 0. Averaging σ_{xy}^{\uparrow} over these functions gives the factor $\frac{l_1}{a}$ so for infinite a this term tends to zero.

We also calculate the bulk conductivity $\sigma_{xy}^{\uparrow} + \sigma_{xy}^{\downarrow}$ (see Fig. (3)) using Eq. (10) with additional integration over z'' and bulk scattering parameters with the bulk coherent potential in Bohrn approximation $\Sigma^{bulk} = ic_{bulk}(1 - c_{bulk})\delta_{bulk}^2 ImF^{bulk}(zz)$. In the absence of the interfacial scattering this approach gives us:

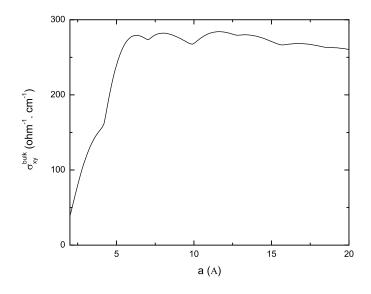


Figure 3: Bulk off-diagonal conductivity as a function of a (thickness): $\sigma_{xy}^{bulk}(a)$ for $k_F^{\uparrow} = 1.1(\dot{A}^{-1})$, $k_F^{\downarrow} = 0.6(\dot{A}^{-1}), \ l_1 = 100(\dot{A}), \ l_2 = 60(\dot{A}), \ \lambda_{bulk}^{so} = 0.03(\dot{A}), \ c_{bulk} = 0.01, \ \delta_{bulk} = 1(\dot{A}^{-1})$ (see Eq. (31))

$$\sigma_{xy}^{\uparrow bulk} = \frac{\sigma_0 l_1^2 a_0^3 Im \left\langle T^{bulk} \lambda_{bulk}^{so} \right\rangle 10^8}{8\pi^2 k_F^{\uparrow 2}} \int \frac{\kappa^3 d\kappa}{c_1} \frac{\left(q^2 + c_1^2\right)^2 \sinh 2d_1 a}{Den^{\uparrow}} \times \int \frac{\kappa^3 d\kappa}{c_1} \frac{1}{Den^{\uparrow}} \left\{ \left(q^2 + c_1^2\right)^2 \times \sinh 2d_1 a - \left(q^4 - c_1^4\right) \left(\sinh 2d_1 z \cos 2c_1 \left(z - a\right) - \sinh 2d_1 \left(z - a\right) \cos 2c_1 z\right) + 2qc_1 \left(\sinh 2d_1 z \sin 2c_1 \left(z - a\right) + \sinh 2d_1 \left(z - a\right) \sin 2c_1 z\right) \right\}$$
(31)

$$Den^{\uparrow} = \cosh 2d_1 a \left(q^2 + c_1^2\right)^2 - \left(q^4 - 6q^2 c_1^2 + c_1^4\right) \cos 2c_1 a + 4c_1 q \left(q^2 - c_1^2\right) \sin 2c_1 a \tag{32}$$

or after averaging over oscillations:

$$\sigma_{xy}^{\uparrow bulk} = \frac{\sigma_0 l_1^2 a_0^3 Im \left\langle T^{bulk} \lambda_{bulk}^{so} \right\rangle 10^8}{8\pi^2 k_F^{\uparrow 2}} \left\{ \int \frac{\kappa^3 d\kappa}{c_1} \right\}^2 \tag{33}$$

This conductivity has an oscillating behavior for the thin layer but tends to the constant value when $a \to \infty$ which coincides with its value for the massive sample. If we take into account the interfacial scattering the expression for σ_{xy}^{bulk} becomes too complicated so we don't show it here. But the thickness dependences of σ_{xy}^{bulk} and $\frac{\rho^H}{\rho} = \frac{\sigma_{xy}}{\sigma_{xx}}$ calculated using the full formula with renormalized Green's function are presented at Fig. (4) and Fig. (5), correspondently. The bulk parameters are: $\lambda_{bulk}^{so} = 0.03(\dot{A}^{-1}), c^{bulk} = 0.01, \delta^{bulk} = 1(\dot{A}^{-1}).$

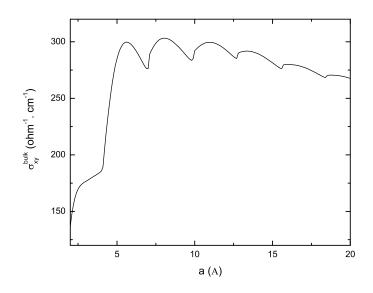


Figure 4: Bulk off-diagonal conductivity with interfacial scattering as a function of a (thickness): $\sigma_{xy}^{bulk}(A)$ for $k_F^{\uparrow} = 1.1(\dot{A}^{-1}), k_F^{\downarrow} = 0.6(\dot{A}^{-1}), l_1 = 100(\dot{A}), l_2 = 60(\dot{A})$

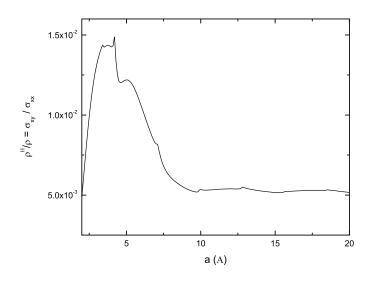


Figure 5: Hall angle $\frac{\rho^{H}}{\rho} = \frac{\sigma^{xy}}{\sigma_{xx}}$ as a function of *a* (thickness); bulk parameters: $\lambda_{bulk}^{so} = 0.03(\dot{A}^{-1})$, $c^{bulk} = 0.01$, $\delta^{bulk} = 1(\dot{A}^{-1})$; interface parameters: $\lambda^{so} = 0.05(\dot{A}^{-1})$, c = 0.3, $\delta = 1.5(\dot{A}^{-1})$

III. GEOMETRIC MECHANISM OF EHE

Let us consider an electric current through a thin ferromagnetic layer of thickness a located between two thin insulating barriers and magnetized in z-direction perpendicular to the interfaces. The interfaces are not ideal and besides the impurities have topological

defects which will be modeled as cylinders of radius R so that the current lines in the vicinity of these defects follow their shape.

Diffusion equations for charge and spin currents in the absence of precession are:

$$\frac{\partial n}{\partial t} + \frac{\partial j_e^x}{\partial x} + \frac{\partial j_e^y}{\partial y} = 0 \tag{34}$$

$$\frac{\partial \vec{m}}{\partial t} + \frac{\partial j_m^x}{\partial x} + \frac{\partial j_m^y}{\partial y} = -\frac{\vec{m}}{\tau_{sf}}$$
(35)

For the stable state solution $\frac{\partial n}{\partial t} = \frac{\partial \vec{m}}{\partial t} = 0$. For currents we have the system of equations:

$$j_e^x = \sigma_{xx}E - D_{xx}\frac{\partial n}{\partial x} - D_{xx}\beta'\frac{\partial m}{\partial x} - D_{xy}\frac{\partial n}{\partial y} - D_{xy}\beta'\frac{\partial m}{\partial y}$$
(36)

$$j_e^y = \sigma_{yy}0 + \sigma_{yx}E - D_{yy}\frac{\partial n}{\partial y} - D_{yy}\beta'\frac{\partial m}{\partial y} - D_{yx}\frac{\partial n}{\partial x} - D_{yx}\beta'\frac{\partial m}{\partial x}$$
(37)

$$j_m^x = \beta \sigma_{xx} E - D_{xx} \beta' \frac{\partial n}{\partial x} - D_{xx} \frac{\partial m}{\partial x} - D_{xy} \beta' \frac{\partial n}{\partial y} - D_{xy} \frac{\partial m}{\partial y}$$
(38)

$$j_m^y = \beta \sigma_{yy} 0 + \beta \sigma_{yx} E - D_{yy} \beta' \frac{\partial n}{\partial y} - D_{yy} \frac{\partial m}{\partial y} - D_{yx} \beta' \frac{\partial n}{\partial x} - D_{yx} \frac{\partial m}{\partial x}$$
(39)

Here we take into account that $\vec{E} = \{E, 0, 0\}$, $\vec{m} = \{0, 0, m\}$ are the electric field and spin accumulation correspondently, $D_{\alpha\beta}$ are the components of diffusion coefficient tensors. Off-diagonal components D_{xy} and D_{yx} of these tensors are proportional to the spin-orbit interaction and they are antisymmetrical in the x - y transposition. For a metal with the cubic symmetry $\sigma_{xx} = \sigma_{yy}$, $D_{xx} = D_{yy} \equiv D_0$. Then we insert Eq. (36)-(39) into Eq. (34) and Eq. (35) and after some manipulations we obtain two equations:

$$\Delta n = -\beta' \Delta m \tag{40}$$

$$\beta' \Delta n + \Delta m = \frac{m}{\tau_{sf}} \tag{41}$$

And for $\tau_{sf} D_0(1 - \beta'^2) = \lambda_{sf}^2$:

$$\Delta m - \frac{m}{\lambda_{sf}^2} = 0 \tag{42}$$

For the cylindrical defect shape it is convenient to search for solution in polar coordinates so we can rewrite Eq. (42):

$$\frac{1}{r}\frac{\partial}{\partial r}\left(r\frac{\partial m}{\partial r}\right) + \frac{1}{r^2}\frac{\partial^2 m}{\partial \varphi^2} - \frac{m}{\lambda_{sf}^2} \equiv \frac{\partial^2 m}{\partial r^2} + \frac{1}{r}\frac{\partial m}{\partial r} + \frac{1}{r^2}\frac{\partial^2 m}{\partial \varphi^2} - \frac{m}{\lambda_{sf}^2} = 0$$
(43)

where φ is the angle between x-axe and the radius-vector \vec{r} with the coordinates (x, y).

The solution of Eq. (43) is:

$$m = m_1(r) m_2(\varphi) \tag{44}$$

$$m_2(\varphi) = A_{1n} \cos n\varphi + A_{2n} \sin n\varphi \tag{45}$$

As $\frac{\partial^2 m_2}{\partial \varphi^2} = -m_2 n^2$, Eq. (43) can be transformed:

$$m_2(\varphi) \left[\frac{\partial^2 m_1}{\partial r^2} + \frac{1}{r} \frac{\partial m_1}{\partial r} - \left(\frac{1}{\lambda_{sf}^2} + \frac{n^2}{r^2} \right) m_1 \right] = 0$$
(46)

The solution of Eq. (46) is⁵:

$$m_1(r) = B_k K_k \left(\frac{r}{\lambda_{sf}}\right) \tag{47}$$

$$m = \sum_{n} \left(A_{1n} \cos n\varphi + A_{2n} \sin n\varphi \right) K_k \left(\frac{r}{\lambda_{sf}}\right)$$
(48)

where $K_k(\frac{r}{\lambda_{sf}})$ is the solution of the modified Bessel equation⁵.

From Eq. (40) it follows that:

$$n = -\beta' m + n_0 \tag{49}$$

$$\Delta n_0 = 0 \tag{50}$$

For n_0 the solution is:

$$n_0 = \sum_n \left(C_{1n} \cos n\varphi + C_{2n} \sin n\varphi \right) \frac{1}{r^n} \tag{51}$$

Taking into account Eq. (40) we can rewrite Eq. (36) and Eq. (37):

$$j_e^x = \sigma_{xx}E - D_{xx}\frac{\partial n_0}{\partial x} - D_{xy}\frac{\partial n_0}{\partial y}$$
(52)

$$j_e^y = \sigma_{yx} E - D_{yy} \frac{\partial n_0}{\partial y} + D_{yx} \frac{\partial n_0}{\partial x}$$
(53)

Now it is convenient to use the polar coordinate system and to write down r- and φ -projections of the currents. Then we can use the boundary conditions to find unknown coefficients. These projection are:

$$j_{re}^{0} = \sigma_{xx} E \cos \varphi + \sigma_{xy} E \sin \varphi \tag{54}$$

(usual term)

$$\delta j_{re} = -D_{xx} \frac{\partial n_0}{\partial x} \cos \varphi - D_{xy} \frac{\partial n_0}{\partial y} \cos \varphi - D_{yy} \frac{\partial n_0}{\partial y} \sin \varphi + D_{xy} \frac{\partial n_0}{\partial x} \sin \varphi$$
(55)

(additional diffusion term)

Now we will make some transformations:

$$\frac{\partial n}{\partial x} = \frac{\partial n}{\partial r}\frac{\partial r}{\partial x} + \frac{\partial n}{\partial \varphi}\frac{\partial \varphi}{\partial x}$$
(56)

$$\frac{\partial n}{\partial y} = \frac{\partial n}{\partial r}\frac{\partial r}{\partial y} + \frac{\partial n}{\partial \varphi}\frac{\partial \varphi}{\partial y}$$
(57)

Using the expressions for derivatives of r, φ over x, y, which is not too difficult to obtain, we write down the charge and spin currents in polar coordinates:

$$\delta j_{re} = -D_0 \left[\cos \varphi \left(\frac{\partial n}{\partial r} \frac{\partial r}{\partial x} + \frac{\partial n}{\partial \varphi} \frac{\partial \varphi}{\partial x} \right) + \sin \varphi \left(\frac{\partial n}{\partial r} \frac{\partial r}{\partial y} + \frac{\partial n}{\partial \varphi} \frac{\partial \varphi}{\partial y} \right) \right] - D_{xy} \left[\cos \varphi \left(\frac{\partial n}{\partial r} \frac{\partial r}{\partial x} + \frac{\partial n}{\partial \varphi} \frac{\partial \varphi}{\partial x} \right) - \sin \varphi \left(\frac{\partial n}{\partial r} \frac{\partial r}{\partial y} + \frac{\partial n}{\partial \varphi} \frac{\partial \varphi}{\partial y} \right) \right]$$
(58)
$$= -D_0 \frac{\partial n}{\partial r} - D_{xy} \frac{\partial n}{r \partial \varphi}$$

$$\delta j_{rm}^n = -D_0 \beta' \frac{\partial n}{\partial r} - D_{xy} \beta' \frac{\partial n}{r \partial \varphi}$$
(59)

$$\delta j_{rm}^m = -D_0 \frac{\partial m}{\partial r} - D_{xy} \frac{\partial m}{r \partial \varphi} \tag{60}$$

$$\delta j_{rm}^0 = \beta \sigma_{xx} E \cos \varphi + \beta \sigma_{yx} E \sin \varphi \tag{61}$$

To find the unknown coefficients in Eq. (48) and Eq. (51) we will use the boundary conditions on the surface of the cylinder representing that r-projection of currents are equal to zero:

$$j_{R0}^{n} + \delta j_{R}^{n} = 0 \Rightarrow D_{0} \frac{\partial n_{0}}{\partial r}|_{r=R} + D_{xy} \frac{\partial n_{0}}{R \partial \varphi}|_{r=R} = -D_{0} \sum_{n} \left(C_{1n} \cos n\varphi + C_{2n} \sin n\varphi\right) \frac{n}{R^{n+1}} - D_{xy} \sum_{n} \left(C_{1n} \sin n\varphi - C_{2n} \cos n\varphi\right) \frac{n}{R^{n+1}}$$

$$(62)$$

It gives us the system

$$\sigma_{xx}E = -R^{-2} \left(D_0 C_{11} - D_{xy} C_{21} \right) \tag{63}$$

$$\sigma_{xy}E = R^{-2} \left(D_{xy}C_{11} + D_0 C_{21} \right) \tag{64}$$

with solution

$$C_{11} = -\frac{D_0 \sigma_{xx} - D_{xy} \sigma_{xy}}{D_0^2 + D_{xy}^2}, C_{21} = \frac{D_0 \sigma_{xy} + D_{xy} \sigma_{xx}}{D_0^2 + D_{xy}^2}$$
(65)

$$n_0 = -\frac{R^2 E}{r} \frac{(D_0 \sigma_{xx} - D_{xy} \sigma_{xy}) \cos \varphi - (D_0 \sigma_{xy} + D_{xy} \sigma_{xx}) \sin \varphi}{D_0^2 + D_{xy}^2}$$
(66)

Spin current r-projection is also zero, and we can write down:

$$j_{R}^{0m} + \delta j_{R}^{m} = 0 \Rightarrow \beta E \left(\sigma_{xx} \cos \varphi - \sigma_{xy} \sin \varphi \right) = D_{0} \frac{\partial m}{\partial r} |_{r=R} + D_{xy} \frac{\partial m}{R \partial \varphi} |_{r=R}$$
$$= D_{0} \left(A_{11} \cos \varphi + A_{21} \sin \varphi \right) \frac{\partial}{\partial r} K_{1} \left(\frac{r}{\lambda_{sf}} \right) |_{r=R} + D_{xy} \left(-A_{11} \sin \varphi + A_{21} \cos \varphi \right) \frac{1}{R} K_{1} \left(\frac{R}{\lambda_{sf}} \right)$$
(67)

Then we use some properties of Bessel functions⁵:

$$K_{1}(x) = \lim_{\nu \to 0} \frac{\pi}{2\sin\pi(\nu+1)} \left(I_{\nu-1} - I_{\nu+1} \right) = -\lim_{\nu \to 0} \frac{\pi}{\sin\pi\nu} \frac{2\nu}{x} I_{\nu}(x) = -\frac{I_{0}(x)}{x}$$
(68)

$$\frac{\partial K_1\left(x\right)}{\partial x} = \lim_{\nu \to 0} \frac{\pi}{2\sin\pi\left(\nu+1\right)} \frac{\partial}{\partial x} \left(I_{\nu-1} - I_{\nu+1}\right) = -\lim_{\nu \to 0} \frac{\pi}{\sin\pi\nu} \frac{2\nu}{x} \frac{\partial}{\partial x} I_{\nu}\left(x\right) = -\frac{I_1\left(x\right)}{x} \quad (69)$$

where $x \equiv \frac{r}{\lambda_{sf}}, \frac{\partial x}{\partial r} = \frac{1}{\lambda_{sf}}$. Inserting Eq. (68)-(69) in Eq. (67) we get:

$$\beta E \left(\sigma_{xx} \cos \varphi - \sigma_{xy} \sin \varphi\right) = -D_0 \left(A_{11} \cos \varphi + A_{21} \sin \varphi\right) \frac{I_1}{R} + D_{xy} \left(A_{11} \sin \varphi - A_{21} \cos \varphi\right) \frac{I_0 \lambda_{sf}}{R^2}$$
(70)

and it follows that:

$$\beta E \sigma_{xx} = -D_0 A_{11} \frac{I_1}{R} - D_{xy} A_{21} \frac{I_0 \lambda_{sf}}{R^2}$$
(71)

-

$$\beta E \sigma_{xy} = -D_{xy} A_{11} \frac{I_0 \lambda_{sf}}{R^2} - D_0 A_{21} \frac{I_1}{R}$$
(72)

$$A_{11} = -\frac{\beta E R^2 \left(\sigma_{xx} D_0 I_1 \left(\frac{r}{\lambda_{sf}}\right) R + \sigma_{xy} D_{xy} I_0 \left(\frac{r}{\lambda_{sf}}\right) \lambda_{sf}\right)}{\left(D_0 I_1 \left(\frac{r}{\lambda_{sf}}\right) R\right)^2 + \left(D_{xy} I_0 \left(\frac{r}{\lambda_{sf}}\right) \lambda_{sf}\right)^2}$$
(73)

$$A_{21} = -\frac{\beta E R^2 \left(\sigma_{xx} D_{xy} I_0\left(\frac{r}{\lambda_{sf}}\right) \lambda_{sf} - \sigma_{xy} D_0 I_1\left(\frac{r}{\lambda_{sf}}\right) R\right)}{\left(D_0 I_1\left(\frac{r}{\lambda_{sf}}\right) R\right)^2 + \left(D_{xy} I_0\left(\frac{r}{\lambda_{sf}}\right) \lambda_{sf}\right)^2}$$
(74)

$$m = -\frac{\beta E R^2 \lambda_{sf} I_0 \left(\frac{r}{\lambda_{sf}}\right)}{r \left\{ \left(D_0 I_1 \left(\frac{r}{\lambda_{sf}}\right) R \right)^2 + \left(D_{xy} I_0 \left(\frac{r}{\lambda_{sf}}\right) \lambda_{sf} \right)^2 \right\}} \times \left\{ \cos \varphi \left(\sigma_{xx} D_0 I_1 \left(\frac{r}{\lambda_{sf}}\right) R + \sigma_{xy} D_{xy} I_0 \left(\frac{r}{\lambda_{sf}}\right) \lambda_{sf} \right) + \sin \varphi \left(\sigma_{xx} D_{xy} I_0 \left(\frac{r}{\lambda_{sf}}\right) \lambda_{sf} - \sigma_{xy} D_0 I_1 \left(\frac{r}{\lambda_{sf}}\right) R \right) \right\}$$
(75)

Now we can define the additional Hall field due to this cylindrical interface defect considering that Hall electrodes are the surfaces with coordinates y = a and y = -a. This field is proportional to n(a) - n(-a), $n = -\beta' m + n_0$, $r = \frac{a}{|\sin \varphi|}$. After integrating over φ from 0 to π for the left surface and from π to 2π for the right one we will have:

$$n_0(a) - n_0(-a) = 2\frac{ER^2}{a} \int_0^{\pi} d\varphi \frac{\sin^2 \varphi \left(D_{xy} \sigma_{xx} + D_0 \sigma_{xy} \right)}{D_0^2 + D_{xy}^2} = \frac{\pi ER^2 \left(D_{xy} \sigma_{xx} + D_0 \sigma_{xy} \right)}{a \left(D_0^2 + D_{xy}^2 \right)}$$
(76)

The second term due to $-\beta' m$ is:

$$n_m(a) - n_m(-a) = \frac{2\beta\beta' ER^2}{a} \int_0^\pi d\varphi \frac{\sin^2\varphi \left(\sigma_{xx} D_{xy} I_0\left(\frac{r}{\lambda_{sf}}\right)\lambda_{sf} - \sigma_{xy} D_0 I_1\left(\frac{r}{\lambda_{sf}}\right)R\right)}{\left(D_0 I_1\left(\frac{r}{\lambda_{sf}}\right)R\right)^2 + \left(D_{xy} I_0\left(\frac{r}{\lambda_{sf}}\right)\lambda_{sf}\right)^2}$$
(77)

At last, we have to multiply Eq. (76) and Eq. (77) by the concentrations of defects and electron charge.

IV. CONCLUSION

It was shown that due to the additional scattering of electrons on the defects of the metal-insulator interfaces the total conductance decreases. From Eq. (28) it follows that for small values of the ratio $\frac{a}{l}$ the bulk conductivity is completely suppressed and effective conductivity is proportional to the effective scattering length on the interfaces instead of the bulk mean free path. Hall conductivity, if we don't take into account the additional scew-scattering on the interface, decreases with decreasing the thickness of the ferromagnetic metallic layer. However the contribution to the Hall conductivity due to the additional scew-scattering on the interface increases. So the important characteristic of the considered device, Hall angle $\frac{\sigma_{xy}}{\sigma_{xx}} = \frac{\rho_{xy}}{\rho_{xx}}$, is larger for the thin ferromagnetic layer compared to the bulk layer. Besides that, the influence of insulator columns penetrating into the metallic layer may further increase the value of the Hall effect.

Acknowledgments

N. Ryzhanova and A. Vedyayev are grateful to SPINTEC for hospitality. This work was partially supported by the Russian Foundation for Basic Research.

- ¹ J. S. Moodera, L. R. Kinder, T. M. Wong and R. Meservey, Phys. Rev. Lett. **74**, 3273 (1995).
- ² J. C. Slonczewski, J. Magn. Magn. Mat. **L1**, 159 (1996).
- ³ R. Karplus and J. M. Luttinger, Phys. Rev. **95**, 1154 (1954).
- ⁴ S. Zhang, P. M. Levy and A. Fert, Phys. Rev. Lett. 88, 236601 (2002).
- ⁵ A. N. Tikhonov and A. A. Samarskii, *Equations of Mathematical Physics* (PERGAMON PRESS, Oxford-London, New-York, Paris, 1963), p. 656.