Learning-Based Compress-and-Forward Schemes for the Relay Channel

Ezgi Ozyilkan*, Graduate Student Member, IEEE, Fabrizio Carpi*, Graduate Student Member, IEEE, Siddharth Garg, Member, IEEE, Elza Erkip, Fellow, IEEE,

Abstract—The relay channel, consisting of a source-destination pair along with a relay, is a fundamental component of cooperative communications. While the capacity of a general relay channel remains unknown, various relaying strategies, including compress-and-forward (CF), have been proposed. In CF, the relay forwards a quantized version of its received signal to the destination. Given the correlated signals at the relay and destination, distributed compression techniques, such as Wyner-Ziv coding, can be harnessed to utilize the relavto-destination link more efficiently. Leveraging recent advances in neural network-based distributed compression, we revisit the relay channel problem and integrate a learned task-aware Wyner-Ziv compressor into a primitive relay channel with a finite-capacity out-of-band relay-to-destination link. The resulting neural CF scheme demonstrates that our compressor recovers binning of the quantized indices at the relay, mimicking the optimal asymptotic CF strategy, although no structure exploiting the knowledge of source statistics was imposed into the design. The proposed neural CF, employing finite order modulation, operates closely to the rate achievable in a primitive relay channel with a Gaussian codebook. We showcase the advantages of exploiting the correlated destination signal for relay compression through various neural CF architectures that involve end-to-end training of the compressor and the demodulator components. Our learned task-oriented compressors provide the first proofof-concept work toward interpretable and practical neural CF relaying schemes.

Index Terms—relay channel, Wyner–Ziv source coding, decoder-only side information, task-aware compression, binning.

I. INTRODUCTION

The relay channel, as introduced by van der Meulen [2], is a building block of multi-user communications. In this model, a relay facilitates communication between a source and a destination by forwarding its "overheard" received signal to the destination. As such, the relay channel comprises a broadcast channel, from the source to both the relay and the destination, and a multiple access channel, from both the source and the relay to the destination. The relay channel forms the foundation of cooperative networking, which has been shown to be effective in mitigating fading [3], [4], increasing data rates [5], and managing interference [6]. With

The preliminary version of this work is under review for a conference publication [1]. This work was supported in part by the NYU WIRELESS Industrial Affiliates Program, and by the NSF grants #1925079 and #2003182. (Corresponding authors: Ezgi Ozyilkan and Fabrizio Carpi.)

E. Ozyilkan, F. Carpi, S. Garg and E. Erkip are with the Department of Electrical and Computer Engineering, New York University, Brooklyn, NY (emails: {ezgi.ozyilkan, fabrizio.carpi, siddharth.garg, elza}@nyu.edu).

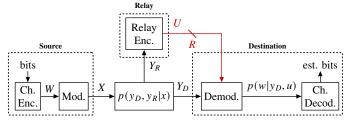


Fig. 1: The *primitive* relay channel (PRC) under consideration. The red link denotes out-of-band relaying between the relay and the destination.

the advent of 6G, new forms of relaying and cooperation are envisioned for communicating in highly dynamic settings [7], [8].

Despite decades of research, the capacity of the general relay channel is still unknown to this day. Cover and El Gamal [9] provided upper and lower bounds for the general relay channel by invoking information theoretic achievability and converse arguments. These bounds coincide only in a few special cases, such as the physically degraded Gaussian relay channel. Even though optimum relaying strategies are not known in general, various effective relaying techniques have been proposed, which can be broadly categorized into two main classes: *decode-and-forward* (DF) and *compress-and-forward* (CF); see [9] for a detailed analysis of DF, CF, their variations and combinations. While DF is known to be efficient in certain scenarios [5], its achievable rate is bounded by the capacity of the source-to-relay channel since the relay is required to perfectly decode the source information.

On the other hand, in CF, the relay refrains from directly decoding the source and instead, compresses its received signal to send to the destination. Upon reception of the compression index, the destination combines it with its own received signal to decode the source information. Given that the received signals at the relay and destination are correlated, the relay can leverage distributed compression techniques to reduce the compression rate without requiring explicit knowledge of the received signal at the destination. As such, it can utilize Wyner-Ziv (WZ) source coding [10], also known as source coding with decoder-only side information, to efficiently describe its received signal. Unlike DF, CF relaying consistently outperforms direct transmission since the relay always aids in communication, even when the source-torelay channel is poor. For additional discussion on scenarios where CF has been proven to be optimal, we direct readers to [11]. Despite its benefits, the limitations of practical WZ

^{*}Equal contribution.

implementations operating in the finite blocklength regime have hampered the widespread use of CF relaying.

In this paper, drawing on recent advances in neural distributed compression [12], [13], we revisit practical CF design and illustrate the potentials of learning for reaping the benefits of CF. To highlight design constraints for CF, we focus on the *primitive* relay channel (PRC) [14], depicted in Fig. 1, where there is an orthogonal (out-of-band) noiseless link of rate *R* connecting the relay to the destination. Our main contributions are summarized as follows:

- We present learned CF relaying schemes for the Gaussian PRC that are based on task-aware neural distributed compressors, where the task is to maximize the source-to-destination communication rate. We provide several architectures, differing in the way the distributed compression is carried out. Each of these schemes consists of a compressor at the relay and (soft) demodulator at the destination, both of which are learned in an end-to-end fashion.
- We offer post-hoc interpretations of the resulting neural CF schemes on some representative modulation schemes. Through visualizations, we show that the task-aware neural relay quantizer exhibits *binning* (grouping) in the source space, which is known to be information theoretically optimal. In addition, we illustrate explainable decision boundaries for the learned demodulator at the destination. These structures emerge from learning, not from design choices based on system parameters.
- Using a comprehensive set of experimental results, we evaluate the performance of our neural CF strategies both in terms of communication and error rates. Comparison with theoretical benchmarks suggests the effectiveness of our learning-based relaying frameworks.
- We provide a detailed analysis of robustness to varying signal-to-noise ratios (SNRs) both at the relay and the destination. We empirically demonstrate that training over a range of SNRs enables the resulting CF strategy to maintain good performance across the range of interest.

Overall, our learned CF framework represents the first proof-of-concept investigation towards practical and robust CF relaying, with the added benefit of yielding interpretable results.

A few comments are in order regarding our motivation for considering the PRC. Firstly, the PRC offers a scenario where the compressed relay signal can be readily transmitted to the destination. Compared to the general relay channel, the PRC model decouples the relay transmission from that of the source, allowing a natural setting to study CF. Note that the PRC model represents the simplest channel coding problem, viewed from the source's perspective, with a rate constraint among the two receiving terminals (relay and destination). Simultaneously, it also encapsulates the simplest compression problem, viewed from the relay's perspective, for enabling channel coding between the source and the destination. Secondly, PRC provides a good model for scenarios in which a different wireless or wired interface is used for relaying, such

as base station cooperation. Finally, the relaying strategies developed for the PRC can be extended to a more general relay channel model by incorporating the multi-access reception at the destination. We also note that CF relaying is optimal for the PRC if the relay is unaware of the source codebook, also known as *oblivious* relaying [15]. The oblivious setting is well-suited to the learning framework, in which the relay is not explicitly informed about the transmission strategy used by the source. Rather, a data-driven relay trains its compressor based on samples of its channel output.

There is limited literature addressing practical CF designs, e.g., [16], [17]. Both of these works proposed entropyconstrained scalar quantizer designs with binary phase shift keying (BPSK) modulation for the half-duplex Gaussian relay channel, with [16] considering lossless Slepian-Wolf (SW) coded nested quantization as a practical form of WZ compression (following the WZ compressor proposed in [18]), and [17] not taking into account the side information at the destination while quantizing at the relay. In addition, these works relied on handcrafted and analytical solutions, thereby constraining their generalization to more complex communication settings. Unlike some of the previous distributed compression work (e.g., [18], [19]) or the aforementioned relay quantizer designs, our proposed CF strategies neither enforce any specific structure onto the model nor assume prior knowledge about the source-to-destination communication strategies or link qualities.

Recent learning approaches for the relay channel [20]-[22] considered a joint source-channel setting, where the first two focused on image transmission via joint sourcechannel coding, while the last one targeted text communication utilizing attention-based transformer architectures. Our paper, in contrast, concentrates only on the channel part and addresses an important open problem in the cooperative communications literature, namely how to make CF practical. While our learned CF framework is built upon those of [12], [23], [24], an important distinction is that in CF, the goal is to facilitate source-to-destination communication, and not to reconstruct the relay signal per se. In fact, it is demonstrated in [17] that relay compression that minimizes mean squared error distortion can be significantly suboptimal. We refer the reader to [13] for an overview of distributed compression and practical designs, including those based on neural networks, that focus on signal reconstruction.

This paper is organized as follows. The system model is explained in Sec. II. The proposed neural CF schemes and learning procedures are described in Sec. III. Extensive numerical results are presented in Sec. IV. Conclusion and future work are discussed in Sec. V.

II. SYSTEM MODEL

In this section, we introduce the PRC model (Fig. 1) and provide an achievable rate for CF, which is tight for oblivious relaying. Next, we explain the performance criterion we adopt for testing relaying schemes that involve task-aware neural distributed compressors.

A. Primitive Relay Channel (PRC)

We consider the PRC setup [14], illustrated in Fig. 1. The Gaussian PRC, which we study in this paper, is given by:

$$Y_R = h_R X + N_R,$$

$$Y_D = h_D X + N_D,$$
(1)

where X denotes the signal transmitted by the source, Y_R and Y_D denote the received signals at the relay and the destination, and h_R and h_D are the corresponding channel gains, respectively. The noise components, N_R and N_D , are independent of one another and of X.

In this work, we consider both real and complex-valued channels. For the real-valued channel, without loss of generality, we consider $X, h_R, h_D \in \mathbb{R}, N_R \sim \mathcal{N}(0, 1)$ and $N_D \sim \mathcal{N}(0, 1)$. For the complex-valued channel, we assume $X, h_R, h_D \in \mathbb{C}, N_R \sim \mathcal{C}\mathcal{N}(0, 1)$ and $N_D \sim \mathcal{C}\mathcal{N}(0, 1)$. Note that by allowing for arbitrary (h_R, h_D) , one can incorporate the effect of different SNRs for the source-to-relay and source-to-destination links. As customary, we consider communication over a blocklength of n, with n asymptotically large, and i.i.d. noise. For brevity, we omit the time index in (1). The out-of-band relay-to-destination channel is represented by a link with relay rate R bits/channel use.

For a general PRC $p(y_D, y_R|x)$ with an oblivious relay, where the relay is agnostic to the codebook shared by source and destination, it was shown that the capacity can be attained by the CF strategy with time sharing [15]. Without timesharing, the following rate C is achievable [15]:

$$C = \max I(X; Y_D, U), \tag{2}$$

s.t.
$$R \ge I(Y_R; U \mid Y_D),$$
 (3)

where maximization is with respect to the distribution $p(x)p(u|y_R)$. Here, U corresponds to the relay's compressed description of Y_R , and the rate constraint in (3) coincides with the one that emerges in WZ rate–distortion function [10]. Recall that in CF, the relay regards its received signal Y_R as an unstructured random process jointly distributed with the signal received at the destination Y_D . This enables the relay to exploit WZ compression [10], to efficiently describe its received signal. We note that the capacity of the PRC without oblivious relaying constraint is still not fully characterized [15].

For the real-valued Gaussian PRC in (1), the following CF rate is achieved with Gaussian input under power constraint $\mathbb{E}[|X|^2] \leq P$ [15]:

$$C_{\text{CF}} = \frac{1}{2} \log_2 \left(1 + \gamma_D + \frac{\gamma_R}{1 + \frac{1 + \gamma_D + \gamma_R}{(2^{2R} - 1)(\gamma_D + 1)}} \right), \tag{4}$$

where $\gamma_D = |h_D|^2 P$ and $\gamma_R = |h_R|^2 P$ are SNRs at the destination and at the relay, respectively. Note that, in the case of a complex-valued PRC, the factor of 1/2 in (4) is removed. It is shown in [15] that while the Gaussian input is not necessarily optimal, the rate in (4) is at most 1/2 bit away from the capacity of the Gaussian PRC, even if the relay is not oblivious. Hence, we will use (4) as a benchmark for our learned CF communication rates.

B. Performance Criterion

For our learning-based CF frameworks, we assume a finite order modulation such that an index $W \in \{1, ..., |X|\}$, which represents the output of the channel encoder, is mapped to a symbol $X \in \mathcal{X}$, where $\mathcal{X} \subset \mathbb{R}$ (or, $\mathcal{X} \subset \mathbb{C}$ for complex-valued signals) is a constellation of cardinality |X|. We consider a fixed modulation scheme with equally likely symbols, and do not optimize over the constellation X or over the distribution p(x). Incorporating the learned probabilistic and geometric constellation shaping [25] into our neural CF frameworks is beyond the scope of this work. Our goal is to jointly learn the encoder at the relay, which outputs a compressed description U, and the (soft) demodulator at the destination, which outputs a probability distribution on W (Fig. 1) that maximize the mutual information $I(X; Y_D, U)$ subject to the relay rate constraint R, as in (2) and (3). We assume the availability of good channel codes to be used in conjunction with the modulation scheme, and as such the mutual information $I(X; Y_D, U)$ can be viewed as a CF achievable rate. In Sec. III-C, we will discuss how this performance criterion is incorporated into the objective function used in the learning process.

III. NEURAL COMPRESS-AND-FORWARD (CF) SCHEMES

In this section, by leveraging universal function approximation capability of artificial neural networks (ANNs) [26], [27], we propose three neural CF schemes to be employed in the PRC shown in Fig. 1. We describe these schemes in detail in Sec. III-A and provide design insights in Sec. III-B. Objective function and implementation details are discussed in Sec. III-C. As detailed in in Sec. II-B, the modulation scheme remains fixed throughout. On the other hand, the relay's encoder, employing CF strategy, and the destination's demodulator will be parameterized using ANNs, which will undergo joint optimization in an end-to-end manner.

A. Neural CF Architectures

Building onto neural distributed compressors proposed in [12], we consider learning-based CF schemes that include neural one-shot WZ compressors (with side information Y_D at the destination), paired with either a classic entropy coder (EC) or a SW coder, at the relay. We will name these two variants as marginal (marg.) and conditional (cond.) formulations, respectively. As a benchmark, we also consider a neural one-shot point-to-point (p2p) compressor coupled with a classic EC. All of these learned compressors are combined with a neural demodulator available at the destination, which has access to the side information Y_D .

The overall proposed learned CF relaying architectures are illustrated in Fig. 2. The encoder's ANN at the relay is denoted by $e_{\theta}(\cdot)$, with θ representing its parameters; the probability distribution of the relay encoder's output (which is then used by the EC or SW coder) is modeled with q_{ζ} , parameterized by ζ ; the demodulator's ANN is $p_{\phi}(w|y_D, e_{\theta}(y_R))$, where ϕ denotes its parameters. The mapping defined by the demodulator p_{ϕ} represents the

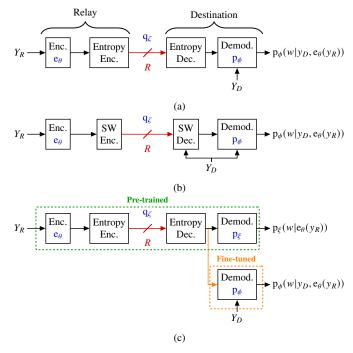


Fig. 2: The three proposed neural CF schemes: (a) and (b) are based on marginal (marg.) and conditional (cond.) formulations, (coupled with classic either entropy or Slepian-Wolf (SW) coder) respectively; (c) is the point-to-point (p2p) scheme. The learned parameters are indicated in blue. Note that the schemes in (a) and (b) operationally correspond to task-aware neural Wyner–Ziv compressors, since the encoder can exploit the side information Y_D at the receiver side. In (c), neither parameters of e_θ and q_ζ are updated during the finetuning step (only p_ϕ is learned). In the split I-Q variants of each scheme (not depicted), we have two separate encoders that compress in-phase and quadrature components of the complex-valued signal independently. Wherever we present relevant experiments, we label the depicted respective scheme illustrated in this figure as joint I-Q, indicating a single encoder for both in-phase and quadrature components.

posterior probability over the alphabet $\{1,\ldots,|\mathcal{X}|\}$ (soft decision), which serves as an approximation of the true posterior distribution $p(w|y_D, e_\theta(y_R))$. In the learning process of a point-to-point compressor, as shown in Fig. 2c, we initially train a demodulator $p_\xi(w|e_\theta(y_R))$ to prevent this neural compressor from utilizing the side information Y_D during training. The pre-trained point-to-point neural compressor as such (highlighted in green) is then used as input for fine-tuning the demodulator $p_\phi(w|y_D, e_\theta(y_R))$, which incorporates side information (highlighted in orange).

We set the relay encoder's output as $U \triangleq e_{\theta}(Y_R)$ as in Fig. 1. Envisioning a practical scheme, we have U as discrete. Specifically, we have that $e_{\theta}(Y_R) \in \{1, ..., K\}$, where K is a model parameter. This parameter K is chosen large enough to guarantee sufficient support for the encoder output. To facilitate the learning process of the encoder, we will use a probabilistic model for $e_{\theta}(Y_R)$ during training. We set the encoder output in a deterministic way, as in [12], that is $u = \arg\max_{k \in \{1, ..., K\}} e_{\theta}(y_R)$ for a given $Y_R = y_R$. Note that the encoder e_{θ} operates in an unordered *categorical* space, outputting one of the categories of the quantization index

 $k \in \{1, ..., K\}$ for each input realization.

Similar to [12], without loss of generality, we define the probabilistic models $e_{\theta}(Y_R)$ (during training) and q_{ζ} as discrete distributions with probabilities as follows:

$$P_k = \frac{\exp \alpha_k}{\sum_{i=1}^K \exp \alpha_i},\tag{5}$$

for $k \in \{1, ..., K\}$. The unnormalized log-probabilities (*logits*) α_i are either directly treated as learnable parameters or computed by ANNs as functions of the conditioning variable. We note that the lossless compression rates induced by the models q_{ζ} are attainable with high-order classic EC [28] or SW coder [29], operating on discrete values.

For experiments involving complex-valued modulation schemes, the CF architectures depicted in Fig. 2 compress the in-phase (i.e. real) and quadrature (i.e. imaginary) components of Y_R jointly. We also explore the variants of these architectures illustrated in Fig. 2 (not shown), where the inphase and quadrature components are given as input to two separate encoders, each of which has parameters of its own. The compression rate in this case is computed as the sum of the rates achieved by the in-phase and the quadrature entropy coding schemes (involving either classic EC or SW coders for both). Similar to the architectures outlined in Fig. 2, we still employ a single demodulator p_{ϕ} for all these variants, which takes as input the two indices coming from the compressed representations of the in-phase and the quadrature components, along with the side information Y_D . We will refer to these architectural configurations as the split I-Q variants, whereas we will name the original architectures shown in Fig. 2 as the joint I-Q versions.

Although joint compression of in-phase and quadrature components using schemes illustrated in Fig. 2 should, in principle, outperform independent processing as in the split I-Q variant, we argue that incorporating domain knowledge into the design, especially when training learning-based schemes, can sometimes facilitate finding the optimal solution for the algorithm. This will be further clarified in Sec. IV-B.

We refer the readers to Sec. III-C for further details on the training procedure.

B. Rationale Behind Our Design Choices

While the popular class of neural image compressors (e.g., [30]–[32]) seems well-suited for distributed compression, and more specifically for the WZ problem, analysis in [24] reveals that it fails to learn efficient many-to-one mappings exploiting the side information. Consequently, these popular schemes do not recover proper binning schemes, which are known to be optimal in the asymptotic setting [10], for abstract exemplary sources (such as the quadratic-Gaussian case), severely limiting their compression efficiency. In [24], it is hypothesized that this limitation stems from the inherent spectral bias [33] of the popular class of neural compressors. This spectral bias arises because the encoder outputs operate on the real line. This inherently favors learning smooth functions, consequently hindering these neural compressors from capturing highly discontinuous functions and many-toone mappings such as binning.

Based on this, our proposed learning-based CF schemes, as in the case of the learned WZ compressors [12], [24], operate directly within an unordered *categorical* space, similar to traditional vector quantization. Our neural relay compressors are, therefore, in the form of entropy-constrained vector quantizers that can more easily leverage correlated signal available at the destination. Note that this is in contrast to the popular class of neural compressors [30]–[32], where each of the dimensions at the encoder output is subjected to entropy-constrained scalar quantization in an ordered transform space operating on real line.

The design choices explained in Sec. III-A maintain the parametric families in their most general form, avoiding any unnecessary imposition of structure. In particular, these would enable the model e_{θ} to recover, when necessary, quantization schemes featuring discontiguous quantization bins, reminiscent of the *random binning* operation in the achievability of the WZ theorem [10], which also appears in the CF relaying strategy [9], [15].

C. Objective Function

In contrast to prior works on neural distributed compression [12], which focus on minimizing the *distortion* in the reconstruction of the input source in tandem with variable rate entropy coding, our goal in this work is to optimize the operational trade-off between relay-to-destination compression rate and source-to-destination communication rate in the PRC setup, underscoring the task-aware nature of the relay compressor design.

For our objective function, building onto the relay rate in (3), we first consider the following upper bound:

$$I(Y_R; U \mid Y_D) \le H(U \mid Y_D), \tag{6}$$

$$\leq \mathbb{E}\left[-\log_2 \mathbf{q}_{\zeta}(\mathbf{e}_{\theta}(y_R))\right] \stackrel{\Delta}{=} \tilde{R},$$
 (7)

where \tilde{R} represents an operational upper bound on the relay's *compression* rate, which is limited by R. The inequality in (7) is due to the fact that the cross-entropy is larger or equal to entropy [34, Theorem 5.4.3]. Here, \tilde{R} encapsulates the compression rate of a relay quantizer having a one-shot encoder coupled with high-order entropy coder over large blocks of the quantized source.

Similarly, we also establish a lower bound based on the achievable rate in (2) as follows:

$$I(X; Y_D, U) = H(W) - H(W \mid Y_D, U),$$
 (8)

$$\geq \log(|\mathcal{X}|) - \tilde{D},\tag{9}$$

where $\tilde{D} \stackrel{\triangle}{=} \mathbb{E} \left[-\log(p_{\phi}(x|y_D, e_{\theta}(y_R))) \right]$, and (9) is a lower bound on the source-to-destination *communication* rate C from (2). Here, (8) follows from X being a one-to-one deterministic function of W, and (9) is again due to crossentropy being larger or equal to entropy. Since we have a fixed modulation scheme and do not perform any probabilistic shaping, we have $H(W) = H(X) = \log(|X|)$ in (9).

For a demodulator making hard decisions as:

$$\hat{W} = \arg \max_{w \in \{1, ..., |X|\}} p_{\phi}(w|y_D, e_{\theta}(y_R)), \tag{10}$$

the corresponding symbol error rate (SER) is defined as:

$$SER = P(W \neq \hat{W}). \tag{11}$$

Since minimizing the cross-entropy \tilde{D} is known to be a surrogate for maximizing the accuracy of classification (that is symbol detection) [35], minimizing \tilde{D} also operationally corresponds to minimizing SER.

Building onto the above bounds, the training objective of all the proposed neural CF relaying schemes depicted in Fig. 2 can be described by the following loss function:

$$L(\theta, \phi, \zeta) = \tilde{R} + \lambda \tilde{D}, \tag{12}$$

where \tilde{R} and \tilde{D} are from (7) and (9) respectively, and $\lambda > 0$ controls the trade-off. The optimized e_{θ} , q_{ζ} and p_{ϕ} models, parameterized by θ , ζ and ϕ , yield the ANN-based encoder, EC or SW coder, and demodulator component, respectively. The upper bound in (7) corresponds to the compression rate achievable by a CF relaying scheme employing a one-shot task-aware encoder e_{θ} and demodulator p_{ϕ} , both coupled with an entropy code based on q_{ζ} (either classic EC or SW coder). This asymptotic compression rate is equivalent to the crossentropy $\mathbb{E}\left[-\log_2 q_{\zeta}(e_{\theta}(y_R))\right]$. Similarly, the lower bound in (9) corresponds to the overall communication rate achieved by a capacity achieving channel code, operating over large blocklengths, used in conjunction with the (soft) demodulator p_{ϕ} . Therefore, minimizing the loss function in (12) enables the end-to-end optimization of this *operational* relaying scheme.

Consistent with findings in [16], [17], we empirically confirmed that minimizing mean squared error distortion metric at the quantizers may not always maximize the source-to-destination communication rate. The intuition for this is as follows: A distortion-minimizing quantizer aims to preserve the relay's received signal, whereas the relay quantizer should instead retain the source information as the relay's end goal is to facilitate the communication in the source-to-destination link, highlighting the task-aware nature of the compressor design objective at hand. Grounded in information theoretical principles following [15], this key insight underlies the objective function (see (12)) for our neural CF relaying schemes.

Adjusting the trade-off parameter λ in (12) results different points within the achievable region. The learnable parameters are amenable to joint optimization using stochastic gradient descent (SGD) since the loss function is differentiable with respect to them. The gradients can be computed using automatic differentiation methods, as implemented in deep learning frameworks such as JAX [36].

As in the popular class of neural compressors [32], we use SGD to optimize all learnable parameters jointly, which relies on Monte Carlo approximation for the expectations in the loss function. In SGD, the expectations in the loss functions are replaced by averages over batches of samples B, and the order of differentiation and summation is exchanged due to linearity. For a given generic pair of X = x and Y = y, let $\ell_{\theta}(x, y)$ denote the sample loss with parameters θ (represented as one of the

sample loss functions inside the brackets in (12)). In this case, Monte Carlo approximation yields:

$$\frac{\partial}{\partial \theta} \mathbb{E}[\ell_{\theta}(x, y))] \approx \frac{1}{|B|} \sum_{(x, y) \in B} \frac{\partial \ell_{\theta}(x, y)}{\partial \theta}. \tag{13}$$

This requires that we draw some samples from the model e_{θ} throughout training. The Gumbel-max trick, initially proposed in [37], provides a method to draw samples from any discrete distribution. It does so by drawing samples from a distribution of K states (as in (5)) as follows:

$$\underset{k \in \{1, \dots, K\}}{\operatorname{arg \, max}} \{\alpha_k + G_k\},\tag{14}$$

where G_k are i.i.d. samples from a standard Gumbel distribution.

Recognizing that the derivative of the arg max operator in (14) is zero everywhere except at the boundaries of state changes, we opt for a *continuous relaxation* of this operator during training to carry out SGD. Such a relaxation is provided by the Concrete distribution, introduced in [38]. Rather than obtaining discrete (hard) samples, this method produces soft samples, forming a vector of length K where the mass is distributed across multiple states instead of being concentrated in one. The index $k \in \{1, ..., K\}$ of such a soft sample is determined using a *softmax* function:

$$U_{k} = \frac{\exp((\alpha_{k} + G_{k}) / t)}{\sum_{i=1}^{K} \exp((\alpha_{i} + G_{i}) / t)},$$
 (15)

where t is a temperature parameter that controls the amount of relaxation. As $t \to 0^+$, the soft samples converge to their hard counterparts, indicating that the Concrete distribution converges to a discrete one. Throughout training, we also choose the Concrete distribution for the models q_{ζ} to match the distribution of samples from e_{θ} .

During evaluation, we transition from Concrete distributions back to their discrete counterparts. As explained in Sec. III-A, we also use a deterministic encoding function equivalent to the mode of e_{θ} , instead of sampling from it, by setting encoder output as $u = \arg\max_{k \in \{1, ..., K\}} e_{\theta}(y_R)$.

Note that in spite of considering specific modulation schemes in training, we do not assume *a priori* knowledge of the modulation scheme by the relay in our neural CF schemes. The parameters $\{\theta, \phi, \zeta\}$ are learned solely in a data-driven fashion from samples, through the proposed loss function in (12). Similarly, the relay also has no prior information on the channel gains h_R and h_D (see (1)). Further improvement in the performance may be obtained by also learning an optimized probabilistic shaping (p(x)) in optimization (2)-(3)) and a geometric shaping (constellation \mathcal{X}) of the modulation [25].

IV. RESULTS AND DISCUSSION

While our framework can be adapted to different modulation schemes and PRC setups, we adopt the following system configuration to showcase numerical results. As stated in Sec. II, we assume equally likely symbols, i.e., p(x) = 1/|X|. The average power constraint on the transmitted signal is $\mathbb{E}[|X|^2] = P$. For real-valued channels, we consider BPSK, 4-PAM, and 8-PAM modulations, having constellations X = 1

 $\{\pm A\}$, $X = \{\pm A, \pm 3A\}$, and $X = \{\pm A, \pm 3A, \pm 5A, \pm 7A\}$, respectively, where A is chosen to satisfy the power constraint P. For complex-valued channels, we consider 4-QAM and 16-QAM modulations with power constraint P. We recall that the SNR at the destination and at the relay is defined as $\gamma_D = |h_D|^2 P$ and $\gamma_R = |h_R|^2 P$, respectively.

For the parametrization of e_{θ} and p_{ϕ} , we use ANNs of three dense layers, with 100 units each, except the last one, and leaky rectified linear unit as the activation function. In our experiments, we observed that increasing the size of the networks or employing different activation functions did not lead to improved results. The demodulator p_{ϕ} receives a concatenated vector comprising both its inputs, $e_{\theta}(Y_R)$ and Y_D .

We perform our experiments using the JAX framework [36] and employ Adam [39], a widely used variant of SGD. We use a learning rate of 10^{-4} , which we chose by monitoring the convergence of the loss function in the high-rate regime, reducing it by a constant factor of 10 each time the loss visibly plateaued. We found that convergence of the high-rate models takes longer than low-rate models, so we simply carried over our schedule to the lower-rate cases. All neural CF schemes are trained for 500 epochs with randomly initialized network weights. We use a batch size of B = 1024 (as in (13)) and set the model parameter K = 32. The output dimension of p_{ϕ} is set to be $|\mathcal{X}|$, since this probabilistic model represents the posterior over the transmitted constellation.

We evaluate our learned CF relaying schemes in terms of the trade-off between the relay rate R (using the proxy \tilde{R} in (7)), and two metrics: (i) the communication rate $I(X; Y_D, U)$, for which we use the lower bound (hence, a pessimistic estimate) in (9), and (ii) the SER = $P(W \neq \hat{W})$ (see (11)). All empirical estimates of compression rates, communication rates, and bit error rates are obtained by averaging over at least 10^6 source realizations.

The rest of this section is organized as follows. Baseline references for R=0 and $R\to\infty$ are presented in IV-A. The performance of various learned CF relay schemes is analyzed in IV-B, while an interpretation of the corresponding relay's encoder and destination's demodulator is provided in IV-C. Finally, results for robustness against different SNRs are shown in IV-D.

A. Baselines

The regimes where R=0 and $R\to\infty$ are referred to as without relay and perfect relay scenario, respectively. When R=0, the destination has only access to Y_D , having an effective SNR of γ_D . In the perfect relay regime $(R\to\infty)$, however, the destination has full access to both Y_D and Y_R , and it optimally combines them. This effectively results in an increased SNR of $\gamma_D + \gamma_R$ compared to the scenario without a relay. In these two regimes, mutual information and SER can be numerically computed for the considered modulations as a function of (γ_D, γ_R) [40].

When $0 < R < \infty$, we consider C_{CF} from (4) (or its complex channel equivalent) as a benchmark for the achievable communication rate of our learned CF schemes with discrete

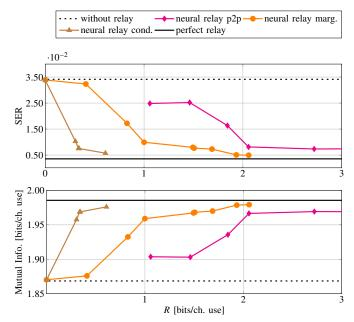


Fig. 3: Symbol error rate (SER) and mutual information as a function of the relay-to-destination rate R, for the 4-PAM modulation with $\gamma_D = \gamma_R = 13$ dB. The colored lines represent the performance of three neural CF relay architectures (Fig. 2), where each marker corresponds to a unique model trained for a particular value of λ in (12). The horizontal black lines provide baseline results without relaying (R=0) and with perfect relaying $(R\to\infty)$.

modulations. Increasing the modulation order, |X|, gives more degrees of freedom for the end-to-end learned communication system to approach the rate of a PRC that assumes Gaussian inputs, as represented by C_{CF} in (4).

B. Performance of the Learned CF Relaying Schemes

For the first set of results, we assume that the SNR is the same for both the destination and the relay, i.e., $\gamma_D = \gamma_R$.

Fig. 3 shows the SER and mutual information for the 4-PAM modulation when $\gamma_D = \gamma_R = 13$ dB. In this case, Y_R and Y_D , are highly correlated. We observe that the three models exhibit different trade-offs. Recall that, in the point-to-point variant depicted in Fig. 2c, e_θ is not able to use Y_D as side information in compression. As seen in Fig. 3, the conditional model yields the best performance as the side information is also exploited within the SW coder. The marginal model surpasses the point-to-point model mainly due to exploiting the side information during compression (see Sect. IV-C for a more detailed discussion), yielding rate reduction.

Similarly, Fig. 4 contains the SER and the mutual information for 16-QAM modulation when $\gamma_D = \gamma_R = 7$ dB. In this case, we also show results where two separate encoders compress the in-phase and quadrature part of Y_R independently – these models are annotated as *split I-Q* variants, as introduced in Sec. III-A. We observe that at lower rates, the architectures depicted in Fig. 2, which correspond to *joint I-Q* compression, perform best across three different schemes (conditional, marginal and point-to-point). In these models, both the in-phase and quadrature components are fed into a single encoder e_θ , enabling joint compression of real

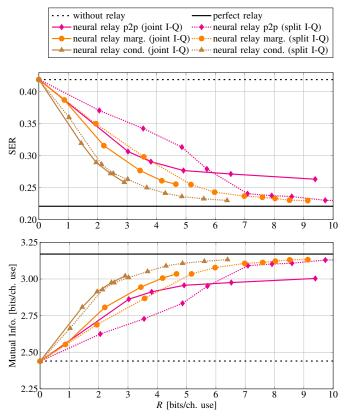


Fig. 4: Symbol error rate (SER) and mutual information as a function of the relay-to-destination rate R, for the 16-QAM modulation with $\gamma_D = \gamma_R = 7$ dB. The colored lines illustrate the performance of three neural CF relay architectures depicted in Fig. 2, accompanied by their respective *split I-Q* variants (as introduced in Sec. III-A). In the figure, each marker corresponds to a unique model trained for a specific value of λ in (12). The horizontal black lines indicate baseline results without relaying (R=0) and with perfect relaying $(R\to\infty)$.

and imaginary parts of the complex-valued input signal. This allows these compressors to learn more flexible quantization boundaries (not depicted), making them more efficient in the low-rate regime. However, at higher rates, we observe that the split I-Q variants outperform their joint counterparts. Since one would expect "grid-like" quantization boundaries for QAM modulations, imposing separate processing on real and imaginary parts in the split I-Q models, effectively leverages this domain knowledge, enabling them to approach capacity at high rates. In contrast, all of the joint I-Q architectures for conditional, marginal and point-to-point variants saturate around a capacity value of 3. These results suggest that as the modulation order and relay rate increase, incorporating domain knowledge into the compressor design could be beneficial. Imposing such well-informed design structures in this case further enhances the efficiency of learned CF relaying schemes, particularly at high rates, where training neural compressors becomes relatively more challenging compared to the low rate regime.

Fig. 5 compares C_{CF} from (4) with the mutual information obtained with the marginal formulation (Fig. 2a) for the BPSK, 4-PAM and 8-PAM modulations. Here, the SNR for all the

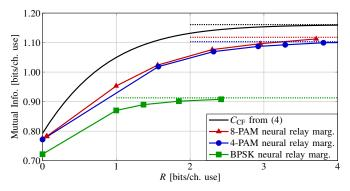


Fig. 5: Mutual information for the marginal model (Fig. 2a) in case of BPSK, 4-PAM and 8-PAM modulations with $\gamma_D = \gamma_R = 3$ dB. The solid line represents C_{CF} in (4) [15], obtained for Gaussian inputs. The dotted lines represent the perfect relay $(R \to \infty)$ bounds for the respective curves, similar to Figs. 3 and 4.

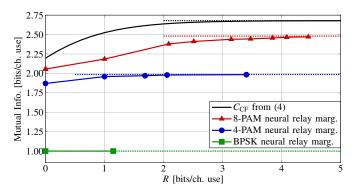


Fig. 6: Mutual information for the marginal model (Fig. 2a) in case of BPSK, 4-PAM and 8-PAM modulations with $\gamma_D = \gamma_R = 13$ dB. The solid line represents $C_{\rm CF}$ in (4) [15], obtained for Gaussian inputs. The dotted lines represent the perfect relay $(R \to \infty)$ bounds for the respective curves, similar to Figs. 3, and 4.

considered schemes is $\gamma_D = \gamma_R = 3$ dB, suggesting a lower correlation between Y_R and Y_D compared to the one illustrated in Fig. 3. As expected, increasing the modulation order narrows the gap to the bound in (4). Notably, the marginal variant meets the performance of the corresponding perfect relay $(R \to \infty)$ baseline at higher rates.

Similarly, Fig. 6 compares C_{CF} from (4) for the same modulation schemes considered in Fig. 5, but now at higher SNR $\gamma_R = \gamma_D = 13$ dB, suggesting a stronger correlation between Y_R and Y_D . We note that at higher SNR, as theory suggests, the rate allowed by higher-order modulation is greater and the performance gap between different modulation schemes is larger. At high rates, for each of the modulation schemes considered, our neural CF schemes once again match the communication rate bound for perfect relay $(R \to \infty)$, mirroring the trend observed in Fig. 5.

Considering next a complex-valued communication scenario, we illustrate the results obtained with 4-QAM and 16-QAM modulations in Fig. 7, where we set $\gamma_R = \gamma_D = 7$ dB. For this case, we use an adapted version of C_{CF} from (4) that considers instead a complex-valued PRC. For the 16-QAM results depicted, we select the best performing variant for the marginal model (either the joint I-Q scheme

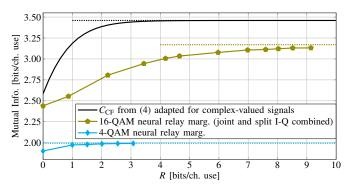


Fig. 7: Mutual information for the marginal model (Fig. 2a) in case of 4-QAM and 16-QAM modulations with $\gamma_D = \gamma_R = 7$ dB. The solid line represents C_{CF} in (4) [15], obtained for Gaussian inputs. The dotted lines represent the perfect relay $(R \to \infty)$ bounds for the respective curves, similar to Figs. 3 and 4. In the case of the 16-QAM modulation shown here, we select the best performing model among two variants of the marginal neural relay quantizers: the joint I-Q scheme depicted in Fig. 2a and the split I-Q architecture introduced in Sec. III-A, both of which are plotted in orange in Fig. 4.

shown in Fig. 2a or the split I-Q version, both of which are introduced in Sec. III-A). Consistent with the trends observed in Figs. 5 and 6, our neural CF scheme again meet the respective perfect relay baselines $(R \to \infty)$. These empirical results further confirm that our learning-based relay compression schemes can be easily adapted to any chosen fixed modulation, scoring higher communication throughput as the order of modulation increases.

C. Interpretability of the Learned CF Relaying Schemes

The maximum a posteriori (MAP) estimator for W in the PRC of Fig. 1 is as follows:

$$\hat{w} = \arg\max_{u} p(w|y_D, u), \tag{16}$$

$$\hat{w} = \arg \max_{w} p(w|y_{D}, u),$$

$$= \arg \max_{w} p(y_{D}|w) \ p(u|w) \ p(w),$$
(16)
(17)

where we have used the independence of y_D and u given w. For equally likely symbols, p(w) is a constant and therefore, can be removed from (17). Note that the term p(u|w) represents the likelihood of w based on the relay's quantized observation u, and it updates the destination's likelihood $p(y_D|w)$ in (17). For reference, without the relay, the optimal decision thresholds on Y_D for the maximum likelihood estimator for a PAM (QAM) modulation under Gaussian noise would be the intersection between adjacent likelihoods, that is the middle point (line) between adjacent symbols [40].

We recall that for our learned CF schemes introduced in Sec. III, $u = e_{\theta}(y_R)$, and the posterior estimated by the neural demodulator is $p_{\phi}(w|y_D, e_{\theta}(y_R))$. In the remainder of this section, we provide results that help to visualize and interpret the quantization boundaries recovered by the neural encoder e_{θ} and learned MAP (10) decision thresholds adopted by the demodulator. First, we show that the marginal CF variant (Fig. 2a) groups the quantized indices at the relay, by assigning the same quantization index to discontiguous intervals in the source space. This empirical evidence suggests

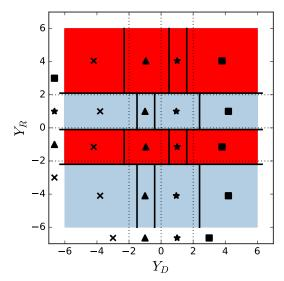
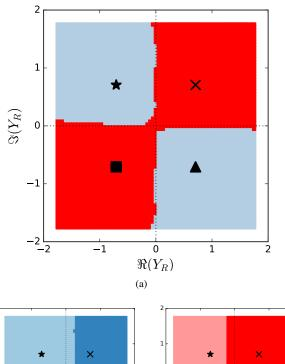


Fig. 8: Visualization (best viewed in color) of the learned CF strategy (marginal scheme in Fig. 2a) and demodulation decisions for the 4-PAM modulation with $\gamma=13$ and relay rate $R\approx 1$. The horizontal lines denote the quantization boundaries on Y_R , and the colors designate the transmitted index $e_\theta(Y_R)$. The vertical lines denote the hard decision boundaries for the demodulator, and the markers represent the decisions. The transmitted symbols (denoted by cross, triangle, star, square) are also reported near the axis for reference.

that the scheme effectively uses the side information Y_D during compression. Next, we show how the relay's likelihood $p(e_{\theta}(y_R)|w)$ operationally shifts the decision thresholds.

Fig. 8 illustrates the marginal CF scheme and the demodulation's hard decision regions (see (10)) for 4-PAM with $\gamma_D = \gamma_D = 13$ dB and relay rate of $R \approx 1$. The vertical axis and horizontal axis show Y_R and Y_D , respectively. The colors represent the transmitted indices $e_{\theta}(Y_R)$ by the relay, and the horizontal lines are the corresponding quantization boundaries. Note that this neural CF architecture exhibits binning (grouping) since non-adjacent intervals are assigned to the same index (same color). It is worth noting that this recovered grouping behavior is similar to the random binning operation in the achievability proof of the WZ theorem [10] and also in the achievability of CF [9]. This emergence of learned one-shot binning behavior also explains the further reduction in relay rate compared to the point-to-point model, as illustrated in the experimental results shown in Figs. 3 and 4. Unlike the marginal scheme, the point-to-point model (Fig. 2c), however, lacks access to the side information signal Y_D , which is available at the decoder, during compression. Therefore, this latter model cannot learn a binning behavior in the relay compressor (not depicted). In contrast, the conditional variant (Fig. 2b) leverages the side information not only during compression but also within the entropy coding stage. This enables the conditional scheme to execute binning over long sequences i.e., in a multi-shot fashion. Note that such a high-order binning scheme, facilitated by the SW coder, is inherently more efficient than the one-shot binning achievable by an encoder at the relay. As the model e_{θ} compresses each source realization one at a time, it can only bin the quantized indices at the relay in a one-shot fashion.



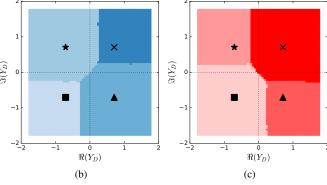


Fig. 9: Visualization (best viewed in color) of the learned CF strategy (marginal scheme in Fig. 2a) and demodulation decisions for the 4-QAM modulation with $\gamma=7$ dB and relay rate $R\approx 1$. Figure (a) shows the quantization boundaries on Y_R (on the complex plane), and the colors designate the transmitted index $e_\theta(Y_R)$. Figures (b) and (c) show the hard decision boundaries for the demodulator as a function of Y_D (on the complex plane), where different colors represent the different decisions. Figure (b) represents the decisions when $e_\theta(Y_R)$ corresponds to the *blue* index from Figure (a); Figure (c) represents the decisions when $e_\theta(Y_R)$ corresponds to the *red* index from Figure (a). The transmitted symbols (denoted by cross, triangle, star, square) are also reported for reference.

The vertical lines in Fig. 8 denote the hard decision boundaries, where the markers denote the decisions \hat{W} . We observe that the decision boundaries are shifted with respect to the midpoints between transmitted symbols (optimal boundaries without relaying). This highlights the interpretability of our neural CF relaying scheme. For example, when cross or star are transmitted, the index blue will be the (most likely) relayed index. In this case, the decision regions for cross and star at the destination are larger than the other symbols.

Fig. 9 shows the learned marginal CF strategy for the complex-valued 4-QAM modulation when $\gamma_D = \gamma_R = 7$ dB and relay rate of $R \approx 1$. The vertical and horizontal axis of each subfigure represent real and imaginary parts of Y_R and Y_D . Fig. 9a reports the output of the relay's encoder,

where the color represents $e_{\theta}(Y_R)$. One can note that the regions surrounding the farthest symbols are paired with the same encoding (color) $e_{\theta}(Y_R)$. Similar to Fig. 8, one can argue that this is yet another instance of binning in the relay compressor. Fig. 9b shows the hard decision boundaries on Y_D when $e_{\theta}(Y_R)$ corresponds to the *blue* index. Meanwhile, Fig. 9c shows the hard decision boundaries on Y_D when $e_{\theta}(Y_R)$ corresponds to the *red* index. Again, the decision boundaries are shifted to favor the symbols that were most likely to be received at the relay.

In practice, Figs. 8 and 9 can be used as look-up tables for direct deployment of the resulting CF relaying strategies, including both the relay's encoder and the destination's demodulator. Although ANN-based architectures (Fig. 2) were used to minimize the loss function in (12), the actual CF scheme and the hard demodulator implementation at test time rely only on the learned quantization boundaries and threshold values shown in Figs. 8 and 9.

D. Robustness to Signal-to-Noise Ratio (SNR) Variations

In Sections IV-A, IV-B, and IV-C, we evaluated the performance at the same SNRs used for training. In this section, we analyze robustness with respect to the training SNR. We consider 4-PAM modulation for the source X, and a range of test SNRs $\gamma_D, \gamma_R \in \{0,1,\ldots,6\}$ dB. We consider models that satisfy the relay rate constraint of $R \leq 1$. Note that for this SNR range, it is known that the 4-PAM capacity is superior to the BPSK one, and almost equivalent to those achieved by higher order PAM modulations [40]. This is also evident in Fig. 5 at $\gamma_D = \gamma_R = 3$ dB. Adapting the modulation order to the SNR is a key component of modern communication systems relying on link adaption [41], and as such, we assume 4-PAM modulation is only used in the above SNR range.

We study the following test scenarios:

- 1) Same SNR at both the relay and the destination, i.e., $\gamma_D = \gamma_R = \gamma \in \{0, 1, \dots, 6\}$ dB;
- 2) Relay SNR fixed at $\gamma_R = 3$ dB, and variable destination SNR $\gamma_D \in \{0, 1, ..., 6\}$ dB;
- 3) Destination SNR fixed at $\gamma_D = 3$ dB, variable relay SNR $\gamma_R \in \{0, 1, ..., 6\}$ dB.

For all of the tests above, we consider baseline models that are trained at a single SNR $\gamma_D = \gamma_R = \gamma$, where $\gamma \in \{0, 1, ..., 6\}$ dB. In the remainder of this subsection, we analyze the performance of the baselines on the abovementioned scenarios, and propose alternative learning strategies based on robust training.

1) Testing at the same SNR at both the relay and the destination: Fig. 10 shows the mutual information when the same SNR is experienced at both the destination and the relay, i.e., $\gamma_D = \gamma_R = \gamma$. The rate constraint is satisfied for all the models $R \approx 1$ (not shown here). We also include a robust model trained on a range of SNRs $\gamma_D = \gamma_R = \gamma \sim \text{Unif.}\{0,1,\ldots,6\}$ dB. Note that the baseline models trained at a single SNR perform well for adjacent SNRs too. The robust model trained on the range $\gamma \in \{0,1,\ldots,6\}$ dB exhibits a good compromise, offering performance similar to the model

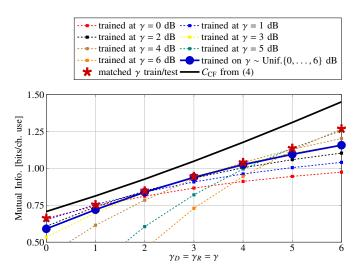


Fig. 10: Robustness analysis when the destination and the relay have the same test signal-to-noise ratio (SNR) $\gamma_D = \gamma_R = \gamma$. The rate constraint is $R \approx 1$ for all points. The lines represent the mutual information obtained with the learned CF strategy (marginal scheme in Fig. 2a), as a function of the testing SNR γ . The dotted lines represent models trained for a single value of γ . The solid blue line represents the model trained for *robustness* over the SNR range of interest, i.e., the training SNR is $\gamma \sim \text{Unif.}\{0,1,\ldots,6\}$ dB. The red stars represent the points where testing and training SNR match.

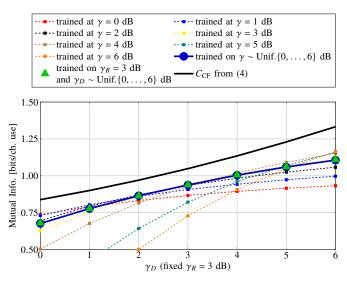



Fig. 11: Robustness analysis when the relay signal-to-noise ratio (SNR) is fixed $\gamma_R=3$ dB, and the destination SNR changes $\gamma_D\in\{0,1,\ldots,6\}$ dB. The lines represent the mutual information obtained with the learned CF strategy (marginal scheme in Fig. 2a), as a function of the destination SNR γ_D . The dotted lines represent models trained for a single value of $\gamma_D=\gamma_R=\gamma$. The solid blue line represents the model trained over equal SNR at both the relay and the destination $\gamma_D=\gamma_R=\gamma\sim \text{Unif.}\{0,1,\ldots,6\}$ dB. The green triangles represent the model trained for a fixed SNR at the relay $\gamma_R=3$ dB, and variable SNR at the destination $\gamma_D\sim \text{Unif.}\{0,1,\ldots,6\}$ dB.

trained for the SNR in the middle of the range, and minimal performance degradation in the lower and higher end of the SNR range. Another observation is that models trained for lower SNRs exhibit less degradation at higher SNRs compared to the opposite case; in fact, the models trained at high SNRs fail at lower SNRs.



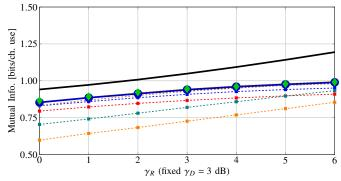


Fig. 12: Robustness analysis when the destination signal-to-noise ratio (SNR) is fixed $\gamma_D=3$ dB, and the relay SNR changes $\gamma_R\in\{0,1,\ldots,6\}$ dB. The lines represent the mutual information obtained with the learned CF strategy (marginal scheme in Fig. 2a), as a function of the relay SNR γ_R . The dotted lines represent models trained for a single value of $\gamma_D=\gamma_R=\gamma$. The solid blue line represents the model trained over equal SNR at both the relay and the destination $\gamma_D=\gamma_R=\gamma\sim \text{Unif.}\{0,1,\ldots,6\}$ dB. The green diamonds represent the model trained for a fixed SNR at the destination $\gamma_D=3$ dB, and variable SNR at the destination $\gamma_R\sim \text{Unif.}\{0,1,\ldots,6\}$ dB.

2) Testing on a range of SNRs at the destination, fixing the SNR at the relay: Fig. 11 shows the mutual information achieved as a function of the SNR at the destination $\gamma_D \in \{0,1,\ldots,6\}$ dB, when the SNR at the relay is fixed as $\gamma_R = 3$ dB. In other words, the statistics of the relay's received signal do not change, while the received signal Y_D at the destination has variable SNR levels. We also include two robust models, one trained for a single $\gamma_R = 3$ dB, and a range of $\gamma_D \sim \text{Unif.}\{0,1,\ldots,6\}$ dB, and another trained for SNRs $\gamma_D = \gamma_R = \gamma \sim \text{Unif.}\{0,1,\ldots,6\}$ dB. We note that the performance of the model trained on a range (with the same SNR on both $\gamma_D = \gamma_R = \gamma$) is equivalent to the performance of the robust model trained for $[\gamma_R = 3 \text{ dB}, \gamma_D \in \{0,1,\ldots,6\}$ dB]

3) Testing on a range of SNRs at the relay, fixing the SNR at the destination: Fig. 12 illustrates the mutual information as a function of the SNR at the relay $\gamma_R \in \{0, 1, ..., 6\}$ dB, when the SNR at the destination is fixed as $\gamma_D = 3$ dB. In this case, the received signal Y_D at the destination has fixed statistics, while the relay's received signal is subjected to different SNR levels. As above, we include two robust models, one trained for a single $\gamma_D = 3$ dB, and a range of $\gamma_R \sim \text{Unif.}\{0,1,\ldots,6\}$ dB, and another one trained for SNRs $\gamma_D = \gamma_R = \gamma \sim \text{Unif.}\{0, 1, ..., 6\}$ dB. Similar to the previous scenario, the performance of the model trained on a range (with the same SNR on both $\gamma_D = \gamma_R = \gamma$) is equivalent to the performance of the robust model trained for $[\gamma_D = 3 \text{ dB}, \gamma_R \in \{0, 1, \dots, 6\} \text{ dB}]$. We also note that, in this scenario, the baseline models trained at an SNR in the vicinity of $\gamma_D = \gamma_R = \gamma = 3$ dB perform well.

In summary, we showed that training on a range of *equal* SNRs for both at the relay and the destination provides a good compromise in performance. This suggests good generalization capabilities for both the compressor and the demodulator, eliminating the need for ad-hoc SNR choices during training. Experimental results suggest that knowing the SNR at the destination is generally more important in order to achieve good performance. In principle, the destination could have a fine-tuned model for each SNR (or SNR range) it experiences. Concurrently, the experiments demonstrate that training robust relay nodes only requires a rough estimate of the SNR range at the relay.

V. CONCLUSION AND FUTURE WORK

In this paper, we have revisited CF relaying in the context of learned distributed compression and incorporated a taskoriented neural WZ compressor into a PRC setup as a practical form of CF relaying mechanism. Our proposed framework represents the first proof-of-concept work for an interpretable learned CF relaying scheme, where both the compressor and the demodulator components are parameterized with lightweight ANNs. Such a design choice also enables us to provide post-hoc explanations of these learned components by explicitly visualizing their behaviors. Our results demonstrate that the learned CF schemes exhibit characteristics of the optimal asymptotic CF, such as binning of the quantized indices at the relay. We also note that the performance of these schemes, across various modulation schemes (both real and complex-valued), meets the communication rate of perfect relay $(R \rightarrow \infty)$ with minimal relay rate R. We have also demonstrated that training over a range of SNRs, both at the destination and the relay, provides good generalization over the range of interest, with minimal performance degradation compared to models trained for a specific SNR.

Extending our framework to a general relay channel, in which the destination does successive decoding of the compressed relay index and the source information, would be possible. Additional design constraints arising from incorporating a learned CF in full-duplex and half-duplex relay channels, as well as more complex and realistic channel models would be interesting future research directions. Another promising area for future exploration is extending the proposed neural CF frameworks to handle multi-hop networks and MIMO relay channels.

REFERENCES

- E. Ozyilkan, F. Carpi, S. Garg, and E. Erkip, "Neural compress-andforward for the relay channel," arxiv preprint 2404.14594, 2024.
- [2] E. C. van der Meulen, "Three-terminal communication channels," Advances in Applied Probability, vol. 3, no. 1, p. 120–154, 1971.
- [3] A. Sendonaris, E. Erkip, and B. Aazhang, "User cooperation diversity—Part I: System description," *IEEE Transactions on Communications*, vol. 51, no. 11, pp. 1927–1938, 2003.
- [4] J. Laneman, D. Tse, and G. Wornell, "Cooperative diversity in wireless networks: Efficient protocols and outage behavior," *IEEE Transactions* on *Information Theory*, vol. 50, no. 12, pp. 3062–3080, 2004.
- [5] G. Kramer, M. Gastpar, and P. Gupta, "Cooperative strategies and capacity theorems for relay networks," *IEEE Transactions on Information Theory*, vol. 51, no. 9, pp. 3037–3063, 2005.

- [6] D. Gesbert, S. Hanly, H. Huang, S. Shamai Shitz, O. Simeone, and W. Yu, "Multi-cell MIMO cooperative networks: A new look at interference," IEEE Journal on Selected Areas in Communications, vol. 28, no. 9, pp. 1380-1408, 2010.
- [7] M. Najla, Z. Becvar, P. Mach, and D. Gesbert, "Integrating UAVs as transparent relays into mobile networks: A deep learning approach," in 2020 IEEE 31st Annual International Symposium on Personal, Indoor and Mobile Radio Communications, 2020, pp. 1-6.
- S.-Y. Lien, D.-J. Deng, C.-C. Lin, H.-L. Tsai, T. Chen, C. Guo, and S.-M. Cheng, "3GPP NR sidelink transmissions toward 5G V2X," IEEE Access, vol. 8, pp. 35368-35382, 2020.
- [9] T. Cover and A. Gamal, "Capacity theorems for the relay channel," *IEEE* Transactions on Information Theory, vol. 25, no. 5, pp. 572-584, 1979.
- [10] A. Wyner and J. Ziv, "The rate-distortion function for source coding with side information at the decoder," IEEE Trans. Inf. Theory, vol. 22, no. 1, pp. 1 – 10, 1976.
- [11] W. Kang and S. Ulukus, "Capacity of a class of diamond channels,"
- IEEE Trans. Inf. Theory, vol. 57, no. 8, pp. 4955–4960, 2011.

 [12] E. Özyılkan, J. Ballé, and E. Erkip, "Learned Wyner–Ziv compressors recover binning," in 2023 IEEE ISIT, 2023, pp. 701-706.
- [13] E. Ozyilkan and E. Erkip, "Distributed compression in the era of machine learning: A review of recent advances," to appear in 58th Annual Conference on Information Sciences and Systems (CISS), 2024.
- Y.-H. Kim, "Coding techniques for primitive relay channels," in Forty-Fifth Annual Allerton Conference, 2007.
- [15] O. Simeone, E. Erkip, and S. Shamai, "On codebook information for interference relay channels with out-of-band relaying," IEEE Trans. Inf. Theory, vol. 57, no. 5, pp. 2880-2888, 2011.
- [16] M. Uppal, Z. Liu, V. Stankovic, and Z. Xiong, "Compress-forward coding with BPSK modulation for the half-duplex Gaussian relay channel," IEEE Trans. Signal Process., vol. 57, no. 11, pp. 4467-4481,
- [17] A. Chakrabarti, A. Sabharwal, and B. Aazhang, "Practical quantizer design for half-duplex estimate-and-forward relaying," Transactions on Communications, vol. 59, no. 1, pp. 74-83, 2011.
- [18] Z. Liu, S. Cheng, A. Liveris, and Z. Xiong, "Slepian-Wolf coded nested quantization (SWC-NQ) for Wyner-Ziv coding: performance analysis and code design," in Proceedings of the 2024 Data Compression Conference (DCC 2004), 2004, pp. 322-331.
- [19] S. Pradhan and K. Ramchandran, "Distributed source coding using syndromes (DISCUS): Design and construction," IEEE Transactions on Information Theory, vol. 49, no. 3, pp. 626-643, 2003.
- C. Bian, Y. Shao, H. Wu, and D. Gunduz, "Deep joint source-channel coding over cooperative relay networks," in 2024 IEEE ICMLCN, 2024.
- [21] C. Bian, Y. Shao, H. Wu, E. Ozfatura, and D. Gunduz, "Processand-forward: Deep joint source-channel coding over cooperative relay networks," arxiv preprint 2403.10613, 2024.
- E. Arda, E. Kutay, and A. Yener, "Semantic forwarding for next generation relay networks," to appear in 58th Annual Conference on Information Sciences and Systems (CISS), 2024.
- [23] E. Ozyilkan, J. Ballé, and E. Erkip, "Neural distributed compressor does binning," in ICML 2023 Workshop Neural Compression: From Information Theory to Applications, 2023. [Online]. Available: https://openreview.net/forum?id=3Dq4FZJSga

- [24] E. Ozyilkan, J. Ballé, and E. Erkip, "Neural distributed compressor discovers binning," IEEE Journal on Selected Areas in Information Theory, pp. 1-1, 2024.
- M. Stark, F. Ait Aoudia, and J. Hoydis, "Joint learning of geometric and probabilistic constellation shaping," in 2019 IEEE Globecom Workshops.
- [26] K. Hornik, M. Stinchcombe, and H. White, "Multilayer feedforward networks are universal approximators," Neural Networks, vol. 2, no. 5, p. 359-366, jul 1989.
- [27] M. Leshno, V. Y. Lin, A. Pinkus, and S. Schocken, "Multilayer feedforward networks with a nonpolynomial activation function can approximate any function," Neural Networks, vol. 6, no. 6, pp. 861–867, Jan. 1993. [Online]. Available: https://doi.org/10.1016/s0893-6080(05) 80131-5
- [28] J. Rissanen and G. Langdon, "Universal modeling and coding," IEEE Transactions on Information Theory, vol. 27, no. 1, pp. 12-23, 1981.
- J. Li, Z. Tu, and R. Blum, "Slepian-Wolf coding for nonuniform sources using turbo codes," in Proceedings of the 2004 Data Compression Conference (DCC 2004), 2004, pp. 312-321.
- [30] J. Ballé, V. Laparra, and E. P. Simoncelli, "End-to-end optimized image compression," in International Conference on Learning Representations, 2017.
- [31] J. Ballé, D. Minnen, S. Singh, S. J. Hwang, and N. Johnston, "Variational image compression with a scale hyperprior," in International Conference on Learning Representations, 2018.
- [32] J. Ballé, P. A. Chou, D. Minnen, S. Singh, N. Johnston, E. Agustsson, S. J. Hwang, and G. Toderici, "Nonlinear transform coding," IEEE Journal of Selected Topics in Signal Processing, vol. 15, no. 2, pp. 339-353, 2021.
- [33] N. Rahaman, A. Baratin, D. Arpit, F. Draxler, M. Lin, F. Hamprecht, Y. Bengio, and A. Courville, "On the spectral bias of neural networks," in Proceedings of the 36th International Conference on Machine Learning, vol. 97, 2019, pp. 5301-5310.
- T. M. Cover and J. A. Thomas, *Elements of Information Theory*. USA: Wiley-Interscience, 2006.
- [35] C. M. Bishop, Pattern Recognition and Machine Learning (Information Science and Statistics). Berlin, Heidelberg: Springer-Verlag, 2006.
- [36] J. Bradbury, R. Frostig, P. Hawkins, M. J. Johnson, C. Leary, D. Maclaurin, G. Necula, A. Paszke, J. VanderPlas, S. Wanderman-Milne, and Q. Zhang, "JAX Python+NumPy programs," 2018. "JAX: Composable transformations of
- [37] E. J. Gumbel, "Statistical theory of extreme values and some practical applications: A series of lectures," 1954.
- [38] C. J. Maddison, A. Mnih, and Y. W. Teh, "The concrete distribution: A continuous relaxation of discrete random variables," in International Conference on Learning Representations, 2017.
- D. P. Kingma and J. Ba, "Adam: A method for stochastic optimization," in International Conference on Learning Representations, 2015.
- [40] J. G. Proakis and M. Salehi, Digital Communications. McGraw-Hill,
- [41] A. Goldsmith and S.-G. Chua, "Variable-rate variable-power MQAM for fading channels," IEEE Transactions on Communications, vol. 45, no. 10, pp. 1218-1230, 1997.